

A

# MEDICO-TOPOGRAPHICAL ACCOUNT

OF THE

# ERINPURA REGIMENT.

BY

CAPTAIN B. B. PAYMASTE R, I.M.S.

CAPTAIN E. C. MADDOCK, I.M.S.



CALCUTTA:

OFFICE OF THE SUPERINTENDENT OF GOVERNMENT PRINTING, INDIA



915434 pay-m

915.497 P28## ZM

GOVERNMENT CENTRAL PRINTING OFFICE 8, HASTINGS STREET

Uni Aca.




# TABLE OF CONTENTS.

CHAPTER.  I.—TOPOGRAPHY AND HISTORICAL SKETCH	PAGE.	CHAPTER. III.—MEDICAL HISTORY—	R.
OF THE ERINFURA REGIMENT  11.—HYGIENE—  (1) Population of Erinpura Canton-	1	(1) Statistics	18 24 31
ment (2) Caste Returns of the Erinpura Regiment, from 1858 to 1906 (3) Buildings (4) Water-supply (5) Drainage	3 5 5 6 7	(a) History (b) Religion	34 34 35
(6) Sanitation . (7) Lighting and Heating (8) Food (9) Disposal of the dead . (10) Meteorology	7 8 8 11	(d) Characteristics	36 37

1)1

推動



#### A

## MEDICO-TOPOGRAPHICAL ACCOUNT

OF

# THE ERINPURA REGIMENT.

# I.—TOPOGRAPHY AND HISTORICAL SKETCH OF THE ERINPURA REGIMENT.

RINPURA, the headquarters of the late Erinpura Irregular Force, now known as the 43rd Erinpura Regiment, a local corps, is a cantonment situated in the Native State of Sirohi, one of the three states of Western Rajputana. It lies in Lat. N. 25° 10' Long. E. 73° 5', and stands 876 feet above the sea-level. It is at a distance of 7 miles from the Railway Station on the Rajputana-Malwa Railway, and there is a well-built road from the station to the camp. It stands on a sandy tract surrounded by high and low hills and rocks. A river, called the Jowaie, runs parallel to the north-eastern boundary of the cantonment. This river retains a certain quantity of water during the monsoon in proportion to the rainfall and remains entirely dry during the greater part of the year. Mount Abu, which is slightly visible from here, is about 50 miles away, and the capital town of Sirohi is 22 miles off and accessible by a good road.

The situation of the cantonment is a very good one in all respects except in its close proximity to the village of Sheoganj, which is under the Native State of Sirohi and over which the Officer Commanding at Erinpura has no control. The cantonment and its surroundings have plenty of large nim trees planted, the green of which gives the place a very pleasant appearance.

The British cantonment of Erinpura was established in 1837 and is now the headquarters of the Erinpura Regiment, a local corps, raised in 1857 to replace the Jodhpur Legion which had mutinied in that year.

The origin of the latter corps may be briefly given as follows:

By the 8th Article of the Treaty of 1818 the Marwar State was bound to furnish to the British a contingent of 1,500 horse for service when required. Under this provision a demand was made in 1832 for a force to co-operate against free-booters who had occupied Nagar Parkar. The contingent failed in its duty and proved perfectly useless. The obligation to furnish it was, therefore, commuted





in 1835 to an annual payment of R1,15,000 towards the maintenance of a force which was raised in the following year by Captain Downing at Ajmer and styled the Jodhpur Legion. It was located on the site of the present cantonment to which the name of Erinpura (Erin=Ireland) was then given. The force originally consisted of three troops of Irregular Cavalry, principally Muhammadans, and four companies of infantry enlisted in Oudh or its vicinity. Subsequently the strength of the Infantry was increased to eight companies to which were attached two 9-pounder guns with camel draught. In April 1841 three Bhil companies of Infantry were added. The Legion did good service in Merwara in 1839 and occupied Jodhpur in that year.

On the breaking out of the Mutiny in 1857 the corps remained staunch for a time, but on the 22nd August of the same year the Cavalry and Infantry, with the exception of the Bhil companies, joined in the general mutiny. Captain Hall, the Commandant, was on Mount Abu at that time; Captain Black was with a detachment at Nasirabad; and the only Europeans at Erinpura were Lieutenant Conolly, the Adjutant, and the Sergeants with their families. A portion of the corps, consisting of a company of Infantry who were then at Anadra, near the base of Abu, on their way to Rowa to keep in check the Thakur of that place (who was in rebellion against the Sirohi State), joined the two companies on Abu and commenced the mutiny by an attack on the station on 21st August. At that time there were only some thirty or thirty-five convalescent and sick men of Her Majesty's Regiment together with a few British Officers and ladies and children. The mutineers do not seem to have carried on their attack with any vigour. They commenced by firing a volley into the European barrack, but on the British soldiers returning the fire, they made off, and under cover of the dense fog prevailing at the time advanced close to Captain Hall's house, and fired a volley into the place, but fortunately without inflicting any injury on the inmates; and Captain Hall, being shortly afterwards joined by some men of the 83rd, soon succeeded in driving the mutineers off the hill. The latter went straight to Erinpura, arriving there on the 23rd August. The rest of the corps, with the exception of the Bhil companies, had meanwhile mutinied. They set fire to the station, took what treasure there was, and then started in the direction of Pali, having first allowed the European Sergeants and their families to depart. They carried off Lieutenant Conolly for some way, but subsequently released him. He appears to have owed his life in a great measure to the exertions of Risaldar Abbas Ali, who behaved with great fidelity. The mutineers afterwards joined the rebel Thakur of Awah in Marwar.

The Bhil companies which did not join the mutineers formed the nucleus of the new corps, known first as the Corps of Bhils in Sirohi and on 12th June 1860 gazetted as the Erinpura Irregular Force, which consisted of two troops of Cavalry, mainly Sikhs and Muhammadans, numbering 164 Sabres and eight companies of Infantry, numbering 712 all ranks, 90 per cent. of whom were Bhils and Minas and the remainder other castes. The strength of the corps continued the same until June 1895, when by order of the Government of India the authorised strength of the squadron was reduced from 164 of all ranks to 100 of all ranks. This reduction was carried out by not filling up vacancies caused by death, discharge, or transfer to the pension establishment.

From the 15th February 1897 the Erinpura Irregular Force was placed under the orders of the Commander-in-Chief in India, and allotted to the Bombay Command, now Western Command.

The only operations in which the force has been employed have been for the suppression of local dacoity and the coercion of recalcitrant Thakurs in Sirohi, Marwar and Bikaner Territory. The Force has never been on Field Service.

Up to July 1881 the Commandant of the Force was also Political Superintendent of the Sirohi State, but on the representation of the Inspecting General Officer in 1880-81 the command of the force was made a separate appointment and given to Colonel G. L. K. Hewett in July 1881.

The force received its new title in October 1903, viz. 43rd Erinpura Regiment. It supplies detachments at Mount Abu, Bikaner and Pachbhadra.

The cantonment of Erinpura has not been declared a cantonment under the Act of 1889.

#### II.-HYGIENE.

Population.

This comprises the Military force, the Cantonment bazar and the public and private followers.

According to the Census of March 1901, the total population, Military and Civil, was 3,207 persons. Of these 1,832 were males and 1,375 females.

The chief languages spoken are Marwari, Hindi and Urdu.

The Infantry consists of Rajputs, Minas, Mers and a few other Hindus, and Rajputana Musalmans and a few Punjabi Musalmans. The cavalry consists chiefly of Sikhs and Punjabi Musalmans.

In October 1900 there were 907 males and 692 females in the bazar and compounds of bungalows and 355 houses in the bazar.

1. Population of the Erinpura Basar by Castes, and Occupations, September 1906.

and the second second		and the same of th		1			STATE CANDO			and the later in	The second
(	Caste.				Occupation.	in the		Men	Wome	D.	Children.
Banias .	11315			*	Merchants			79	8	7	103
Brahmins .					Priests			13	I	4	13
Rajput .					Cultivators			11	1	3	9
Muhammadans					Various occupations .			32 \\\	2	8	36
Minas .					Labourers			71	10	00	89
Kumbhar .					Pot makers			37	120.114	14	57
Darji		4			Tailors			11	1	4	20
Khati	13.77				Carpenters			9		7	5
Kalol .			0	18	Liquor sellers			4		1	
<i>-</i>	Carr	ied o	ver						VII.	11	



GL

1. Population of the Erinpura Bazar by Castes and Occupations, September 1906-contd'

AVER A	1 mg	Caste.	SIGN SIGN			Occupation.	til ti		Men•	Women.	Children.
A constitution of the cons	Br	ought	forw	ard		The Bill Design.	45,0	340			100000000000000000000000000000000000000
Dhobi			6.8			Washer man			4	5 -	6
Surgaras	1200					Labourers	1	*	12	11	11
Tamboli		uth a				Betal and Pan sellers ,			3	6	2
Hajam		4.		5.11		Barbers			3	3	6
Sonar .						Goldsmith	V:		- 4	5	4
Bhils .			. 1			Labourers			22	29	33
Rebarri			1.			Camel Drivers			5	5	2
Mers						Labourers			3	2	0
Jati •						Jain Priest			2	2	3
Kasai .	40	100				Butchers			27	24	47
Ghochy						Milkmen			23	19	29
Mochi						Shoe makers	4-1		31	36	40
Ghachi						Oil extractors			43	47	65
Dholi .	-				U	Beggars			3	3	2
	•					Sweepers . •			31	27	39
Mehtar	•					Priests	100		2	3	2
Bhat .	•					Thousand the second sec					
									479	535	623

Grand Total living in Bazar 1,637.

Numbers of Women and Children living in the Regimental lines during 1898 and 1906.

Records for other years destroyed.

						INFAN	TRY.	CAVA	Tomas	
	YEAR,			Women.	Children.	Women.	Children.	TOTAL,		
1898					-	180	260	50	74	564
1906						187	/ 247	28	33	475



late Jodhpore Legion on 26th April 1858 and 43rd Erinpura Regiment on 1st September 1906.

Caste.	1858.	1873.	1886.	1895,	1906.
Rajputs	88	76	99	119	155
Sikhs	111	IOI	133	86	49
Minas · · · · ·	244	286	207	201	177
Bhils	94	49	30	20	16
Mers and Mhairats	52	64	69	140	159
Surgars	105	168	47	40	17
Ahirs and Goojurs	34	1 7	53	55	15
Other Hindus	49	74	107	55	24
Total Hindus .	666	825	745	716	612
Punjabi Muhammadans	***	4	14	8	10 41
Other "		46	96	114	155
TOTAL MUHAMMADANS	13	50	110	122	196
GRAND TOTAL .	679	875	855	11 838	808

#### 3. Buildings, &c.

There are only four good bungalows for the use of officers of the regiment and a fifth, a small one, is used as the Mess house. They are situated in a row adjoining the southern bank of the river and have extensive compounds with beautiful gardens. In front of the row of bungalows and separated only by the main road leading to Sheoganj are the regimental lines and the bazar. There is also a small dåk bungalow, situated apart from the other bungalows and opposite the hospital. Another small bungalow belonging to the Public Works Department for use of its officers when on inspection duty, also stands opposite the hospital.

The regimental hospital is a very good and well ventilated building with a high plinth and is located in a line with the officers' bungalows at the north-west corner of the canton-ment and separated from the adjoining officers' bungalow by a wide open space. It is supposed to be one of the best existing hospitals for native regiments in India. The walls are of pucca built brick and chunam work and a new roof with Mangalore tiles has been recently raised over it. It is made up of an extensive ward 155 feet long, 22 feet wide and 21½ feet high, and partially divided into two by a large central open arch, and has a large wide verandah along each side and four good-sized other rooms at each corner. It admits light and air most freely.





The Lines, both Cavalry and Infantry, were built by the Jodhpur Legion who, in 1857, when they mutinied, burnt down all the buildings in the cantonment. The walls being of mud were not destroyed and the huts were restored by the Erinpura Irregular Force at their own expense and are now their private property.

The Infantry lines are made up of small separate huts of country bricks and mud and tiled roofs and are arranged in 16 parallel rows with about ten yards of space between every two of them. Each man, married or single, has a separate hut 9 feet × 12½ feet × 10 feet high for his use.

The Cavalry lines are very poorly constructed and have defective sanitary arrangements. They are made up of long huts or *pindals* with intervening partitions dividing them off into separate rooms, for married as well as single men. The stables lie between the rows of huts.

The Bazar is situated between the Infantry lines on one side and the hospital and the dåk bungalow on the other. It consists of small houses made of bricks and mud with tiled roofs, some of which are pucca built. Here are the shops of the banias, the butchers and of the suppliers of other necessaries of life.

Behind the Cavalry lines to the south-east corner of the cantonment stands a Christian church, and on the south of the parade garden there is a good large vegetable and fruit garden kept up by the men of the regiment with a large open pucca built swimming bath for the use of the men of the regiment. The latter was built in the year 1886.

#### 4. Water-supply.

The whole of the water-supply of Erinpura for drinking, washing and irrigation purposes is derived from wells in the cantonment which are 47 in number and are on an average about 40 feet deep. They supply wholesome water in sufficient quantity all the year round, even in periods of drought.

In October 1897 some suspicion arose as to the quality of the water of the well drunk by the men of the "C" company in the lines which was also used for making Aërated waters for the mess. A sample of the water was accordingly sent to the Station Hospital at Mhow for chemical analysis. From the results obtained there the water was reported to be of good portable quality and since then that well has been reputed to contain very good water.

The men use unfiltered water, but that meant for officers' use and for making Aërated waters is either boiled or filtered through Berkefeld filters.

The wells in the lines and hospital compound are all covered up at the top, leaving openings with lids for taking out water. Most of the other wells in the compounds of bungalows are not covered up because Persian wheels are in use over them for drawing water for irrigation and other purposes.

When the supply of water in any well runs short it is cleared of the deposits of sand, etc., and then it is sunk deeper, thus again increasing the quantity of water in it.

The river Jowaie, at a convenient distance from the cantonment however, remains dry for the greater part of the year and therefore cannot be turned to any account in respect of water-supply.





#### 5. Drainage.

Erinpura has a good natural drainage. The soil being very porous any small collection of water does not remain long on the surface. Natural water courses and artificially made nullahs help to remove surface waste-water and rain water towards the river. But there is a large natural tank situated behind the dâk bungalow and towards the south-west corner of the bazar into which, during the monsoons, nearly all the surface drainage of the bazar runs and remains there for about six months in the year, commencing to fill up from the beginning of the rains and completely drying up by the end of December. This tank is very badly drained and though strong recommendations have been repeatedly made either for filling it in or for efficiently draining it, the cost of doing either of these has been found to be prohibitive.

The bazar has been provided with pucca open drains since 1892.

#### 6. Sanitation.

Ever since the cantonment came into existence the native inhabitants have resorted to the river-bed and the open country for the purposes of nature. This arrangement though very primitive has proved so satisfactory that the cantonment has the reputation of being one of the healthiest anywhere. The families of the men of the regiment have been provided with private latrine accommodation inside their own quarters and a sufficient number of public urinals have been also constructed at various convenient places in the lines and the bazar. A sufficient staff of sweepers and conservancy carts are maintained for the efficient cleaning of these and the removal of all refuse mixed with dry earth to the bed of the river at a convenient distance below the station where it is buried in trenches. This latter system works quite satisfactorily and no offensive smells have ever been noticed to issue out of these places.

There are no public latrines in the cantonment, but a sufficient number of moveable iron latrines of the latest military pattern were supplied to the regiment by Government in 1901. Funds, however, were not provided for the establishment to work them, and so they have been lying idle ever since.

The regimental hospital has a good pucca latrine with six seats and a filth cart is maintained by Government in connection with it.

As regards the sanitary condition of the sorroundings, there is a village of about 4,000 inhabitants called Sheoganj under the native state of Sirohi, which lies about 100 yards to the south-east of the cantonment boundary in one place and in another is actually contiguous to it. The sanitary state of this village was exceedingly poor in the past, the lines and alleys of the village as the nullahs leading to the river on which it is situated being used as public latrines and hence it was a standing menace to the health of the adjoining cantonment and nullified any sanitary reforms within the latter. Over this village the Officer Commanding at Erinpura has no jurisdiction and so its insanitary condition was fully represented every year for a long time past to the proper authorities, but nothing tangible was done in the way of sanitary improvements until three years ago when the sanitary supervision was first entrusted to the Hospital Assistant in charge of the village dispensary and the number of sweepers increased. Since then the village is now in a much better sanitary condition.



GL

#### 7. Lighting and Heating.

There are a sufficient number of lamp-posts with kerosine oil lamps for lighting the bazar roads, but there is no such arrangement in the regimental lines. Kerosine oil is the material mostly used by the population for lighting purposes. There are no fireplaces for heating the rooms in regimental lines or bazar or hospital wards during the cold season, but there is no pressing necessity for them. There is, however, one good fire place in each officers' bungalow and in the mess.

#### 8. Food.

There are shops in the bazar for selling the ordinary foodstuffs, goat's meat, milk, sweet meats, etc. The bazar is under the supervision of a bazar Chowdri and a Jemadar, both maintained from the Cantonment Funds. The meat is brought to the hospital every morning for the medical officer's inspection and the latter frequently visit the bania's shops, etc., to inspect the other foodstuffs. The sale of beef is prohibited in the cantonment. The native inhabitants eat wheaten bread or barley, bajri, makai or jowar bread, and dal (moong, urad, toor, masoor etc.), goat's meat, ghee, etc., and only the Muhammadans eat rice. The men of the regiment are supplied with green vegetables and some varieties of fruit from the regimental garden throughout the year.

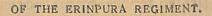
Milk is sold at the rate of from 13 to 16 seers per rupee and goat's meat from 8 to 10 seers per rupee.

The local products are—Wheat (of extra good quality). barley, gram, sarsi, til, makki, bajra, jowar, moong, muthe, urad, and kulath.

Among the foodstuffs imported are—Rice, dal (toor, masoor and urad) from Cawnpore, Lucknow and Gujarat; salt from Sambhar and Pachbhadra; tobacco from Nadiad and Gujarat. Among the exports are wheat (Kharchia), tamarind and barley chiefly.

Foodstuffs, etc., sold in the Regimental Bazar, Erinpura, with rates per rupee.

		Article	es.				Seers, ch		REMARKS.
		No.					Sr.	Ch.	
Wheat, 1st sort							11	0	
" 2nd " .		lt.			0.		12	0	
Atta, 1st sort .						-	10'	0	
,, 2nd ,, •						-	11	0	
Plour							6	0	
Gram, whole .					4		13	8	
" ground .		70					11	0	
Ghee, 1st sort .							1	3	
,, 2nd ,, .							1	5	
Rice, 1st sort	No. 5						6	0	A second and








# Food-stuffs, etc., sold in the Regimental Bazar, Erinpura, with rates per rupee—contd.

Art	ticles.						Seers, chitaks per rupee.	REMARKS,
Rice, 2nd sort			11 4			-	Sr. Ch. 8 0	
Mangori			4 4				5 0	
Dal, urad, 1st sort .							8 6	The same
" " 2nd " .							8 10	
Dal, arhar	-						70	
" moong							8 0	
" masoor			9. 4		. 1		8 0	
Bajree							11 8	
Jowar							12 10	
Barley			2				12 8	Links of the
Makki					0		12 0	
Moth							16 0	to the River of the same
Salt (Pachbhadra)							19 0	
Goor							6 8	
Sugar, refined .							3 4	1-112-11-11-11-11-11-11-11-11-11-11-11-1
" unrefined .							5 0	
Sweet oil							3 0	I stand to the
Mustard oil					•		2 8	
Condiments (powdered)		•					2 8	
Sweet meats (jelebi, pedha	· leal	1		•				
Milk	i, Kali	akano	1) .			•	3 0	
				•		•	14 0	
Mutton (legs)	•					n.	8 0	
22		٠		9	٠	2	9 0	
Amchoor.	•	*	10.00				5 0	
Chewing tobacco (leaf)				٥			3 0	
Tobacco mixed with goor		•					2 8	
Firewood							4 maunds per rupee:	A CONTRACTOR OF THE PARTY OF TH
Charcoal . , .	0						100 100	The state of
Kerosine oll	0	1		1.	1		1 tin 2 rupees	
	The state of	1					and 12 annas.	





			Veget	ables a	ad fru	its.			Price per seer.	Remarks.
-			18							
									As. P.	
Potatoes									1 6	
Brinjals									1 0	THE PROPERTY OF THE PARTY OF TH
Onions						914			0 9	
Turai						1			1 0	
Karela			,			OL C			1 0	
Gawar ki						4.6			1 0	
Chawlai l				•		0.73			1 6	
Tindi			.1		,	0 0			0 6	
Methi						16 165			10	
Spinach (	palak	)							1 0	
Carrot									0 6	
Muli				,					0 6	
Lochi						4.0			0 6	
Caulifiowe	ers					0.11			1 6	
Bhindi									1 6	
Lemons									4 0	
Mangoes				1		0.8			2 0	
Sitafal						1			4 0	
Guavas				1					2 0	
Melons					The state of	10.			0 6	
Oranges						9.0		each	1 0	
Cucumber				,					0 6	
Tomatoe				11		1			1 0	
Tarbuja									10	
Jambol									1 0	
Pan (betel								5 or 6	0 3	
Betel-nut									8 0	The state of the s
Catechu				71	1				13 0	A STATE OF THE STA
Opium						The state of			Tola 31 to 4.	
										A la . La lance
	11				-	-	-		His Marie Co.	





#### Daily Scale of Food for a Sepoy.

Atta		. 11	2 8		1				10 Will		11	ch
Dal of all kinds .							•				4	ozs.
Ghee		•					•					OZS.
Salt										4	34	to I oz.
Amchoor								•	•		1	OZ.
Condiments .				•		•	•					OZ,
Firewood for abo	ove										3	lbs.

In any case where a Sepoy appears ill nourished his Company officer directs his Native officer to supervise his food.

# 9. Disposal of the Dead.

The Muhammadans have a burial ground about 500 yards to the south-east of the cantonment, which has been in the common use of the Muhammadan community of Erinpura as well as of Sheogunj ever since this cantonment was established.

The Hindus cremate their dead in the open at a convenient place on the river-bed.

There is a good Christian cemetery on the south of the parade ground and adjoining the regimental garden. It is about sixty years old and has at present 29 graves in it, and is very tastefully kept up.

#### 10. Meteorology.

There is no regular meteorological observatory in Erinpura. A rain-gauge and an ordinary bath thermometer have been the only two instruments for the purpose. The former has been located in the hospital compound, and a daily record of the rainfall has been kept up since the year 1867. There being no maximum and minimum dry thermometer the ordinary bath thermometer was up to April 1905 utilised for the purpose and readings of the temperature in the shade in the hospital verandah at 8 A. M. and 4 P. M. were daily recorded. These by no means could be called the proper minimum and maximum temperatures of the place. Only since April 1905 the regular maximum and minimum temperatures have been taken and recorded by means of such a thermometer provided from Cantonment funds. This thermometer is hung in the north verandah of the hospital and it has been found by careful experiment to register three degrees lower than the true maximum outside and three degrees higher than the minimum.

The climate of Erinpura is very dry, except a little before and during the rains. The station has been known to be a very healthy one on this account. Excepting for a moderate amount of malarial fevers after the rains, there is very little other sickness. In the cold season, from November till March the weather is very delightful and bracing. During the summer months, even when it is intensely hot during the day time, it is fairly cool at night, when most of the people sleep in the open, outside their houses. There is a great difference throughout the year between the day and night temperatures. Dust storms and dust clouds are common all the year round; these and the hot winds blowing during the summer are very trying. Slight unseasonal local showers of rain are fairly common. The hot season commences from the beginning of April and lasts till the end of July, May being the hottest, when the maximum temperature varies between 104° and 110° F. and sometimes reaches even 115°. In June the maximum varies between 100° and 104° F.





The rainy season sets in from about the beginning of July and ends in September. The average annual rainfall for the last twenty years was 18·17 inches. Heavy rainfalls were recorded in 1892 (35·56 inches), 1893 (32·43 inches); and the lightest was in 1899 (7·20 inches). On the 11th September 1905, 5·56 inches of rain fell in one day. Sudden cyclonic disturbances are very liable to occur during the summer and the rainy seasons.



Table showing the Daily Minimum and Maximum Temperatures in shade from 1st May 1905 to 30th June 1906.





# Table showing the daily minimum and maximum Temperatures

		IAY 17		NE 5.		LY 05.		August 1905.		SEPTEMBER 1905.		Остовея 1905.		MBER
Dates	Min.	Max.	Min.	Max.	Min.	Max.	Min.	Мак.	Min.	Max,	Min.	Max.	Min.	Max.
1	84	100	83	10	80	98	78	90	78	98	78	98	71	93
2	82	101	84	101	82	98	79	91	76	98	76	98	71	94
3	86	102	85	103	82	98	78	90	74	94	74	94	71	94
4	86	104	84	103	82	98	79	90	74	94	74	94	68	94
5	88	105	84	102	82	94	80	92	74	94	74	94	68	94
6.	88	108	83	102	82	97	79	92	74	96	74	96	72	94
7	89	107	82	102	82	97	78	92	74	94	74	94	74	94
8	90	107	82	98	82	98	78	91	82	95	74	94	72	94
9	89	106	84	100	78	89	80	92	82	96	74	96	71	94
10	91	108	84	100	78	87	78	91	82	97	74	96	69	94
11	93	109	84	100	78	89	79	88	76	80	76	98	72	94
12	92	110	84	102	78	89	78	88	76	88	77	96	72	93
13	94	110	84	102	80	90	80	92	76	88	77	96	69	94
14	92	109	82	100	81	92	80	92	77	87	76	97	69	92
15	92	108	82	98	80	93	78	91	76	88	76	97	66	94
16	90	108	82	98	81	94	-80	94	76	88	80	95	66	94
17	86	106	82	98	80	93	80	94	78	90	73	90	64	92
18	86	106	82	98	82	94	82	96	78	90	72	97	64	92
19	84	104	80	99	82	94	81	98	76	89	72	97	64	89
20	77	104	80	100	83	95	80	90	76	90	73	97	65	90
21	79	104	83	101	83	95	80	91	76	90	72	96	66.	89
22	79	104	82	102	85	95	78	92	78	90	72	96	62	90
23	89	107	82	100	80	95	80	92	78	91	70	98	60	88
24	89	108	81	100	80	93	78	92	78	93	72	98	60	84
377	84	108	81	100	76	92	80 /	92	78	94	74	98	60	86
25	86	105	84	99	76	86	78	92	80	96	76	98	61	87
	86	104	84	100	76	84	78	92	80	. 94	78	98	61	89
27	86	104	87	102	78	85	78	93	80	97	72	96	61	87
28	82	104	84	104	78	90	78	93	80	98	73	96	60	87
29			80	99	78	90	78	92	80	98	71	195	60	87
30	83	103		***	78	90	78	92	***	141	70	93	***	8.
31	82	102	101						1		1	93		





in shade from 1st May 1905 to 30th June 1906.

DEC	EMBER 905.	JAN 19	UARY 006.		RUARY of.	1906.		AP 19	RIL o6.		MAY 906.	Jus	
Min.	Max.	Min.	Max.	Min,	Max.	Min.	Max.	Min.	Max.	Min.	Max.	Min.	Max.
62	88	46	72	53	79	50	74	71	88	81	102	81	100
бо	90	44	74	55	78	52	78	.67	87	84	103	81	
60	88	48	75	52	78	52	82	70	89	84	103	82	99
591	88	46	76	52	74	60	88	72	96	82	104	83	IOI
56	86	45	76	54	76	58	86	76	98	84	105	84	100
54	86	48	75	53	73	бо	84	80	100	85	107	82	99
55	86	50	80	55	74	59	84	80	102	86	108	82	100
56	85	52	78	56	74	60	82	81	100	87	108	83	104
56	84	52	76	57	72	60	87	74	98	89	108	87	107
52	82	53	74	55	72	65	85	75	94	88	107	84	107
54	84	46	80	50	72	68	89	70	92	89	108	79	100
56	82	50	70	56	70	63	84	67	91	89	109	80	98
55	84	46	74	58	74,	61	84	68	93	91	III	81	97
58	83	46	75	58	70	62	86	68	96	87	109.	82	98
57 58	86	44	74	58	65	62	86	73	100	86	103	84	98
61		47	75	56	74	65	87	76	98	82	98	83	Tot
61	84	46	78	57	74	67	90	75	98	80	100	84	101
64		50	80	58	72	74	88	73	98	81	99	84	Too
64	89	52	78	55	76	66	91	75	100	83	103	84	. 100
58	82	52	80	56	78	68	90	75	100	81	102	81	IOI
	86	52	78	62	70	70	92	75	100	80	103	83	99
52	78	52	78	бі	- 74	70	90	79	100	81	104	80	97
53	74	54	80	57	73	71	90	80	102	82	105	80	90
56	76	55	76	52	74	° 74	50	82	100	80	104	80	85
56	82	55	80	51	73	73	89	78	97	82	104	80	93
60	84	50	78	52	78	74	91	78	97	84	106	80	94
60	84	50	74	50	78	70	92	79	97	82	106	79	91
66	84	50	74	48	70	69	91	82	99	83	104	79	92
66	84	50	72	***	· · · ·	68	92	83	101	82	103	78	90
52	80	50	74	*4*	W +00.	69	92	82	103	82	103	80	90
48	76	51	76	100	•••	70.	96		· · · ·	80	tot	0	968

Sulture Covernment of Nichally

III.—MEDICAL HISTORY OF THE ERINPURA REGIMENT.

1. Statistics.





# Table showing the rainfall from 1867 to 1905. Erinpura Cantonment.

1867	2.66 5.88 3.18 9.28 8.08 5.33 4.40 18.00 24.80 8.45
1867	5°88 3°18 9°28 8°08 5°33 4°40 18°00
1868	3°18 9°28 8°08 5°33 4°40 18°00
1869	9°28 8°08 5°33 4'40 18°00 24°80 8°45
1870	8:08 5:33 4:40 18:00 24:80 8:45
1871	5'33 4'40 8'00 24'80 8'45
1872	4°40 18°00 24°80 8°45
1873	18·00 24·80 8·45
1874	24.80 8.45
1875	8.45
1876	8.45
1877	
15 215 MIC 2010 075 0 0 0	9.80
1879 0 1.80 0.10 0 0 4.02 1.12 8.60 0.40 0.20 0 0.12	16.75
	13.60
	21.00
	17:20
	16.69
	27.77
1885 0'30 0 0 0 0 0'42 1'41 4'29 5'16 1'99 0'20 0 0	13'77
1886	30'45
1887 0'17 0 0 0 0 1'60 6'45 5'72 0 0'30 0	14'24
1888 1719 0 0 0 0 0 065 1798 11.47 0 0 0 0	16.18
1889 6 0 0 0 3'23 7'52 1'32 6'54 0'80 0 0	19'41
1890 0 0 0 0 0.21 0 0.82 8.22 3.28 0.30 0 0 0.10	14'16
1891 0'94 0 0'48 0 0 0 9'45 0'68 0'30 0 0	11'85
1892 0'50 0'27 0 0 0'94 1'10 3'99 11'82 15'49 1'45 0 0	35'56
1893 0'42 0'76 0'34 0 0'51 7'80 9'19 3'81 6'30 0'50 2'80 0	32'43
-804 0'80 0 0'18 0 0 3'88 3'69 2'38 2'35 0'20 0 0'70	14.18
1895 0 0 0.50 0 0 4.06 2.68 2.31 0.38 0 0 0	12'93
1896	27'40
1897 0 0 0 0 0 2'41 9'04 5'96 3'76 0'39 0 0	21'56
1898 0 0'36 0 0 0'15 0'80 6'39 0'87 3'11 0 0 0'60	12'28
1899	7.20
1900	28'46
1901 0'36 0 0'05 0 0'10 0'10 1'75 3'89 1'15 0'05 0 0	7'45
1902 0 0 0 0 0 0 0 0 0 0 0 0 0	16.55
1903 0'29 0'06 0'12 0 0'34 0 895 5'19 2'08 0'13 0 0	17'16
1904 0'22 0 0'13 0 1'28 1'40 5'02 3'19 0'01 0'50 0'55 0'01	12'31
1905	11.62
1 334 174   325   3   3	

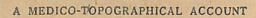




Table showing the diseases treated in the Erinpura

CHANNEL		-		1		GENE	RALI	DISEA	SES.	-			-		1	1		renep	
			(	GROUE	A.		dia.		.0	ROUE	В.	GROUP C.	G	ROUP	D.				
	Year.			Cholera	Dysentery.	Ague and malarial fevers.	Syphilis.	Gonorrhæa.	Scurvy.	vorms.	Intestinal worms.	Debility and Anæmia.	Rheumatic affections.	Tubercle (including tubercle of lungs).	All other general diseases.	Diseases of the nerv-	Diseases of the eye.	Diseases of the ear.	Diseases of the nose.
1886 .					21	385	9	6		9		10			7.4	-	62	8	
1887 .				2		411		4		12		3	50	***	14	3	51	10	
1888 .			,		-	221	-	4		7		I	28		1	I	40	4	
1889 .					. 14	362	7	9		5		0	24		4		49	2	
1890 .				1	1	367	7	2		13	I	•••	12	•••	8	3	29	I	
1891 .					21	224	4	I		4	1	5	23	***	2	2	24	1	
1892 .			0 60	. 2	17	514	4	5		3		2	27	1	2	5	29	3	
1893 .					17	421	4	5		7		6	29	ı	.0	2	34	7	
1894 .					15	344	3	1		11		II	28	2	3	4	36	I	
1895 .					11	140	6	5	1	6		6	16	I	2	I	20	1	
1896 .				***	15	198	3	4		2		11	13	I	4	1	17		
1 97 .			2		5	100	2	6	2	7		6	3	3	37	4	23	1	
1898 .					14	94	8	2	I	11		7	12	7	30	4	31	I	I
1899 .			I		17	32	4	7	***	10	I	1	8	12	19	2	25	2	•••
1900 .			2	8	56	463	25	27	9	12	I	1	9	7	9	1	39		
1901 .				** 1	11	348	11	10	3	19	***	3	Io	5	5		20	3	
1902 .			1		8	270	14	14	3	6	2	2	16	1	13	2	16		
1903 .		9			10	222	3	6	0.51	5		3	14	7	4	7	47	9	
1904 .			***	***	7	86	8	6	I	2	I	13	5	2	II	4	40	***	
1905 .				***	12	73	5	3	***	5	101	I	16	I	7	I	57		201
Tot	AL		10	IX	310	5,275	139	127	20	156	7	92	362	51	176	54	689	54	i
Percen	itage		095	'099	2.87	47.76	1.59	1.12	.18		_		3.28		1.23		6.22		009





# Regimental Hospital for twenty years, 1886 to 1905.

#### LOCAL DISEASES.

#### GROUP E.

				1					G	OUP	E.			177					
	Diseases of the circulatory system.	Diseases of the lungs and respiratory system.	Diarrhœa.	Dyspepsia.		Other diseases of the digestive system.		system.	Diseases of the urinary system.	Disease of the generative system.	Venereal diseases other than those in Group A.	Diseases of the organs of locomotion.	Diseases of the con- nective tissue includ- ing abscess.	Diseases of the skin.	Ulcers.	Poisons.	Blistered feet.	Injuries.	FOTAL.
			7317				111												
	1	18	36	19	1	47	•••			4		2	6	50	17	.04	29	63	870
	I	16	25	17	•••	23	•••	I		I		2	11	48	10	7.0	26	40	756
	I	6	27	15	2	24	***	•••	***	1	•••	4	6	32	12	I	21	39	524
	.,.	19	17	6	***	24	•••		2	2		1	7	36	16		II	44	662
	.,.	25	15	2	•••	9	6	2	1	I	2	2	5	15	12		8	24	584
1	•••	13	11	9	2	10			2	2	•••		7-	23	9	1	2	37	440
14	***	9	38	7	2	25		1		1	***	1	7	14	23		6	36	784
	•••	22	21	13	I	22					.,,	I	9	25	1,5	15	13	30	705
	•••	24	26	23	***	8	•••	2	I	1	.,,,	2	8	30	8	***	10	19	бат
40		30	13	2	***	2		I				I	7	24	14	***	15	16	341
		39	21	5	***	4				I	I	1	9	37	24	2	32	15	460
500	ĭ	33	17	2	•••	5	***	100	2	4		2	4	21	13	.,.	33	27	365
	1	28	5	1	2	7		1	***		2	4	12	12	6		20	26	350
	,	36	4	2	6.0	4		1	5			3		II.	10	0112	8	24	249
	ı	37	16	5	2	10		5	I	3	37	5	1	II	11	***	5	20	839
	,	32	13	3	I	2	3	2	101	I	3	9	11	9	24	-	33	53	657
	•••	17	9	3	3	2	I	***		I	I	9	,	3 13	27	000	24	48	534
	I	45	5	1	I	12	*29	***		2	5	13		22	36	***	8	39	537
1	,	27	4	1	I	21					2	1 3		5 15	54		6	57	393
	***	17	6	6	I	17	101	***		1	6	THE RESERVE	4		1		23	1	374
									100	1							14.0		
			-															-	
	7	'493	329	142	19	278	10	16	14	26	59	7	6 15	6 68	373	4	333	708	11,045
	°063	4'46	3.08	1.58	17	2:51	.095	14	1 11	3 120	3 '5.	6	9 14	0 4.3	1 3.3	8 03	6 3.0	6.4	1





Average Total Strength ,, Death Rate trength . 714'7. Rate . 9'65. ,, per mille 13'57.

Death Rates, Erinpura

				-	-	-		-	-	-			-	1	0	1			-	1	
Yzai	2.	Total average strength.	7.5.1	Choleta.		Ague and malarial tevers,	111-3	Sypunos.	Contents	oca also	Debilte	Depuis.	in the state of th	Rueumane anechous.	Tubercle (including tubercle	of lungs,)	Att other general disagree	All Other Benefits and assessment	Diseases of the nervous	system.	
			In.	Out.	In.	Out.	In.	Out.	In.	Out.	In.	Out.	In.	Out.	In.	Out.	In.	Out.	In.	Out.	
1886		754	•••	***	2	I	•••			•••					•••		2		1	1	
1887		572			4	I	•••	•••	•••		•••		•••				I	I	2	***	
1888		741			I	2	***			10.		•••					•••	I	•••		
1889		733	***	909	1									•••			•••		***		
1890		721	ĭ	•••	I	***	•••					***	•••	•••			•••	I		***	
1891		685	+05		3	3			***							•••	I	1	***		
1892		708	1	***	2	2	117		•••	•••	•••		•••	500	1		I	1**	•••		-
1893		722	230		***	1					•••			•••	125	τ	I		•••	***	1
1894		718	***	**	1	•••	***		•••	040	•••				I		I	***	I	***	-
1895		723	•••	•••	•••	2		•••	Lev	•••	***	•••	***	***	1	***	I	I	I	000	-
1896		739		***	3	3	***	***	•••	•••	•••	I	•••	•••	•••	•••	***	3		***	1
1897		726	•••	,	***	***	•••	***	***	•••	•••	***	•••	***	•••	•••	I	4	I		-
1898		719		***	***	1	***	***	***	***	•••					•••	I	***	1	***	1
1899	1	729	***				***			•••		***	***		I		3	1	I	•••	
1900		752	4	***	***	•••	***	***		***	***	***	***		***	1	5	1			
1901		698	100	***		4	***	***	***	***	***			***	"		•••	2			1
1902		756	100	***	2	•••	•••	***	***	•••	4.0	***	***	""	I	I	1	***	""		1
1903		708 698	***	•••	I	245	***	,,,	***	,,,,	000	***	040	***	I	I	900	000	600		1
1904	,	TA BER	30+	***	···	***		***	***	101	***		***		I	***	I	1		"	1
1905	"	692	***	3			•••		***	***	***	***	""	64.			I	***	***	1	-
																			13		
TOTAL			6	,	22	20	111		***	20	***	I	201	,	7	4	21	16	6		
										1		1					1		1	1	1



## Regiment, 1886-1905.

neg	imen	, 10	,00	903	•	-						uler service	-					
	system.	Diseases of the lungs and	respiratory system.	D:	Diseases of the liver.	Other diseases of the	digestive system.	Diseases of the urinary	system.	Cause not stated.		Тот	AL.		RAND OTAL.	Rat pe mill		REMARKS.
In.	Out.	In.	Out.	In.	Out.	In.	Out.	In.	Out.	In.	Out.	In.	Out.					
-	-	-	-						-	-	-							
1		1	τ			.,.	I					6	4		10		13.26	One death from malaria due to
1	I	1							•••			9	3		12		20.98	spontaneous rup-
		1	1	I								0	4		7		9'44	on guard duties.
		2	2	TEN Y		2				•••		3 5	2		7		9'55	drowning whilst
	1	4	2			.,						6	4		10		13.87	river.
	.,.	ı	1									5	5		10		14.59	
1				I								6	2		8		11.30	
		I										2	2	2	4		5'54	
	I	2	4		4.5		1					6	15	5	II		15'32	
		3				I	ī					6	1	5	11		15.51	
	,	7	2	1	-		1					10		9	19	1	25'71	
1						1		1			4	5		8	13	100	17.75	
I					ı						.,,	2		2	4		5.26	One death from hydrophobia.
	•••	2					.,,	ı			1	1	3	I	9		12.34	ayarophonia.
		5		1		1					1	1	5	3	19		25.28	
		3		**			.,.				1		3	7	10		14'32	
		2	1							1			6	2	8		10.28	
		4						,		1	1	2	6	3	9	1	12.71	
**		1	I		1		.1.					r /	3	3		5	8:59	
		1	1					.,.				3	3	3	. (	5	8.68	
										1						M.		
-		-		-			1									-		30 6
	1 3	41	1						1	+	1	2		-	19	2		
	3	41	15	3			2	1	8		1	3 1	16	77	19			
-	No. of Concession, Name of Street, or other Persons, Name of Street, or ot	1	-	1				1	1000	ala!	Will or	1		estament.	-	ORIGINAL PROPERTY.	STREET	



	D TOTAL	1886 1887 1888 1889 1899 1899 1899 1899 1899	YEAR	
-	-		Small pox,	-
	-	1111111111111111	Cholera.	-
	1 13	4::::::::::::::::::::::::::::::::::::::	Dysentery.	
-	3 90	0 00 1 4 1 C T T T T T T T T T T T T T T T T T T	Ague and malarial fevers.	
-	3		Syphilis.	
-	н	- 111111111111111111111	Gonorrhœa,	GENERAL
-	13		Scurvy.	
-	ы	4::4::1::1::1::1::	Worms and Guinea worms-	DISEASES
1	=	HIIII MONHINGINIII	Debility and anæmia.	ES.
1	24	:: « ини и и и и и и и и и и и и и и и и и	Rheumatism.	
-	10	שו או שו	Tubercle including tubercle of lungs.	
	4	IIIIIIIIIIIIIIIIIIIIIIIIIIIIIIIIIIIIII	All other general diseases.	
1	4	I I L L I I I I I I I I I I I I I I I I	Diseases of the nervous, system.	
	4	ын!!!!!!!!!!!!!!!!	Diseases of the eye.	
	1		Diseases of the ear,	
1	1		Diseases of the circulatory system.	
	51	מונו ווווו מורום 400 ממני ממני	Diseases of the respiratory system.	
1	w		Dyspepsia.	
1	.26	וומורות ומומ במסווויוווו	Diarrhœa,	ı
	_ co	/	Diseases of the liver.	OCAL
	w	111111111111111111111	Diseases of the urinary system.	LOCAL DISEASES.
	-	111111111111111111111111111111111111111	Orchitis,	SES.
	Cr		Diseases of the connective tissue including abscess.	
	-	111111111111111111	Diseases of the skin.	
	-	411211111111111111	Injuries.	
	275	16 80 4 4 1 2 2 2 4 4 9 6 4 1 1 1 2 2 6 2 4 4 9 6 4 1 1 2 2 6 2 4 4 9 6 4 1 1 2 2 6 2 4 4 9 6 4 1 1 2 2 6 2 4 4 9 6 4 1 1 2 2 6 2 4 4 9 6 4 4 1 2 2 6 2 4 4 9 6 4 4 1 2 2 6 2 4 4 9 6 4 4 1 2 2 6 2 4 4 9 6 4 4 1 2 6 2 6 2 6 2 6 2 6 2 6 2 6 2 6 2 6 2	TOTAL.	





	1836 1887 1888 1899 1899 1899 1899 1899 1899		
	************		
		YEAR,	
Toral			
		1	
S		Syphilis.	
		Gonorrhœa.	GENERA
113	18 18 18 18 18 18 18 18 18 18 18 18 18 1	Debility and anæmia.	GENERAL DISEASES
15	וווווווווווווווווווווווווווווווווווווו	Rheumatism.	ASES.
12	114:11111111111111111111111111111111111	Tubercle (including tubercle of lungs.).	
33		Diseases of the nervous system	
24	2 H H H H H H H 700	Diseases of the eye.	
7	:: "::::::::::::::::::::::::::::::::::	Diseases of the circulatory system.	
11	11 21 1 2 2 2 2 2 2 2 2 2 2 2 2 2 2 2 2	Diseases of the respiratory system.	
H		Dyspepsia.	Local
11	111111 1 1 1 1 1 1 1 1 1 1 1 1 1 1 1 1 1	Other diseases of the digestive system.	L DISEASES
4	111111111111111111111111111111111111111	Diseases of the spleen.	SES.
		Disease of the urinar system.	
		Diseases of the organs of loco-motion.	
7		Diseases of the connective tissue,	
ω		Injuries.	1
220	35 21 221 221 23 35 36 36 44 44 44 44 44	TOTAL.	





#### 2 Medical Notes.

Sickness and mortality.

Erinpura is a very healthy station. Excluding malarial fevers there is very little other sickness. Even malaria, treated in the light of recent valuable researches, is stile steadily decreasing. Epidemics are very rare and sickness generally very mild. The hot season is the healthiest part of the year as evidenced by the number of admissions to hospital. There are practically no malaria and lung diseases then. Soon after the rains malarial fevers begin to be prevalent as also a moderate amount of diarrhea and dysentry. The cold season, though bracing and delightful to the well-to-do, is not quite so beneficial to the poor, because it necessitates their sleeping indoors with perhaps all the doors and windows shut. They thus suffer from diseases of the respiratory system on account of neglect of proper precautions against the great variations in day and night temperatures and their wearing improper and insufficient clothing.

The chief causes of mortality in the station are fevers, lung diseases, and bowel complaints.

#### Health during each month.

January.—This is the coldiest month of the year. The daily range between the maximum and the minimum temperatures is from 25° to 30°. Pneumonia and other lung diseases occur among the poor on account of improper and insufficient clothing and food, and sudden meteorological changes. Though it stands first as regards mortality due chiefly to lung diseases, it is otherwise a very healthy month on the whole. The admission rate for malarial fevers is very low, but that for pneumonia and ulcers is rather high.

February.—This month is not quite so cold as January, but is pleasant and bracing enough. Showers of rain are very rare, while duststorms and clouds are frequent. Pneumonia and respiratory diseases are still prevalent among the poor, but there is very little malarial fever. This month stands second in point of mortality.

March.—This is a fairly cool month and showers of rain are very rare. The fluctuation between maximum and minimum temperatures is very great and ranges between 20° and 25° and even more. It is the healthiest month in the year in point of admissions though it stands third in respect of deaths. Lung affections begin to be less prevalent and there is practically no malaria.

April.—It is a very healthy month and lung diseases and fevers are practically absent though affections of the eye are more frequent. The hot season commences from the beginning of this month and is of moderate severity, the nights remaining fairly cool. Duststorms and hot winds are more frequent and showers of rain exceedingly rare. It is sixth in point of mortality.

May.—This generally is the hottest month of the year, and duststorms and hot winds are very trying and even the nights are at times stuffy and hot. Showers of rain are not so rare. It is a very healthy month and there is practically no sickness. A few cases of conjunctivities occur in this month. It is also third in point of mortality.

June.—This month is also very hot generally. Duststorms followed by showers of rain and thunder and lightning are more frequent. The range of temperature is not so



SI

great as in May. It is a very healthy month, there being practically no sickness. It stands seventh in point of mortality. Malarial fevers are practically absent.

July.—The trying heat of summer begins to subside somewhat and the rainy season sets in and very often this month has shown the highest amount of rainfall. It is a very healthy month on the whole, though diarrhoea is often slightly prevalent. Malaria is practically absent. This month stands lowest in point of mortality.

August.—It is a generally pleasant and cool month and is very often the month for the highest rainfall. It is a moderately healthy month and malarial fevers, diarrhea and dysentery begin to be slightly prevalent. Mild epidemics of cholera were recorded in this month of the years 1890-1892 and 1900. Admissions for affections of the eye continue to be rather high. It is eighth in point of mortality.

September.—This is a comparatively unhealthy month. It is third for rainfall and eighth for mortality. Malarial fevers, diarrhoea, dysentery, conjunctivities and ulcers are more prevalent.

October.—This is again a very hot month though the nights are fairly cool and pleasant and there is very little rainfall. It is an unhealthy month, there being the greatest prevalence of malarial fevers. It is ninth in point of mortality.

November.—The cold season gradually sets in and fluctuations in temperature are great. The poor people begin to suffer from the effects of cold and improper clothing. It is a moderately healthy month and malarial fevers, diarrhoea and dysentery begin to be less prevalent. It is fifth in point of mortality.

December — This is a very cool, pleasant and healthy month, though the poor suffer slightly from lung diseases. Malaria gets markedly diminished, and diarrhea and dysentery are practically absent. It is fourth in point of death-rate. The daily range in temperature is from 25° to 30°.

#### Medical Aid.

Erinpura being exclusively a military cantonment with a bazar in connection with the troops, medical aid is afforded to all the inhabitants at the regimental hospital

The troops and followers are treated as usual at the hospital which has an accommodation for 44 in-patients. There is no special hospital or ward for the families of soldiers and for the sick of the bazar. The latter have always been afforded medical and surgical aid as out-door patients at the regimental hospital. The medical officers and hospital assistants of the regiments have always been afforded free medical aid to all the sick people of the bazar and they have even visited such people at their own houses when any serious illness prevented them from attending at hospital, there being no other Government or Charitable dispensary in the cantonment. The Officers Commanding the regiment have always been kind enough to co-operate with the medical officers and to bear expenses from the Cantonment Funds in the treatment and dieting of the poor of the bazar and of the surrounding villages.

Urgent cases from the sourrounding and some times distant villages and from the bazar requiring operative treatment or careful medical treatment are admitted to hespital when accommodation permits and even dieted from the Cantonment Funds when necessary





Innumerable major and minor operations on the poor people of the surrounding villages have been gratuitously performed by the medical officers of the regiment.

Though the regimental hospital is ever ready to treat the bazar people free of any charges, they do not always resort to it during illness. Some of them use household remedies or resort to treatment by *Hakims* and *Vaids* of Sheoganj.

Vaccination of the troops and bazar people is also carried out at the regimental hospital and the people now thoroughly appreciate the good of it.

#### Epidemics.

Erinpura has been free from any severe epidemics during the last twenty years. Though plague appeared in some of the villages of Sirohi State in 1897 and 1898, Erinpura has up to now shown only one such case. This was of a sepoy of the regiment and occurred on 11th July 1898. The source of infection was never known. The patient had not left the cantonment during the known period of incubation and there was no plague in Sheoganj or any of the neighbouring villages. The infection may have been conveyed through grain or other stuff or articles imported from the south.

Statement of Vaccination done in the Erinpura Regiment from 1886-1905. Until 1897 no details available; the numbers being taken from the Annual Returns in which successes are recorded.

1886       9       8         1887       31         1888       3         1889       19         1890       4         1891       2         1892       0         1893       0         1894       0         1895       0	-									 -		
1887					Ye	ears.					Men.	Children.
1887	1886						0			•	8	0
1889	1887										31	0
890	1888		•						•.	•	3.	0
891	r889									•	19	0
892	1890	1									4	71
893	1891			1.							2	110
895	892							3.			0	73
895	893		•	1.,							o	96
	894										<b>a</b>	86
	895										0	80
396	396									,	1	55



		44		A H		PRIMARY VA	CCINATION.		REVACCI	NATION	
		Year.			Under 1 year,	i-6 year,	Above 6 years.	Unsuccess-ful.	Succes- ful.	Unsuccess-ful.	Grand Total.
1897		•	•		41	15	,	11			67
1898				•	120	30		7		601	157
1899					104	210	2	49	•••		365
1900					28	36	6	21	•••		91
1901				•.	13	12	15	23	2	to	75
1902		•			Bad	Tymph All	unsuccessf	ul.		1-114	
1903					18	38	6	2	7	2	73
1904		•			34	51	14	14	4	4	121
1905	•	•			41	69	15	2	.0	0	127

As vaccination has been regularly and effectively carried out, only one epidemic of small-pox occurred during the last twenty years, and that was in 1890 when 52 children in the bazar and lines got the disease of whom three died, and it is interesting to note that during the whole of the above period only ten cases of small-pox occurred in the regiment.

Not a single case of Enteric fever has been recorded during the above period.

Measles, Chicken-pox and Mumps are of very rare occurrence. Mild outbreaks of the last two occurred in 1896 and 1904 and of measles in 1886.

A mild epidemic of Influenza occurred in 1897 (March, April and May).

Cholera epidemics are also of rare occurrence. Slight outbreaks of the disease occurred in the station in 1890 (21 cases and 11 deaths), in 1892 (13 cases and 4 deaths) and in 1900 (8 cases and 4 deaths in the regimental lines).

In August and September 1890 there were many cases of cholera in the district roundabout. Childern and old people were almost exclusively among those attacked. Communication with neighbouring villages was the only apparent cause. In 1892 also the origin of the slight outbreak could not be traced. At that time too there was a good deal of cholera in the neighbouring villages and the infection reached Erinpura somehow. There have been no cases of cholera since 1900. No insanitary condition likely to cause or propagate cholera has ever prevailed in the station.

#### Medical Diseases.

Ague and Malarial fevers.-These constitute the chief sickness of the station. The fevers are generally of a mild quotidian type and are readily amenable to quinine treatment. Spleenic enlargements and malarial cachexia are of rare occurrence. No regular records of the sickness of the bazar population and the families of soldiers have been kept and hence it is very difficult to say how far the initial infection of malarial fevers is of loca origin and how far imported or foreign. From this point on page 43 of the original up to end of page 46 has not been printed.





Malaria frequently complicates other diseases, such as Pneumonia, dysentery, etc. A very few cases of malarial remittent fever occur every year during the malarial season.

Dysentery.—A few cases of dysentery occur every year and are of a mild type being readily amenable to saline or ipecacuanha treatment. It prevails mostly during the rainy season and a little after it and is occasionally complicated with malaria when quinine also has to be given by way of treatment. The monsoon has a direct bearing on is incidence. In the year 1900, when the monsoon was exceptionally heavy, the number of cases of dysentery among the men of the regiment rose to 56, whereas ordinarily it varied between 7 and 20 cases per year.

Diarrhæa.—This disorder is not common in Erinpura. A few mild cases occur mostly during the rainy season and the ordinary treatment suffices generally.

Diseases of the Liver.—A few cases of congestion of the liver are met with during the year. Abscess of the liver is very rare, during the last twenty years only three cases among the troops have been recorded, two of which proved fatal and the third one got well after operation.

Diseases of the Respiratory System.—Acute lobar pneumonia is slightly prevalent during the cold weather. Under proper stimulant line of treatment and good dieting and nursing the cases generally recover soon.

Table showing admissions and deaths for Acute Lobar Pneumonia in the regiment, from 1900 to 1905.

				Y	BAR.					Average strength present.	Admission for pneumonia.	Deths from pneumonia,
1900			1							517	19	3
1901										498	22	3
1902		4								438	5	1
903	 relative to the second									555	26	4
904							MIN I			556	16	1
905		1						100		549	12	I

Pneumonia is sometimes complicated with malaria, when a few good doses of quinine are indicated along with the other treatment.

In the cold season of the year 1896 there was a slight epidemic of pneumonia in the surrounding villages and also in the cantonment. Many died in the villages, whereas in



GL

the cantonment there were 29 cases with seven deaths among the men of the regiment only. The rainfall in that year had been much above the average.

Pleurisy-As a separate disease is of rare occurrence.

Empyæma, Hydrothorax and Pneumothorax have never been recorded.

Tubercle of the lungs - Is also of rare occurrence.

Acute Bronchitis and nasal catarrah are common during the cold weather.

Diseases of the Circulatory System are of very rare occurrence.

#### Surgical Diseases.

Until about five years ago almost all the important surgical operations on the inhabitants of Sheoganj and the surrounding villages were performed at the regimental hospital by the medical officers and subordinates of the Erinpura Force. The Sheoganj dispensary has since been equipped with some surgical instruments and appliances and so part of the operations are now performed there also by the Hospital Assistant in charge.

During the last fifteen years (1891-1905) about 110 operations were performed at the regimental hospital with seven death s.

Malignant Tumours.—There have been four operations performed during the above period, two of which were for epithelioma of penis, one for epithelioma situated behind the left ear, and one for sarcomatous disease of the upper jaw, the last proving fatal from shock one hour after the operation. In March 1906 I successfully removed an epithelioma of the labium, of the size of a large cocoanut.

Benign Tumours.—Fifteen operations were performed for these, two being for fatty tumours, one for a bony growth, five for dermoid cysts, one for keloid growth, one for Epulis, three for sebaceous cysts and two for some other benign tumours. These were all done without any fatal results.

Operations on the Eye.—Eleven senile cataracts were removed, all successfully. Two operations for enucleation of eyeball and two for staphyloma were also successfully performed.

Diseases of the Eye and its Appendages.—Conjunctivitis, catarrhol and phlyctenular is fairly common and trachoma and corneal ulcers are frequently met with. The chief causes of these are mechanical injuries and exposure to glare, cold, dust, etc. The diseases are generally of a mild type and entropion is a rare sequela. Iritis and glaucoma are very rare.

Operations on the Head.—In 1893 an operation for restoration of the nose was performed with good result. Some cystic tumours and dermoid cysts were successfully removed. In 1894 complete excision of upper jaw and malar bone was done on a boy aged 14 years for a sarcomatous disease starting from the antrum, the patient died from shock one hour after the operation.

Genito-urinary system.—On a case of hypospadias an operation was performed in 1894 for restoration of urethra with successful result. Two amputations of penis for cancer



GL

were successfully performed. In 1899 on a case of atresia vagina with absence of uterus and its appendages an operation was performed and a vagina was successfully made. In 1894 an ovariotomy was performed for a unilocular cyst of the right ovary, but the patient died suddenly on the seventh day after the operation.

During the last fifteen years 45 operations were performed, mostly on the people from villages, for removing stones from the bladder. Forty of these were perineal lithotomies, two suprapubic lithotomies and two litholapaxies. Of the first forty-five proved fatal. The suprapubics and litholapaxies were successful. Stone in bladder is not so common here. During the nine months of my service here I met with only one such case and in which I performed a left lateral lithotomy successfully. The stones are mostly phosphatic in nature. Circumcision has been frequently required to be performed for phimosis and paraphimosis.

Amputations.—During the last fifteen years twenty amputations were performed, all successfully. Eleven of these were for mycetoma and nine for other causes.

Mycetoma.—This is a disease frequently met with among the agriculturists. It is almost exclusively of the black variety of fungus and mostly affects the foot. Though the advanced cases require amputation well above the seat of disease, in some early cases through scraping out and skin grafting and antiseptic dressing have been tried with good results. During my nine months' service at this station I got seven cases of mycetoma, in two of which I successfully performed amputations of the legs at the upper third, in three others, which were in the early stages, thorough scraping out and skin grafting and antiseptic local baths were tried with good results. In another case I thoroughly removed a mycetomatous growth (3" diameter and I" thick) from the sole of the foot followed by skin grafting, the patient having refused an amputation. The skin grafts took beautifully and the part healed up rapidly. The seventh case deserted the hospital on my suggesting an amputation of a part of the foot.

Venereal diseases-Are very rare in the regiment and not at all common in the bazar.

Guinea-worm.—A few cases occur every year, specially during the dry season. It does not appear to be a local disease, but it is probably contracted at Bikaner or at the native countries where people go on duty or on leave. The chief parts of the body affected are the legs, ankles, and feet, and sometimes stiffness of one or more joints remains as results of the damage done by the worms. Extraction of the worms by traction and incisions has given good results in most of the cases. Once as many as five worms were extracted from one patient.

Abscesses and Ulcers.—There is nothing particular to note about these excepting that wounds and ulcers at times are very troublesome to heal, quite small superficial ulcers sometimes taking days, even though stimulated and cauterised.

Skin diseases .- Scabies, ring-worm, and favus are sometimes met with.

Obsteric Operations.—There are no records of these for the former years. I have myself successfully performed one craniotomy and one embryotomy.

Whilst looking over the old Regimental Records I came across the following interesting figures in a report by Assistant Surgeon W. Eddowes to the Officer Commanding,



COLUME COVERNMAN OF NORM

concerning the excessive duties due to escort duty and the nights in bed being only two during 1867:--

Annua va atuan att.							
Average strength		, , ,	•		hi en		850
Average number of							44
Average monthly ad	lmissions into hospita	d .		. 6			78
,,	6 10 11	for intermittent	fever			Y NE	28
"	p	bowel diseases					5
# 37	,,	chest .					2
'n	1 1 1 1 1 1 1 1 1 1 1 1 1 1 1 1 1 1 1	rheumatism					4
,,,,,,,,,,,,,,,,,,,,,,,,,,,,,,,,,,,,,,,	"	opthalmia					4
"	23	slight injuries					12
The same of the sa		ulcers and abco	esses			10	8

In a report written on 7th May 1869, urging the building of a new hospital, Assistant Surgeon W. Eddowes states the daily number of sick for the past five years is 55, and that the present hospital holds only 17. This year was also the worst famine year. Colonel Carnell the then Commandant receiving the thanks of the Government of India for his work in relieving distress.

Cholera was rampant and the prophylactic use of dilute sulphuric acid greatly recommended. In 1870 the present hospital was sanctioned and work begun upon it.

# 3. Annual Summary. Yearly Summary, 1886.

Average daily sick 20.96.

The huts of four companies were enlarged and allow of free ventilation. A swimming bath built for the sepoys. Ten deaths in the regiment, six in and four out of hospital. Thirty-five men invalided and eleven sent on sick leave. Malarial fever very prevalent this year.

#### 1887.

# Average daily sick 18.62.

The huts of the other four companies enlarged. Two modified small-pox cases. In one the man had previous marks of the disease and in the other bore three vaccination marks. Twelve deaths, nine in and three out of hospital. Twenty-one men invalided and four sent to their homes on sick leave. Malaria again very prevalent.

#### 1888.

# Average daily sick 12.60.

A great improvement in the numbers of admissions for malaria. One man was drowned whilst bathing in the river. Seven deaths, three in and four out of hospital. Twenty-nine men invalided and six sent to their homes on sick leave.

#### 1889.

# Average daily sick 1475.

Three companies require the roofs of their huts raising and the gangways between the company lines require to be made straight. Nine deaths, five in and four out of hospital. No invaliding and nine men sent to their homes on sick leave.





#### 1890.

### Average daily sick 13'70.

The roofs mentioned last year have been raised and the gangways straightened. Each hut has now 1,096½ cubic feet of air space. Small-pox very prevalent in the neighbouring villages. One man in the regiment affected, no record as to previous vaccination or small-pox. In the bazar 65 children had the disease with three deaths.

Ten deaths, six in and four out of hospital, no invaliding, and four sent to their homes on sick leave.

#### 1891.

### Average daily sick 11'97.

Very little malarial fever. One man admitted for snake-bite recovered. Ten deaths, five in and five out of hospital. No invaliding, twelve men sent on sick leave to their homes.

#### 1892.

#### Average daily sick 16:39.

Malaria very prevalent. Cholera very prevalent in the neighbouring villages. Two men in the regiment affected, one died; four cases in the bazaar. Eight men died, six in and two out of hospital. Two men invalided and twenty-six sent to their homes on sick leave.

#### 1893.

# Average daily sick 15.51.

Malaria less prevalent than last year. Four deaths, two in and two out of hospital. One man invalided for tubercle of lung and twenty cases sent to their homes on sick leave.

#### 1894.

## Average daily sick 1469.

One man died suddenly in the lines from mitral stenosis. Eleven deaths, six in and five out of hospital. Four men invalided and seventeen sent on sick leave to their homes.

#### 1895.

## Average daily sick 14.69.

A very light rainfall and only one hundred and forty admissions for malaria. Eleven deaths, six in and five out of hospital. Three men invalided and twelve cases sent to their homes on sick leave.

### 1896.

# Average daily sick 15 54.

Twenty-two admissions for itch, chiefly amongst the Mers and Bhils. One accidental case of stramonium poisoning recovered. One poisoned bite, said to have been caused by an insect also recovered. Nineteen deaths, ten in and nine out of hospital. Eight men invalided and twenty-four sent to their homes on sick leave.



#### 1897.

### Average daily sick 15.14.

Fifteen cases of mild influenza and four cases of mumps occurred in the spring Thirteen deaths, five in andeight out of hospital. Sixty men invalided, fifty of them for debility, twenty-four sent to their homes on sick leave.

#### 1898.

## Average daily sick 11.68.

One man died of hydrophobia. He had been bitten three years previously on the left thumb by a mad dog, which he showed at the time to two witnesses. He had recollection of a more recent bite. One death from apoplexy and one case of cancer of stomach. Four deaths, two in and two out of hospital. Fourteen men invalided and twenty cases sent to their homes on sick leave.

#### 1899.

## Average daily sick 10.07.

Only thirty-two cases of malaria with 7 20 inches of rain in the whole year. Nine deaths, eight in and one out of hospital. Four men invalided and twelve cases sent to their homes on sick leave.

#### 1900.

#### Average daily sick 23.71.

Four hundred and sixty-three cases of malaria due to heavy rainfall. Venereal disease very prevalent, due to famine women wandering about the country. Twenty-five cases of syphilis and twenty-seven of gonorrhoea. Eight cases of cholera occurred during the monsoon. Nineteen deaths, sixteen in and three out of hospital. Ten men invalided and twenty-five sent on sick leave to their homes.

#### 1901.

# Average daily sick 21'07.

Three hundred and forty-eight cases of malaria of a very mild type. Ten deaths, three in and seven out of hospital. No man invalided and seventeen sent on sick leave.

#### 1902.

## Average daily sick 13.66.

Two hundred and seventy cases of malaria. Eight deaths, six in and two out of hospital. Three men invalided and four men sent to their homes on sick leave.

#### 1903.

# . Average daily sick 17'52.

A large admission rate from diseases of the lungs and respiratory system, also from diseases of the eye. Nine deaths, six in and three out of hospital. Twelve men invalided and nine sent on sick leave.





#### 1904.

## Average daily sick 13'17.

The children in the lines and bazar were examined for enlarged spleens, but not a single case was found. They appeared very healthy and showed no signs of malarial cachexia. Six deaths, three in and three out of hospital. Ten men were invalided and eight sent to their homes on sick leave.

1905.

## Average daily sick 14'40.

Only seventy-three admissions for malaria. The rate having steadily fallen since 1900. Six deaths, three in and three out of hospital. Four men were invalided and sixteen sent on sick leave to their homes.

#### IV.-ETHNOLOGY.

#### r. The Rajputs.

#### A .- History.

The Rajputs are the direct descendants of the Aryan invaders from Central Asia who settled first in the Punjab in 2000 B. C. The earliest records are in the Vedas composed between the 15th-10th centuries B. C. The race progressed from the loose confederacy into nations. As time went on a body of men sprang up who always attended the Maharaja into battle and were originally called Kshatriyas, i. e., those connected with Royal Power.

In 500 B. C. Buddhism appeared and in 200 B. C. was the State Religion of Hindustan.

From 327 B. C. to 60 A. D. the Rajputs defended India from Greek, Bactrian and Scythian invasions. In 711 A. D. the first Muhammadan invasion under Kasim occurred. He drove the Rajputs out of Sind, but forty years later the Rajputs again drove them out. In 1017 A. D. Mahmud of Ghazni devastated the country to the Ganges, but his army perished in the desert of Sind.

In 1194 the Rajputs were defeated by Muhammad of Ghor. In this defeat the son of Jaichand, the Rathar King of Kanouj, cut his way through the Afghan hosts and established a new kingdom in Marwar, which survives to the present day. Akbar, when he came to power in 1556, confirmed the Rajputs in their possessions and cemented his friendship by marrying the daughters of the Rajas of Jodhpur, Bikaner and Jaipur.

On Emperor Shah Jahan's death the Rajputs espoused the cause of Dara, the eldest son, but were defeated by Murad Baksh and Auranzeb on the Nerbudda. They then made peace.

In 1677 Auranzeb revived the jaziah or poll tax on Hindus. This so offended the Rajputs that they broke into open rebellion. Their cities fell into the hands of the Moghuls, but the hills were full of implacable Rajputs.

In 1715 they had freed themselves and raided as far as Delhi. Throughout the earlier part of the 18th century Rajputana was desolated by civil war allowing the Mahrattas to establish themselves at Ajmer. The Rajas of Marwar and Jaipur uniting against them defeated them at Tonga in 1787.



In 1791 DeBoigne at the head of the Maharattas defeated the Rajputs at Pattan and Merta. From 1795 to 1805 the Maharattas were at war with the British, but from 1805-1815, during the Napoleonic Wars, Rajputana was abandoned to the Maharattas.

In 1817 two British armies entered Malawa and restored order, and in 1818 the Mahrattas were crushed and peace restored. The Rajputs were thus freed and became feudatories of the British Raj.

From the records at Sirohi the Bhils were the original inhabitants of Sirohi. The Ghelots were the first Rajputs to take possession and these were shortly followed by the Pramar Rajputs. The Bhil Branch had their capital at Chandravati on the banks of the Banas, a few miles south-east of Abu. The Pramars were succeeded by the Chohans, who came about 1152 A. D. Agarsen, the son of Deoraj, took Chandravati in A. D. 1302. Thus Deoraj is the founder of the present Sirohi house and Deora clan of Rajputs. The present Rao Kesri Singh was invested on 24th, November 1875, and is entitled to a salute of 15 guns.

B .- Religion.

The Rajputs of Rajputana are not dominated by the ceremonial restrictions of the Brahman to the same extent as those near Benares. Nearly every Rajput clan has its own patron deity to which its members pay special respect.

His special divinities are Ram Chandar, Mahadeo and Debi.

Hinduism is now divided into five principal sects :-

- 1. Shaivas.
- 2. Vaishnavas.
- 3. Shaktas.
- 4. Ganapattyas.
- 5. Sauras.
- 1. Shaivism or Siva worship. Siva is the omnipotent god, who has granted new life to all created things through death and disintegration. His symbol is the phal, use the emblem of creative power.
- 2. Vaishnavism or Vishnu worship. Represented as the complete image of a well formed man supposed to infuse his essence into men to guard them against danger.

He has had nine incarnations:—1. Fish; 2. Tortoise; 3. Boar; 4. Man lion; 5. Dwarf; 6. Parashu the champion of the Brahamans; 7. Rama, King of Ajudhya; 8. Krishna; 9. Buddha; The tenth and final one is to come when the world is wholly wicked and he will restore good.

- 3. Shaktism—Is the worship of the female force personified as the consorts of Brahma Vishnu and Siva in the persons of Saraswati, the goddess of speech and learning, Laksmi, the goddess of beauty and fortune, and Parvati, the consort of Siva.
- 4. Ganapattyas.—Worshippers of Ganpatti, the god of good luck. He is represented as a short fat man with an elephant's head and a large stomach. His image is everywhere and always worshipped before beginning any important business.
- 5. Surya, the sun god. In Rajputana Har or the sun is the patron of all who love war and strong drink.

The Chohan warrior saint Gogoji is much worshipped in Sirohi as a protector from the bite of the nag, samp or cobra.





#### C .- Customs.

(1) Birth. On the birth of a male child the father summons the purchit or family priest, who then draws up horoscope, which includes details as to the child's birth, parentage, ruling, constellations and future. After a week the purchit selects the propitious day for naming the Nam Karan, after forty days the child is brought outside the house and texts said to Surya, the Sun God.

When two years old the head is shaved all except small tuft known as churki.

(2) Investiture with the Janeo. The Janeo or sacred thread to the Rajput is a reminder of his aristocratic origin and his duties as a warrior, but in Rajputana seldom worn. He is generally invested with it at the time of his marriage.

(3) Marriage. A Rajput must marry out of his own clan, but in his own tribe a

Rajput girl can only marry a man of her own or superior rank.

The emblem of marriage is the cocoanut and this is sent by the boy's father to the girl's parents as an offer for their daughter's hand. If accepted, then the terms of the marriage are settled and the betrothal ceremony saggai is complete. In Rajputana the beeah or marriage ceremony is usually combined with the betrothal to save expense, owing to the terrible extravagance over these ceremonies. The beeah consists of the bride and bridegroom walking three times round a fire made of mango wood whilst the pandits chant prayers and texts from the Vedas. The ages of the bride and bridegroom generally 13 and 18 respectively. The final ceremony is the gaona or home taking ion a propitious day selected by the purohit.

(4) Death .- On the approach of death, a pundit is sent for and a cow is brought to the bedside. If the man can grasp the tail he will be safely transported across Vaitarani, the styx of the Hindu hell. Then if the man can repeat one of the names of Vishnu, either Ram, Narayan or Hari, salvation is secured.

After death the body is burned and the ashes and bones collected, placed in a vessel, and thrown into a sacred river. On the eleventh day after death the shradha ceremonies

commence, that is offerings to ancestral spirits.

# D .- Characteristics.

The Rajputs are a proud and noble race as has been shown, of great antiquity and pure descent. Gratitude, honour and fidelity are the foundation of the virtues of the Rajputs. They are manly, simple, honest, extravagant and of haughty bearing. His women are not admitted on an equality, but they bitterly resent anything relating to their honour.

The Rajputs of Rajputana are not under the hand of the Brahmans anything like to the same extent as those of the Punjab. He will have his food cooked by almost any one, and eat it with them and has dispensed with all the formalities preliminary to a meal. Generally they eat only one meal a day about mid-day, but often another at sunset, all food being eaten with the right hand.

The Rajputana Rajput will drink liquor and take water from a mashak or pakhal of a Muhammadan Bhishti. They will take bhang, opium and chew and smoke tobacco. He worships his horse, sword and the sun. They are not as tall as those of Hindustan, but are generally sturdier and better built. Education is very deficient.



#### 2. The Minas.

The Minas claim descent originally from pure Rajput clans by irregular marriages.

The Minas of Marwar are of two classes, one class is to be found in the north-east corner of the state, and they are of the same tribe as the Jaipur, Alwar and eastern states of Minas. The other class inhabits the southern portions of Marwar and Sirohi.

The latter with which we are concerned in Erinpura are known as the Dhedia Minas. They are divided into two classes, vis., Dassa and Bissa. The former are invariably criminal, whilst the latter earn their livelihood by may duri (labour).

The Dassa sect burn their own dead, whilst the Bissa bury them. The Bissa sect act-as guru to the Dassa sect.

The Dhedia Minas are looked down upon by the other class of Minas and intermarriage is unknown.

There are thirty-eight different sub-castes, seventeen of which are at present enlisted in the Erinpura Regiment. They will all eat together and intermarry.

They are illiterate, unintellectual, hopelessly addicted to drink, very low caste and looked down upon by all high castes. Their physique is poor, fairly tall, but weedy with poor chest measurements. They used to maintain incessant guerilla warfare with the state authorities and are considered to occupy the lowest grade in the social scale of the tribe. They care little for caste rules.

They are now gradually settling down and only give trouble now and then. According to the last census there were 5,303 Minas in Sirohi, of whom 3,035 were males. In Marwar there were 24,610, and of these only 11,325 were males.

The principal deities of the Minas are Mataji and Devi, they also worship Agru. The language is a patois of Marwari and Guzerati.

List of Commanding Officers, Erinpura, from 1846 to 1906

		Communiting Officers, Erinpura, from	1040 10 1900.	AL THE REAL PROPERTY.
Rank.		Name.	From	To
Captain .		W. Anderson	1846	1852
Colonel		J. F. De'W. Hall	1852	1869
Major		W. Carnell	6-12-70	30-3-77
Colonel	1	C. R. Blair	31-3-77	17-3-78
Ditto		W. Carnell	18-3-78	21-9-79
Captain .	LONG TO	A. R. T. McRae	22-9-79	16-10-79
Major		T. Cadell, v.c.	17-10-79	14-11-79
Captain .		A.R. T. McRae	15-11-79	1-1-80
Major		Percy W. Powlett	2-1-80	23-8-80
Ditto .		A. R. T. McRae	24-8-80	31-10-80
Lieutenant-Colone	el .	W. Tweedie	1-11-80	24-7-81
Colonel		G. L. K. Hewett	25-7-81	22-1-89
Do		P. W. Percy Smith	23-1-89	15-6-99
Lieutenant-Colon	el	R. A. Cole	16-6-99	III abb





# List of Medical Officers, Erinpura, 1857 to 1906.

Rank,	Name. From	То
Assistant Surgeon .	. A. Young	1859
Ditto	W. Eddowes	1869
Ditto .	H. D. S. Compigne	1873
	T. F. Hendley	1874
Surgeon Major	Cunningham	
	S. Brereton	
Surgeon · · ·	J. Scully	
Ditto	W. J. Moore	1879
Surgeon-Major . Ditto .	. W. Beatson	•••
	I D Seencer	1881
Ditto ·	. A. Adams	10-9-83
Ditto ·	W. H. Neilson	31-5-89
Surgeon	1-6-80	14-7-89
Senior Hospital Assista	E. Green	31-8-90
Surgeon-Lieutenant	G. L. Duke 1-9-90	23-2-91
Captain	W. H. Neilson	30-10-94
Major · · ·	J. G. Hulbert	15-11-96
Captain	16-11-06	30-5-98
Major	. R. Shore	27-6-01
Captain · ·	. J. L. Marjondans	27-4-02
Lieutenant · ·	W. H. Cayary	8-8-02
Ditto · ·	, R. H. Hagger	21-12-02
Dfite	W. H. Cayaly	27-3-04
Ditto · ·	. A. Murpny	24-5-04
Ditto	H. M. Brown	18-11-04
Captain	H. A. J. Gidney	
Ditto .	E. C. G. Maddock 19-11-04	22-6-05
Lieutenant	. J. D. Jones	22-10-05
Captain	B. B. Paymaster	22-7-06
Ditto	E. C. G. Maddock	* 000

References.

Regimental Records, Erinpura Regiment,
The Rajputana Gazetteer,
Rajputs, by Captain A. H. Bingley.
Tod's Rajasthan.

G. I. C. P. O. No. 3659 R. S. & C. M. O. Raj. -3-5-07-60,