THE REVENUE ADMINISTRATION

REPORT

BRITISH BURMA

FOR

The year 1872-73,

Rangoon : PRINTED AT THE GOVERNMENT PRESS. °

1873.

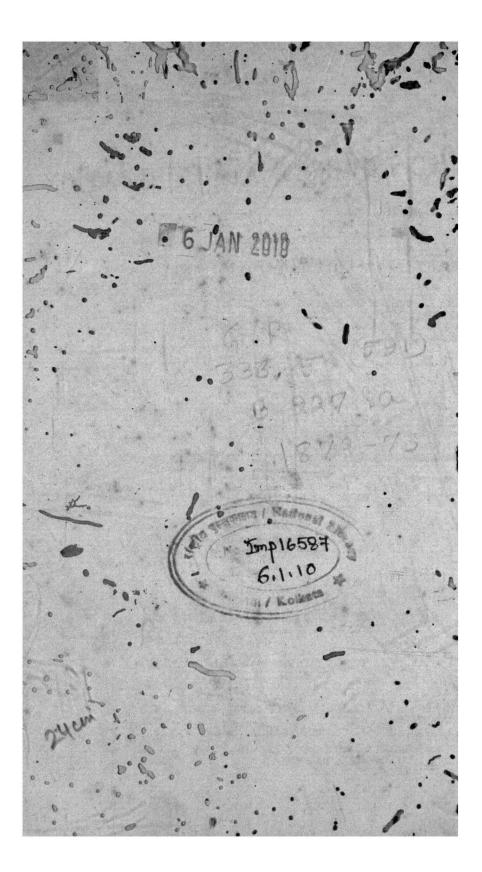


TABLE OF CONTENTS.

CHIEF COMMISSIONER'S RESOLUTION.

and the 2 Parcel Increase in the gross demand of revenue 1 Comparative statement showing details of revenue for past two years satisfactory and prosperous condition of the prevince during past year Percentages of increase in net revenue of each Division over that of previous year Much credit due to District Officers for the expeditious manner in which net revenue of the year has been collected žЬ 6 Officers and submitted to Government British Burma Labour Contract Bill now before the Council Satisfactory increase in area of land under assessment, and in revenue assessed 9 ib.. Table showing area of land under assessment and revenne assessed in each district during last five years 10 Steady increase in cultivated area and in revenue derived therefrom 11 7 4 Season on the whole fairly good. Dengue and cattle diseases 12 interfered with cultivation ib. Increase in area of cultivation resulting from embankments. 13 ib. 122 Schemes for small embankments and petty drains gradually -8 taken up as funds are available vi. 14 Area of land under rice cultivation considerably increased ... 15 26. Quantities of rice available for export during past seven years has increased in greater ratio than area of rice ,16 9 cultivation Area of land left fallow has decreased during the year 17 ib. Area of garden and orchard land increased slightly 18 10 19 Miscellaneous cultivation shows a small decrease 20. Increase in number of persons engaged in hill cultivation, but decrease in estimated area 20 ib. Grants of waste land 21 11 ... Comparative statement showing area of cultivated land .22 under settlement during past two 26. Satisfactory increase in revenue from Capitation Tax in each 13 23district Increase in receipts on account of Land Tax in lieu of Capi-24 ib. tation Tax Increase in receipts from Fishery Tax ... 25 ib. New system of letting fisheries has worked well, and has 26 14 resulted in increased revenue

ii. CONTENTS.		
Con long	1	0
2° 1 - 201 C 1	Fras A	a.
Tecrease in dufy assessed on salt many ctured in (and	an .	
province "	21	14
Very large increase in customs receipts	28	15
Satisfactory increase in Excise revenue simultaneous with		
marked Crease in violent crin.e	29	16
Increase 'sal of Judicial, Postage and Telegraph	0	
stamps	30	ib.
Income Tax	31	ib.
Increase in revenue realized by Forest Department	32	17
Marine receipts		
T-1 - Col	33	16.
Ver, persons imprisoned for non-payment of revenue	34	ib.
Satisfactory decrease in amount of remission applied for	14	18
1 1 C	1000	19
No. 1.—Statement showing several heads of Revenue, gc		20
No. 2Comparative statement amount demand of land		iht
No. 3-Return of Miscellaneous Taxes, &c	0	101
See - C		2.
1	0	

0 0

REPORTS BY COMMISSIONERS.

0

ARAKAN DIVISION.

1.

Statement No. I.						2	1.
- Land Revenue	0 0		•••		Q	3	ib.
Paddy Land						4	ik.
Garden Land						7	3
Land under Misce		ultivation	19	A	3	10	ib.
Toungya cultivatio	on	·				12	4
Grant lands		i.L.				15	5
Total land paying	revenue			•••		18	6
Fisheries		0				22	71
Salt excise duty			····	····		25	8
Forest produce	n				and the start	27	9
House tax	/	9			··· 0.	28	ib:
Capitation tax	· · · · · · · ·	A		·		30	10
Miscellaneous coll	lections				T	-35	11
F -nd total reven	tte	A. Maria				37	12
Commission paid						38	ib.
Remissions						39	13
Collectio. 🚽 💪 ba	lances	2 Come ta				41	14
Statement No. L.	the seal			Tere and		43	ib.
Abkaree	P Durmizin					.44	ib.
Sea Customs	A.L. HALLAN			. Ste Ste Stable		47	. 16
Inland Frontier (50	ih.
Forest timber rev	enues					51	ib.
Fines, forfeitures,	&c.	St. Although		1.57 GRANN	Selle Room	53	17
Unclaimed proper	rty sold	There and the				54	ib.
Fees on Civil and		processes	2010年1月1日	1	C 110	55	ib.
Premium on bills	and gains			A	1. C.	• 56	ib.
Savings from pay	A LOS TRAN			P	•••	57	ib.
Marine receivts	The second		a de la constante de la	States States		-58-	ib.
Miscellaneou	···· chi	and the state	APP - Mandadage		Part Sales	59	20.
Karen Chiefs' tri	bute .	C.	The Yame		•••	60	_ ib.
Postage stans	and the second	Contractor and				61'	19
a particular it.		e Cl					Sec. 1
	A Constanting		The second state	**			B

ü

		1. A. A. A. A.	as y	1. 1			
- 0 - 11 - 1.	CONTENA	ia	Nº U	•]		::: 6	
· · · · · ·	o courrdi		7 6 6	6.		m_{\star}	5
· · · · · · ·	· · · ·	1	1000	1.	a stress	- Contraction of the	
Stand Revil suits, &	F. C II	S.	1. 2	1 -	1	Page.	5
	11)		1. 1. 1. 1.	1	62	19	1.
fincome tax	1	A PARA		and the second		a.200	
* Appendix to Statement No., I		ids	· · · · · · · ·	1	65	21	
Statement No. III. br. Distri	icts	Street and	at loss and		67	ib.	R
Akyab Distri	0 0		···· C	7	68	23 4	>
Worthern Arakan	0		a P	St.	70 *	ib.	
Ramree District					71	24	
Sandoway District		Charles I.	1		72	ib	A COL
Statement No. III-A., by Dis	stricts		and the second		73	25	
. Akyes District	• *			0,	.74	ib.	
Northern Arakan			and the second	00	75	ih	Ser 6
Rannee District				no france	76	26	•
Sandoway District					77	· ib.	
Statement No. IV by District		and a start of the	At Martin		78	ib	(Calify
				and the second	La Contral and the los	28	
Statement No. V by Districts		•••	FERRET		83 .		
A Akyab District	•••		·····································	- d	85	ib.	
Ramree District	States and	tete and			.86	29.	
Sandoway District					87	29	
Statement No. VII			Section of	Read	91	31	
Statement No. VIII by Destr	ricts	· · · · · · · · · · · · · · · · · · ·	1. 1. 1. 1. 1. 1. 1. 1. 1. 1. 1. 1. 1. 1		92	ib.	
Statement No. IX					93 %	· ib. 2	
Statement No. X	and the state	A Agent			94	32_	
* Statement No. XI	Starte Part Starte	and the second	Selection and		95 *	ib	
Statement No. XII		0 0	and the second	1.0	100	ib.	
Statement No. XIII.					107	33	•
Statement No. XIV.					109	ib.	
General remarks	Standard and the stand of the				110	34 .	
No. I.—Comparative statem	ent of amount	at of de	mand of	Land			
and other Imperial Reve			name of	Luncu	and the second	35	0
And other Imperial neve	Emile In Aruk	the	Minalla		A sport and	00	
No. IIReturn of Customs	, Lucise, 11	iver and	anscenu.	neous	A DE REAL	.97	
Taxes in Arakan		***		•••		37	
		^	and the second	Constants	Carl Martin		
		. 1	and the second			1	
	PEGU DIV.	ISIUN.	and the second	the second second	and the second		
Introduction			ALL DATE OF THE OWNER		1	39	
Gross revenue					- 50	ib.	
Increases	and the second	A CARLENCE	and the second		3	ib.	-
					ğ	ib.	
Decreases	a due to mat		and a start	173	5	ib.	
Revenue increase chiefly	y due to cust	oms	A. (*** E.)	15.	6		
Assessments by whom					The second second	40	
Area of land and numb		taxed	1. 200 - Callin		7	ib?	
• Transfer of Kawleeya		A CONTRACTOR			8	ib.	
Myanoung District now	called Henz	ada 🖌	and the second of the		9	ib.	
Season and health	(I)		•	A	10	韵.	
Land under settlement			P	Los Seres	11	41	1 Sector
Totals of land leased an	d not leased				12	42	
Decrease in Rangoon en			•	and the second	13	ið. °	5032
Decrease in Bassein exp					44	ib.	
Statement of settled and					15	ib.	
Statement of settled and					16	43	Ant
				2.0	17	ib.	
. Notice of revenue settle		entitente.	SCARL SPRINGER	a see	18	44	and the
Existing leases, Prome			·	30	10 19	44 ib.	
- Pottas granted under R	evenue Kule	• • • •		a	10	10.	
	A SPECIAL PARTY			•	E. Walt		

COIR .	0	Contraction of the set	-	1 6	ERAPTION OF	
N	CONTEN	O .eri	D.	1.		
A REAL			and and a second	2.	1	
an a contra	1	1. 1		in	a. P	v - ·
1 and	00.1	" (nh)		Collins Street all	1000000000	aye.
lo-wisting pottas en oying exe	mption	13		Contract (1975 - 31 Row P)	Contraction of the	44
Pottas lapsed into tax	"	V		PROPERTY AND A STATE OF THE PARTY OF		45
Fallow land	A CONTRACT OF		a second second	2	22	ib.
Explanation of decrease in H Explanation of decrease in H	Rangoon	• •	City of	2	23	ib.
Explanation of degrages inst	Ionzodo	0	E.C.	a state of the second state of	Sec. Bern	46
Tranatio of dellar l	ind in To	again		States and the second second	STATE OF STREET OF THE	ib.
· Large proportion of fallow la	ina in Da	ssem	Margarette State			and the second second
Effect of embankments on cu	Itivation,	Henzada	•••	A ATTAL OF A DESCRIPTION OF	and the second second second	ib.
Private bunds, etmyo	P 6	· · · · · ·			PRODUCT STOLEN	ib. •
Decrease Li miscellaneous cu	ltivation	and Toun	gyas notic	ed _	28	47
Caused by dengue fever in I		and the ground the			29	ið. :
By Gase of banks in Pron	ne and Th			-	80	48
Decrease in Toungyas due to	Concre	and to For	rest Dena		1000000000	ib.
Secrease in roungyas due of	Juengue		rest Depar			·b.
Gotton, sessamum, and toba		A CONTRACTOR	A State Production		00040525625	 President State State
Sessamum and other oil seed	IS	•••			33	10.
Indigo ···	0		•••		34	ib.
Ganja			and the second second second	?	35 .	49 ° V
THE THE CALE			The second second second	11. 11. 1. 1.	36	49
						ib.
Scrutiny of waste land grant		0	· · · · · · · · · · · · · · · · · · ·		2023 (1.70 S	000000000000000000000000000000000000000
Deputy Commissioner's rem	arks		S. 0.	CONTRACTOR OF A CONTRACTOR	1000	.0.
Under tax			/		89 -	ib.
T T					parties as	
FRUIT TREES-					and the	
" Separate fruit trees o				4	40	ib.
Trees not being private proj			and the second		£1	50
Unfavourable season	ALC: NOT STATE	The state of the state		1	42	ib.
Remarks by Deputy Commis	mioner 1	Respoin		A DESCRIPTION OF STREET, SAVING	43	ib.
Remarks by Deputy Commis	shiuner, 1	Dassein	·····································	a rate of the	10	
PROGRESS-	and it.				No. 15	
	· 9.				14	51
Progress in five years in cult	tivation		••• •	4	44	51
Progress in five years in cult Revenue-	tivation			and a star		
Progress in five years in cult	tivation			and a star		51 ib.
Progress in five years in cult REVENUE			••••	4	45	
Progress in five years in cult REVENUE- ILand Revenue Components of land revenue			/	4	45	ib.
Progress in five years in cult REVENUE- ILand Revenue Components of land revenue IIFisheries		 		···· 4	45 45 46	ih. ib. 52
Progress in five years in cult REVENUE— I.—Land Revenue Components of land revenue II.—Fisheries f Rangaon		····	 		45 45 46 47	ib. ib. 52 ib.
Progress in five years in cult REVENUE- ILand Revenue Components of land revenue IFisheries Kangaon Bassein		··· ···	··· ··· ···	··· 4	45 45 46 47 48	ib. ib. 52 ib. ib.
Progress in five years in cult REVENUE- ILand Revenue Components of land revenue IFisheries Kangaon Bassein Harzada		···· ··· ··· ···			45 45 46 47 48 49	ih. ib. 52 ib. ib. ib. ib.
Progress in five years in cult REVENUE		···· ···· ··· ··· ···		···· 4	45 46 47 48 49 50	ih. ib. 52 ib. ib. ib. ib. ib.
Progress in five years in cult REVENUE		 	····	···· 4	45 46 47 48 49 50	ih. ib. 52 ib. ib. ib. ib.
Progress in five years in cult REVENUE- ILand Revenue Components of land revenue IIFisheries Kangaon Bassein Harzada Frome Thayetnyo		···· ···· ··· ··· ···	···· ··· ··· ···		45 45 46 47 48 49 50 51	ih. ib. 52 ib. ib. ib. ib. 53
Progress in five years in cult REVENUE ILand Revenue Components of land revenue IIFisheries Kangaon Bassein Harzada Frome Thayetmyo IIISalt		···· ··· ··· ··· ··· ···	····		45 45 46 47 48 49 50 51 52	ih. ib. 52 ib. ib. ib. ib. ib. 53 %.
Progress in five years in cult REVENUE ILand Revenue Components of land revenue IIFisheries Kangaon Bassein Harzada Frome Thayetmyo IIISalt IVForèst produce		···· ··· ··· ··· ···	···· ··· ··· ··· ··· ···		45 45 46 47 48 49 50 51 52 53	ih. ib. 52 ib. ib. ib. ib. 53 b. <u>ib.</u> <u>ib.</u> <u>ib.</u> 53
Progress in five years in cult REVENUE— I.—Land Revenue Components of land revenue II.—Fisheries Kangaon Bassein Hd zada Frome Thayetnyo III.—Salt IV.—Forèst produce		···· ···· ··· ··· ··· ··· ···	····		45 45 46 47 48 49 50 51 52 53 53	ih. ib. 52 ib. ib. ib. ib. 53 ib. ib. ib.
Progress in five years in cult REVENUE		···· ··· ··· ··· ··· ···	····		45 45 46 47 48 49 50 51 52 53 53 54 55	ih. ib. 52 ib. ib. ib. ib. 53 ib. ib. ib. ib.
Progress in five years in cult REVENUE		···· ··· ··· ··· ··· ··· ···	···· ··· ··· ··· ··· ···		45 45 46 47 48 49 50 51 52 53 54 53	ih. ib. 52 ib. ib. ib. ib. 53 ib. ib. ib. ib.
Progress in five years in cult REVENUE		···· ··· ··· ··· ··· ···	···· ··· ··· ··· ··· ···		45 45 46 47 48 49 50 51 52 53 54 55 55 56	 ih. ib. 52 ib.
Progress in five years in cult REVENUE		···· ··· ··· ··· ··· ··· ··· ··	···· ··· ··· ··· ··· ··· ··· ···		45 45 46 47 48 49 50 51 52 53 54 55 56 56	ih. ib. 52 ib. ib. ib. ib. ib. ib. ib. ib.
Progress in five years in cult REVENUE— I.—Land Revenue Components of land revenue II.—Fisheries Bassein Harzada Harzada Harzada Harzada Home Thayetnyo III.—Salt V.—Capitation tax &c., Compared with previous yes Rates at which collected Exemption Immigrants		···· ··· ··· ··· ··· ··· ··· ··· ···	···· ··· ··· ··· ··· ··· ··· ··· ··· ·		45 45 46 47 48 49 50 51 52 53 54 55 56 56 57 58	ih. ib. 52 ib. ib. ib. ib. ib. ib. ib. ib.
Progress in five years in cult REVENUE— I.—Land Revenue Components of land revenue II.—Fisheries Bassein Bassein Havzada Ha		···· ··· ··· ··· ··· ··· ··· ··· ··· ·	 districts		45 45 46 47 48 49 50 51 52 53 54 55 56 57 58 59	ih. ib. 52 ib. ib. ib. ib. ib. ib. ib. ib.
Progress in five years in cult REVENUE— I.—Land Revenue Components of land revenue II.—Tisheries Bassein Bassein Hd~zada Hd		···· ···· ··· ··· ··· ··· ··· ··· ···	···· ···· ···· ··· ··· ··· ··· ··· ···		45 45 46 47 48 49 50 51 52 53 54 55 56 58 59 60	ih. ib. 52 ib. ib. ib. ib. ib. ib. ib. ib.
Progress in five years in cult REVENUE— I.—Land Revenue Components of land revenue II.—Tisheries Bassein Bassein Hd~zada Hd		 hayetmyo 	 districts 		45 45 46 47 48 49 50 51 52 53 54 55 56 58 59 60	ih. ib. 52 ib. ib. ib. ib. ib. ib. ib. ib.
Progress in five years in cult REVENUE— I.—Land Revenue Components of land revenue II.—Tisheries Bassein Bassein Hd~zada Hd		 	 districts		45 45 46 47 48 49 50 51 52 53 54 55 56 58 59 60 61	ih. ib. 52 ib. ib. ib. ib. ib. ib. ib. ib.
Progress in five years in cult REVENUE— I.—Land Revenue Components of land revenue II.—Tisheries Bassein Bassein Havzada Ha		···· ···· ··· ··· ··· ··· ··· ··· ···	···· ···· ··· ··· ··· ··· ··· ··· ···		45 45 46 47 48 49 50 51 52 53 54 55 56 58 59 60 61 62	ih. ib. 52 ib. ib. ib. ib. ib. ib. ib. ib.
Progress in five years in cult REVENUE— I.—Land Revenue Components of land revenue II.—Fisheries Bassein Bassein Havzada Ha	a	···· ···· ···· ··· ··· ··· ··· ··· ···	 districts 		45 45 46 47 48 49 50 51 52 53 54 55 56 57 58 59 60 61 62 63	ih. ib. 52 ib. ib. ib. ib. ib. ib. ib. ib.
Progress in five years in cult REVENUE— I.—Land Revenue Components of land revenue II.—Fisheries Bassein Harzada Har		···· ··· ··· ··· ··· ··· ··· ··	 districts 		45 45 46 47 48 49 50 51 52 53 54 55 56 56 59 60 61 62 63 64	ih. ib. 52 ib. ib. ib. ib. ib. ib. ib. ib.
Progress in five years in cult REVENUE— I.—Land Revenue Components of land revenue II.—Fisheries Bassein Bassein Harzada Ha		···· ···· ··· ··· ··· ··· ··· ··· ···	 districts 		45 45 46 47 48 49 50 51 52 53 54 55 56 56 57 58 59 60 61 62 63 64 65	ih. ib. 52 ib. ib. ib. 53 ib. ib. ib. 55 ib. ib. 56 ib. ib. 56 ib. ib. 56 ib. ib. 56 ib. ib. 57 ib. ib. ib. ib. ib. ib. ib. ib.
Progress in five years in cult REVENUE— I.—Land Revenue Components of land revenue II.—Fisheries Bassein Harzada Har		···· ···· ··· ··· ··· ··· ··· ··· ···			45 45 46 47 48 49 50 51 52 53 55 55 55 55 55 55 55 55 55 55 55 55	ih. ib. 52 ib. ib. ib. ib. ib. ib. ib. ib.
Progress in five years in cult REVENUE— I.—Land Revenue Components of land revenue II.—Fisheries Bassein Bassein Harzada Ha		···· ····· ····· ······	····		45 45 46 47 48 49 50 51 52 53 54 55 56 56 57 58 59 60 61 62 63 64 65	ih. ib. 52 ib. ib. ib. 53 ib. ib. ib. 55 ib. ib. 56 ib. ib. 56 ib. ib. 56 ib. ib. 56 ib. ib. 57 ib. ib. ib. ib. ib. ib. ib. ib.
Progress in five years in cult REVENUE ILand Revenue Components of land revenue ITisheries Rangoon Bassein Bassein Hgrada Hgrad		···· ··· ··· ··· ··· ··· ··· ··· ··· ·			45 45 46 47 48 49 50 51 52 53 54 55 56 56 57 58 59 60 61 62 63 64 65	ih. ib. 52 ib. ib. ib. ib. ib. ib. ib. ib.
Progress in five years in cult REVENUE— I.—Land Revenue Components of land revenue II.—Tisheries Bassein Bassein Harzada Ha		···· ···· ···· ···· ···· ···· hayetmyo ···· ···· ···· ··· ··· ··· ··· ··· ··			45 45 46 47 48 49 50 51 52 53 54 55 56 56 57 58 59 60 61 62 63 64 65	ih. ib. 52 ib. ib. ib. ib. ib. ib. ib. ib.

- · · · · · · · · · · · · · · · · · · ·
BO CONTENTS OF STAR
· martin and in the of the second sec
Impressed stymps 66
Decreases, Bassein and Prome 68 ib.
The late Incor Tax 69 ib.
Income compared with that in 1868-69 70 58
Future rate of progress \dots \dots \dots 72 \dots 72 \dots 72 \dots 72 \dots 72 \dots 72 \dots
REMISSIONS, RECEIPTS AND BALANCES-
R'enue not realized 73 39-
Balances due from what districts
Revenue Defaulters-
Number incarcerated for non-payment of tax 76. ib.
EMBEZZLEMENTS-
• Breach of trust by Thoogyees 77 60.
Unfavourable reports made by District Officers on
Thoogyees 78 . ib.
SECURITY OF THOOGYEES-
Security given by them 79 ib.
Security bonds 80 61
Akhonwoons 81 ib. Deputy Commissioners 82 ib.
Office work 83 62 •
Boundary pillars 84 id.
Revenue registers 85 .ib.
Commissioner's Head Assistant and Accountant noticed 86 ib
and other Imperial Revenue in Pegu
No. 11,—Return of Customs, Excise, Timber and Miscella- neous I axes in Pegu
TENASSERIM DIVISION.
Total demand of Imperial revenue
• Remissions ib. ib. • Net revenue ib. ib.
Incidence of taxation ib. ib.
Collections b ib. ib.
Local Funds
Gross rovenue 3 %.
Comparative statement of Imperial revenue for past two years 4 ib.
LAND REVENUE-
Area and revenue of land under assessment 5 68
ZADDY LAND-
Area of cultivated and fallow paddy land, and amount of de- mand thereon 6 69
······································
· · · · · · · · · · · · · · · · · · ·

v vi.	INTENTS OF	- C	1's	1-"
	UNDER RICE CULTIVATION - C C C	10 \$	have	age.
	up li i		10-	ALL TOTAL CALL
	Area and revenze of paddy land O		07	69 70
0 000	Rice cultivation		ib. 8	and the second se
	Amherst District Tayoy do	112	9	ih. 71
C	Mergui do		do	ib.
	Share gyeen do. master	No.	11	72
	Toungoo, de distance		12	. 73 .
	Fallow land o		13	ib. :
* art	An unt One Time Time		1.0	0
GAR	Area and assessment of fand under gardens and orchards		14	0. n
		1		1.6
INC	REASE OF REVENUE 15 DISTRICTS-			
Fine	Amherst	See.	15	行
	Тауоу		ib.	
	Mergui		ib.	75
C.	Shwè-go		ib.	ıB
	Toungoo		ib.	ibe
	Salween	•••	ib.	ib.
Mis	CELLANEOUS CULTIVATION-			
-	Land under cotton, sessamum, tobacco, &c		16	ib
	Increase or decrease accounted for		17	76
Tou	NGYA-			
	Hill cultivation	•••	18	ib.
	Causes of increase in hill cultivation	•••	19	77
LAN	D SETTLEMENT-			and a second
7.1	Area of land under settlement and under annual assessme	ent.	ib.	<i>ib.</i>
	Decrease in area under leise		21	79°
and the second	Grants under the Waste Land Rules		22 ib.	ib. ib.
	A granted for paddy and garden cultivation		23	80
			40	00
CAP	ITATION TAX AND LAND ASSESSMENT IN LIEU-		and and a second	and the second second
	Tax-payers, and revenue from capitation tax		24	ib.
the second second	Increase satisfier Pry,-causes of it	Stan	25	81
	Persons exempted from capitation tax	S. M. P.	26	.82
	Land tax in lieu of capitation tax c		27	ib.
Eist	HERIES-C		-	0
Carrie Share	Fishery revenue		ib.	ib.
e t	Increase and decrease in district?-Amherst		29	83
	Tavoy	12.000	°30	84
	Mergui		031	ib.
ere and	Shwè-gyeen o e		32	ib.
nintan 1	Damming of small streams for the purpose of catching fish		28	\$5
	Toungoo		. 35	iv
SAL	T Excise			C. A.
	Revenue derived from salt locally manufactured		36	86
			Q	23.2.23
	0 0 0			

0

4.1

CONTENTS.	A G	vii
	625 3.1	Fara. aclara
Forest Photo DE]	37 ib
Increase and decrease in districts	A	38 87
CUSTOMS-	· ;	
Sea Custom, revenue	·	39 88 40 ib.* 3
Excise-	and a	+ and.
* Abkaree revenue Change in excise administration, and cause of	f increase	$\begin{array}{ccc} 41 & 89 & \bullet \\ 42 & ib. \end{array}$
STAM s-	in morease	44 10.
Judicial, Postage, and Telegraph Stamps	9.55	43 90
Judicial and Commercial stamps Postage stamps		44 <i>ib</i> . 45 91
Telegraph stamps		46 <i>ib</i> .
INCOME TAX-		*
• Yield showing a decrease		41 10-
KAREN CHIEFS' TRIBUTE-		
Receipts the same as in previous year		48 92
MABINE-	•	
Timperial Marine receipts Causes of increase and decrease in ports	•••	48 <i>ib.</i> 50 93
JUDICIAL RECEIPTS, &c		51 <i>ib.a</i>
MISCELLANEOUS-		F0 04
Decrease in revenue		52 94 53 95
DEFAULTERS-		Charles Constant
Persons imprisoned for non-payment of reven	nue	- 54 <i>ib</i> .
Thoogynees. Commission paid to Thoogynees, &c	Automation and and and	55 96 -
REMISSIONS-		55 50 3
Remissions of revenue		3 56 ib.
Increase and decrease in remissions recomme	ended	57 ib.
SERVICES OF OFFICERS-		
Deputy Commissioners		58 [•] ib.
Assistant Commissioners		59 98
Extra Assistant Commissioners		60 . <i>b</i> .
Akhoonwoons	•••	61 99 •
Head Assistant, Commissioner's Office		62 100 63 <i>ib</i> .
GENERAL REMARKS		64 <i>ib</i> .
No Comparative Statement of Amount	of demand of	
- Land and other Imperial Revenue in		• 102
No. 11.—Return of Customs, Excise, Timber an Jaxes collected in Tenasserim	a priscertaneous	. 105
	· ,= ·	
		• •

RESOLUTION

REVENUE ADMINISTRATION REPORT,

ON THE

BRITISH BURMA;

For 1872-73.

Extract from the Proceedings of the Chief Commissioner, British Burma, in the Revenue Department,-dated Rangoon, the 15th December 1873.

READ-

Commissioners' Reports on the Revenue Administration of their respective Divisions, for the year 1872-73.

• RESOLUTION.—The Imperial revenue assessed throughout, the Increase in the gross demand of revenue. gross gated Rs. 1,46,25,139, or nearly one million and a half sterling, and was

Rs. 19,67,133 in excess of that assessed in the year immediately preceding, and far above the amount realized in any previous year. There was an increase in every branch, with the exception of the Excise duty on home-made Salt, Income Tax, and Miscellaneous; but the collections under these heads fell off to a triffing extent only, and the decrease was due to causes unconnected with the material progress of the province. 2. The chief improvement wax in the Customs receipts;

Comparative statement showing tails of revenue for the past two years. as in 1871-72. The following statement gives the details of the revenue for the last two years, with the porcentage of increase or decrease:

Items of Revenue.		1	nerease in	1872-53	Decre 1872-7	ase in over
Itoms of PSyconus	Demand	Demand	over 187	•12.	187	1-72.
· · · · · · ·	for 1871-72.	for 1872-73	0	3	•	
al 6 0	•		as.	Per-	Rs.	• Per- centage
DI C	•	•				
	Rs.	Rs. •				
1. Land Tasber	24,45,227	35,74,726	1,29,499	3.75		· · · ·
2. Capitation Tax	22,69,543	23,45,685	76,142	3.32		
3. House Tax and Land Assessment	in 🔍					
lieu of Capitation Tax in Towns	1,43,086	1,49,163	6,127	4.28		
4. Fisheries, Sea and Inland	. 6,88,747	7,22,244	33,497	4.86	`	•
5. Salt Excise	55,045	44,662	:		10,383	23.24
	31,61,024	45,86,722	14,25,698	43.88		
The Annual Charles Charles for	9,56,969	10,98,039	1,41,070	14.74		·
8. Stamps	4,06,818	4,22,456	15,638	3.88		
	. 2,40,798	2,82,355	41,557	17.25		· · ·
9. Income Tax	. 66,790	50,298		·	16,492	32.78
0. Marine, including Coast Light Dies.	• 55,660	80,305	24,645	44.27	•••••	2
I. All other items	G 12,90,278	2,72,849	•		17,429	6.38
Under the control of Commissioners	1,17,79,985	1,36,29,504	18,93,873		44,304	•
2. Forest, Revenue including Excise of					a	
Timber	7,72,399	8,27,569	55,170	7.14	•••••	
3. Jail Manufactures	98,933	1,60,876 ©	61,943 e	62.61		
School Fees	6,739	7,190	451	* 6·69		
6 0 0		and the second second		The second		
Total	1,26,58,006	1,46,25,139	20,11,437		44,304	
	S States	•		1		-

BRITISI BURMA, FOR 1872-The spove figures are very satisfactory, and show these factory and pros-condition of the throughout the year. The harvest was Satisfactory and pros-perous condition of the Very good, more land was ander cultivaprovince during the st year. tion, the state of commerce was all that could be desired, and the people were contended. There was no serious inundation nor heavy drought, and the amount of remissions applied for was only Bs. 52,483, against Rs.1,72,885 in the previous year, thus leaving the net revenue at Rs. 1,45,72,656 in the year under report, against Rs. 1,24,85,124 in 1871-72-an increase of Rs. 20,87,535, or 1042, per cent.; the increment in 1871-72 over 1870-71 having been 2 per cent. only. The increase of the net revenue of 1872-73 over that of 1862-63 was 48.16 per cent. From the census taken in August 1872 it appears that the population of the. province is 2,747,148; the amount of revenue realized in the year of review divided over this number gives an incidence of Rs. 5-4-10 per head. Of the revenue under the control of Commissioners, 4. that is to say Land Rent, Capitation Tax Percentages of increase and Land Assessment in lieu thereof, in the net revenue of each Fisheries, Excise duty on home-made Division over that of the previous year. Salt, Sea Customs, Stamps, Excise on Spirits and Drugs, Marine and other miscellaneous items, amounting in the aggregate to Rs. 1,36,29,504 less Rs. 52,483 for remissions, or Rs. 1,35,77,021 net: Arakan yielded Rs. 23,79,016; Pegu Rs. 89,57,973; and Tenasserim Rs. 22.40.032; the improvement over the previous year having been in-63 Arakan ... 19.30 per cent. Pegu ... 19.00 29 Tenasserim 7.54 Almost the whole of the increase in Arakan was from Cus-

toms dues; in Pegu five-sevenths of the increment was from the same source, about another seventh from Land and Capitation Tax, and the balance from Excise, Stamps and Fisheries; whilst in Tenasserim the improvement as equally divided over territorial revenue, Customs, and Excise.

5.

lected.

50

The amount collected on account of the net revenue of the year of report, viz. Rs. 1,45,72,656, Much gredit due to District Officers for the up to the close of the year, was Rs. expeditious manner in 1,36,28,039, or 93.51 per cent., and up which the net revenue of to the 30th June 1873, Re. 1,45,60,098, the year has been color 99.91 per cent., leaving the small

e lance of Rs. 12,558 outstanding on the latter date, of which Rs. 752 were due in Arakan (since collected) and Rs. 11,806 in Pegu. These figures compare very favourably with the realizations a selances in provious years, and much credit is . due to the District Officers for the expeditious manner in which the collections were made.

TION ON THE REVENUE REPORT

Large increase in the receipts of Loo 1 Funds,

- 6. The revenue from Local Funds also showed a large increase, the realizations in 1870-71 having been Rs. 10,60,944; in 1871.72. Rs. 11,84,805; and in the year under.

report Rs. 15,71,803. The latter amount is equal to Rs. 0-9-2 per head of population, thus bringing up the total incidence to Rs. 5-14-0, or 11s. 9d., which although considerably in excess of the incidence in other parts of the Indian Empire, is • "yet far below that in Great Britain, viz. £2-7-3 per head. The Gross Revenue-Imperial and Local-was Rs. 1,61,44,459.

7. ,0 Revenue Bill prepared by a Committee of experienced Officers and submitted to Government.

In July last a Committee of the most experienced Officers of the Administration met in Rangoon for the purpose of considering the revenue laws of the province, with a view to embodying them in one general

Act, and their labours resulted in the preparation of the "British Burma Revenue Bill;" which has been forwarded for the consideration and orders of the Government of India.

British Burma Labour Contract Bill now before the Council.

8. A" "Labour Contract Bill" for the province has also been prepared, and is now before the Legislative . Council of the Supreme Government.

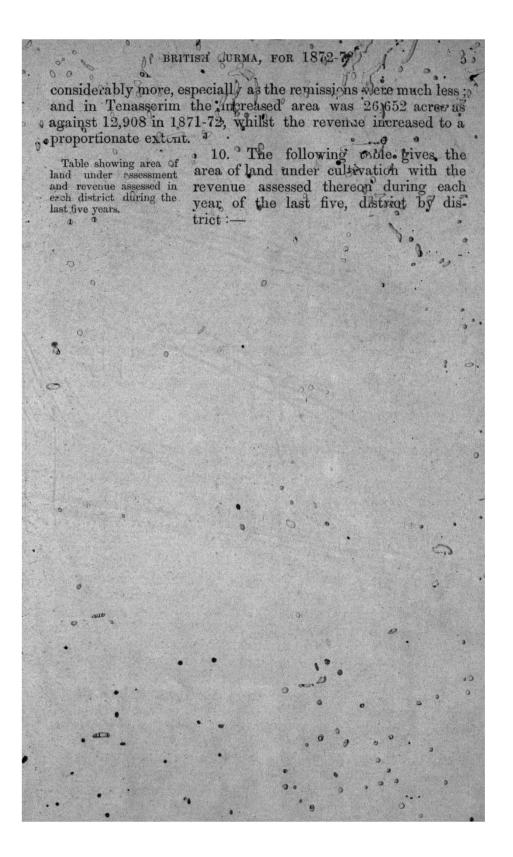
LAND REVENUE.

9. The revenue

Satisfactory increase in the area of land under assessment, and in the revenue assessed.

realized from land under cultivation again showed a satisfactory increase, the assessment in the year of report having been Rs. 35,74,726, against Rs. 34,45,227 in the previous year, a percentage incre-

ment of 3.75; whilst the area increased by 2.78 per cent. There was a considerable increase in the acreage under rice, and in the area of land granted under the Government rules, and a slight increment in the quantity of land cultivated as gardens and orchards; but the miscellaneous and toungya cultivation showed & falling off. The improvement in Arakan, although not equal to that in 1871-72 over the previous year, was yet satisfactory ;'in Pegu the increment in area was slightly below the increase shown in 1871-72, but the assessment was



Dist ricts.	1868	3-69.	Ð . 186	9-70.	1870	· ••	. 18	71-72.	1872	78.
	Área,	Revenue.	Area.	Revenue.	Area.	Revenue.	Area.	R evenue.	Area.	Revenute.
••••	Acres.	Rs,	Acres:	Rs:	Acres.	Rs.	Acres.	Rs.	Acres	Rs.
Akyab .	279,314	5,84,568	284,211	5,45,187 .	286,90	5,51,572	2,89,331	5,56,840	• 294,072	5,67,99
Northern Arakan	1,086	• 609	A225	684	1,233	702	1,260	• 784	1,313	758
Ramree .	85,826	1,17,668	86,007	1,18,355	87,071	1,20,508	96,101	1,36,793	96,808	1,37,670
Sandoway	36,000	48,235	36,618	49,383	36,968	49,898	37,033	50,539 [•]	87,198	51,203
Rangoon	410,171	, 8,10,214	420,106	8,30,168	468,085	9,20,865	498,641	9,65,344	529,314	10015,628
Bassein	222,777	3,60,499	220,214	3,57,694	224,383	3,66,764	233,242	3,81,229	233,998	.8.77
Henzada	@236,906	3,70,411	248,539	3,89,336	260,232	4,06,689	264,721	4,12,222	266,550	4,18,040
Prome	265,379	2,80,480	175,192	2,21,359	184,474	2,29,061	182,106	2,28,139	180,021	2,27,028
Thayetmyo	• Included	in Prome.	95,866	63,215	115,222	69,945	102,807	67,530	98-290	• 64,671
Toungoo •	36,607	32,337	37,290	82,671	85,364	31,949	35,466	. 32,263	86,323	32,855
Shwè-gyeen	72,604	50,692	74,352 .	52,377	80,055	56,030	81,963	87,736	90,692	97,365
Amherst	194,494	8,38,790	204,074	3,58,986	210,151	3,69,075	221,039	8,82,572	231,647	4,03,194 .
Tavoy •	59,012	91,394	60,392	91,879	60,966	91,878	61,604	88,243	63,898	90,226
Nergui	37,312	51,694	38,783	53,503	39,822	54,505	38 9 854	55,•43	42,818	60,279
• Total	1,936,988	30,87,591	1,982,869	31,64,797	2,090,386	33,19,441	2,143,968	34,45 9 2	2,203,539	. 35,74,726

BRITISH EURMA, FOR 1872-7

Steady increase in the cultivated area and in the. evenue derived there from.

11. It will be observed that there has been a steady increase year by year in the total cultivated area and in the revenue derived therefrom, and that the latter has increased in even greater ratio than the

former, the rate per acre in 1868-69 having been Rs. 1-9-5, and in the year of report Rs. 1-9-11. This is not a high rate, but it is supplemented by the duty on the export of rice, the great staple of the country. It is the great object of the administration to make the charges on land as light as pos-Each district, with one or two slight exceptions, sible. shows an improvement in the five years, but some in a much greater degree than others, as will be seen from the following percentages :-

		States The second	Area. per cent.		Revenue. per cent.	
	Akyab	 (increase)	5.27	(increase)	6.35	
•	Northern Arakan	 	20.90	"	24.46	
-	Ramree	 ,,	13.44		17.01	
	Sandoway	 "	3.32	,,,	6.21	
-000	Rangoon	 ,,	29.04	• • ,,	29.05 .	
	Bassein	 "	5.03	"	4.82	
1	Henzada	 ,	12.48	,,	12.85	
	Prome	 ,,	3.03	"	2.56	
	Thayet	 ,	2.53	"	2.30	
	Toungoo	 (decrease)	•78	37	1.54	
	Shwè-gyeen	 (increase)	24.91	"	92.07	
	Amherst	 "	19 10	"	19.03	
	Tavoy	 33	8.27	(decrease)	1.29	
	Mergui •)) •	14:55	(increase)	16.60	

12. The season appears on the whole to have been fairly

Season on the whole fairly good. Dengue and cattle diseases interfered . with cultivation.

good, there having been but little loss from inundation or from drought but dengue prevailed extensively in some districts of the Pegu Division, and in-

terfered with cultivation, whilst cattle disease, which is one of the greatest drawbacks to the development of the agricultural wealth of the province, still existed in various parts of the country.

13. The cultivation in the Henzada District, resulting

Increase in the area of cultivation resulting from embankments.

from the construction of embankments, was during the year of report, under rice 22,498 acres, as gardens' 888 acres, and miscellaneous tillage .568 acres-a

total of 23,954 acres, against 22,628 acres in the previous year, the increase being "due to pottahs falling due to

"revenue, and does not include the land brought under cul-"tivation by lessees in addition to their leaseholds, of which "no account is kept." There are certain small embankments in the Thavet District also which protect 1,350 acres of land according to the returns, but it appears that a much larger area than this is under cultivation owing to such works, most of which have been constructed by the people themselves. During the year two bunds were made by the Government in Thayetmyo, which will render about 1,000 acres more land available, and in several other places in this district similar works are under consideration, since "every acre of land which is rendered culturable will at once "add about two souls to the population of the district, as there " are always plenty of people just beyond the frontier ready " to step in and occupy land as fast as it is made available." In the Amherst District, too, a quantity of land has been brought under cultivation at a small expense by cuttings to .-carry off the surface water and by bunds, and it is intended to reclaim some large areas in the neighbourhood of Moulmein, as a considerable demand for land now exists on the part of the people of that town, numbers of whom find the cultivation of rice more lucrative than their ordinary avocations.

Schemes for small embankments and petty drains are gradually taken up as funds are available.

14. Something has also been effected in other districts with this object. A great deal could be done at a very slight expense, and schemes are gradually taken up and carried out as funds and establishments

are available. It is much to be regretted that the Government as landlord does not set aside a certain portion of the land revenue yearly for the purpose of improving its property by reclaiming and rendering culturable large tracts of good land now waste for the want of petty drains or embankments. District Officers could do a great deal if left to carry out such works by themselves, but when schemes have to be elaborated and detailed, levels and plans prepared, and scales of increase of revenue distinctly laid down as the result of the operation, the matter becomes one of difficulty, as the District Officers are already most of them overworked.

Land under rice cultivation .- The area of land under 15. Area of land under rice o rice crops during the year of report again cultivation has considera showed a considerable increase over that bly increased. of the previous year, the acreage being 1,883,120 and 1,820,727 respectively, and the revenue assessed. in the two years amounted to Rs. 31,19,852 and Rs. 29,90,594 BRITISH BURMA, FOR 1812-75.

-an increase of Rs. 1,29,258; the increase in revenue being 4.35 per cent, and in acreage 3.42 per cent. In the Arakan Division 7,610 acres more were brought under this description of cultivation, yielding Rs. 13,604; in Pegu 34 507 acres, which yielded Rs. 82,472; and in Tenasserim, 20,276 acres, the enhanced revenue being Rs. 33,182. A slight improvement in both revenue and acreage took place in each of the districts of the Arakan Division ; in the Pegu Division the greatest increase was in the Rangoon District, viz. 26,676 acres, and Rs. 76,250 ; whilst in Bassein and Thayet there was a small increment in the area cultivated but a falling off in revenue, and in Renzada and Prome a limited increase under both heads; in Tenasserim a satisfactory increase in both area and revenue took place in each district.

16. With the great demand for rice which exists there is.

Quantities of rice available for export during the past seven years has increased in a greater ratio than the area of rice cultivation has.

no doubt that the quantity of land tilled will still further increase year by year, and if sufficient population could be obtained the supply of grain from this province, with its favourable rainfall, would be practically unlimited. As it is, the quantity of rice available for export has of late years increased in a much greater ratio than the area of land under cultivation, as will. be seen by the following statement :-

	E	Area under		
Years.	Europe, Straits, &c.	Upper Burma.	Total.	rice cultiva- tion.
1866-67 1867-68 1868-69 1869-70 1870-71 1871-72 1872-73	Tons. 248,101 325,913 446,109 329,641 440,001 487,162 720,350	Tons. 21,372 100,465 74,500 75,049 96,307 57,123 26,655	Tons. 269,473 426,378 520,609 404,690 536,308 544,285 747,005	Acres. 1,635,253 1,660,158 1,643,668 1,676,540 1,756,491 1,820,727 1,883,120
17. The Area of land le has decreased du year.	aring the as co	ory decrease	llow showed a in the year u h the precedi 2,914 acres a	nder reviewing one, the

acres respectively. In Arakan there was a small increase instead of a decrease as in the previous year, nearly the whole of which was in the Akyab District. In Pegu the decrease was a considerable, the falling off having taken place in Rangoon of and Henzada, whilst Bassein and Thayet showed a large comparative increment. In Tenasserim the decrease was also considerable, and was altogether in the Amherst District, owing to an extension of cultivation caused by a favourable rice season.

• 18. Garden and orchord land.—There were 123,328 acres. Area of garden and orchord land under this description of cultivaorchard land increased slightly. of land under this description of cultivation in 1872-73, against 120,824 in the preceding year, the revenue for the two

years being Rs. 2,81,834 and Rs. 2,77,875 respectively. Of the increase 127 acres and Rs. 322 were in Arakan, 914 acres and Rs. 900 in Pegu, and 1,412 acres and Rs. 2,737 in Tenasserim. In the latter division there was an increase in each district.

Miscellaneous cultivation shows a small decrease. e 19. Miscellaneous cultivation showed a decrease in both area and revenue, the figures for the last two years being

as follows :--

18

		and the second states of	Acres.	Rs.	
871-72	Ar		82,383	1,13,951	
872-73			76,322	1,08,974	
		* Decrease			
		Decrease	6,061	4,977	

The falling off in Arakan was 204 acres, owing to a rectification of measurements in Akyab and to a curtailment of sugarcane cultivation in Ramree; in Pegu 5,463 acres, chiefly in Henzada and Thayet, the dengue having prevailed badly in the former district, and expsion of the river bank having destroyed a considerable quantity of land in the latter; and in Tenasserim 394 acres, in Amherst, Mergui, and Toungoo, which is accounted for by the cultivators being fully employed with their rice crops, and hence having no time for this kind of tillage.

20. Toungyd.-Fifty-two persons more were employed in

Increase in the number ^c of persons engaged in hik cultivation, but decrease in the estimated area.

revenue assessed. In

toungya or hill cultivation during the year of report than in the previous year, but there was a decrease of 312 acres in the estimated area, and of Rs. 55 in the In Arakan there was a decrease of BRITISH BURMA, FOR 1872-73.

1,650 acres, principally in the Akyab District, owing tocultivators resorting to tillage in the plains. In Pegu each district showed a decrease except Rangoon, but the increase in that district was slight. The falling off was greatest in Prome and Thayet, owing to the dengue fever in the latter and forest operations in the former. In Tenasserim there was an increase in each district, but about two-fifths of the total enhanced area, viz. 5,358 acres, were brought under cultivation in the Salween tracts, where but little low land is available, and another fifth in Mergui, where there is a great extent of hilly ground. It is said that the increase was "due chiefly to the season having been more favourable from a more timely fall of rain than that which occurred in the previous year."

21. Grants under the Waste Lund Rules.-Of the area. granted under these rules, 8,719 acres Grants of waste land. were under assessment in 1872-73, which yielded a revenue of Rs. 9,110; in the previous year the area was 7,672 acres, and the revenue Rs. 7,796. The decrease in the revenue-paying area in Arakan was 268 acres, and in the revenue Rs. 199, owing to one grant in the Akyab District which paid revenue in 1871-72 having been excluded in 1872-73, consequent on its having been resumed. An additional grant came under assessment in the Pegu Division during the year of report, yielding Rs. 687. In the Naf Township of the Akyab District one new grant of 5,779 acres, which had been arranged for some years ago, was made to . Mr. George Bulloch, but in several other parts of that district considerable areas of land which had been granted some time back were resumed, because the conditions of the grants had not been fulfilled. The total area held by grancees in this district is 78,301 acres, of which 40,024 acres are under cultivation, and 5,784 only are as yet liable to payment of revenue, yielding Rs. 6,104. The area of grants made under these rules in Pegu is 80,923 acres, of which but a small proportion is under tillage.

22. Land Settlement.—No settlements were carried out Comparative statement showing the area of cultivated land under settlement during the past two years. tions under the Deputy Commissioner of the Henzada

District. The results of the settlement effected had not been ascertained at the time the annual Revenue Reports were submitted. The following statement shows the area of cultivated land under lease in the several districts of the province during the year of review and that immediately preceding :--

- Distri		D	Area und ⁶ men	er Settle- t° in	• Increase.	Decrease.
`. !		0	1871-72.	1872-73.		
			Acres.	Acres.	Acres.	Acres.
Akyab			75,800	75,532		268
Northern Arakan	•••	•••			• •••	
Ramree	• •	<u>e</u>	54,945	54,638		307
Sandoway			10,384	10,384		
Rangoon		••••	196,072	191,098		4,974
Bassein			65,224	61,901		3,323
Myanoung			195,475	194,425	·	1,050
Prome	•••	••••	154,239	154,222		17
Thayet		•••				
Toungoo	•••		28,695	28,695		9
Shwè-gyeen			10,649	10,435		2 214
Amherst		•••	59,421	58,040	•	1,381
Tavoy			11,575	11,575	And the second	-
Morgui	c , 0	•••	20,166	7,245		12,921
6	Tota	° 1	882,345	<u> </u>	¢	24,455

The decrease in Arakan was but small, that in Rangoon arose from leases having lapsed; that in Bassein from the relinquishment of land which suffered from inundation in 1871; and that in Mergui from the leases of certain land which had been under settlement for five years having expired and not being renewed.

BRITISH BURMA, FOR 1872-73.

, CAPITATION TAX, AND LAND ASSESSMENT IN LAEU.

The revenue derived from the Capitation Tax levied 23. on 575,097 persons in the year of report Satisfactory increase in was Rs. 23,45,685, against Rs. 22,69,534 revenue from Capitation Tax in each district. assessed on 556,035 persons in the pre-

ceding year. The increase was, therefore, 19,062 persons and Rs. 76,142, or 3.45 per cent. and 3.35 per cent. respectivelyan improvement on the increase shown in 1871-72. The incre-. ment in Arakan was 2,176 persons and Rs. 9,804, each district showing a fair improvement; in Pegu 11,356 persons and Rs. 48.631. Rangoon and Thayet showing a large increment, and the other districts a fair average; and in Tenasserim 5,530 persons and Rs. 17,707-a satisfactory increase having taken place in each district.

24. The receipts on account of Land Tax levied in lieu of Capitation Tax in the principal towns Increase in the receipts on account of Land Tax in were Rs. 1,49,163 in 1872-73, and lieu of Capitation Tax. Rs. 1,43,036 in 1871-72—an increase of Rs. 6,127, or 4.28 per cent. The increase in Arakan and Tenasserim was very small, being only Rs. 84 and Rs. 81 respectively; but in Pegu the increment was satisfactory, and was chiefly in the Rangoon District.

FISHERIES.

25.Increase in receipts from Fishery Tax.

The tax on sea and inland fisheries aggregated Rs. 7,22, 244 in the year under review, against Rs. 6,88,747 in that precedingan increase of Rs. 33,497, or 4.86 per

cent., of which Rs. 1,110 was the increment in Arakan, Rs. 22,025 in Pegu, and Rs 10,362 in Tenasserim, the latter division showing the largest comparative improvement. The increase in Arakan is said to be due to "greater attention having been paid to the subject in consequence of orders issued in the course of the year." The fisheries in this division differ very much from those in other parts of the province; there are no lake or tank fisheries, but the revenue is derived from a

tax on nets only. In the Rangoon District the wond and lake fisheries realized Rs. 44,841 in excess of the receipts in the previous year, notwithstanding that 16 fisheries and turtle o banks were not leased, owing to persons being unwilling to take them except at very low prices ; but there was a falling off in the sea fishery tax of upwards of Rs. 7,000, which is attributed to the low prices realized in 1871-72 for gnapee and salt-fish. The tax on sea fisheries in the Bassein District abo decreased, partly due to the fluctuations incident to this kind of fisheries, and partly to the dengue fever. A decrease of Rs. 8,379 occurred in Henzada, owing to the border fishery having been included in the Bassein District collections this year, and to other re-arrangements; in Prome an increase of Rs. 3,134 was realized from enhanced prices for pond fisheries ; • and in Thayetmyo a falling off of Rs. 1,053 in the rent of a fishery dependent on the Irrawaddy. In Tenasserine the increase was equal to 12.67 per cent., and was "due chiefly "to the old system of renting the fisheries annually having been put a stop to during the year, and the new system of leasing all inland fisheries for a term of five years by public auction to the highest bidders above an upset price being introduced."

26. The new system of letting the inland fisheries, New system of letting fisheries has worked well, and has resulted in an increase in the revenue.

described in the 33rd paragraph of the Revenue Report for 1871-72, appears to have worked well during the year of report, and resulted in an enhanced revenue in almost every district in

which such fisheries exist; while by re-leasing little fisheries which interfered with the water-supply of the people, the public generally have at the same time been great gainers.

SALT EXCISE.

The revenue under this head showed a considerable 27. Decrease in duty assess- , decrease in the year of report, the assessed on salt manufactured ment having been Rs. 44,662, against in the province. Rs. 55,045 in 1871-72. Contrary to the preceding year there was a large falling off in Arakan, chiefly in the Ramree District, owing to the small demand which existed for the product in Bassein and Rangoon through the large importations of salt from Europe. In Pegu also there was a decrease to the extent of 31 per cent., which was divided pretty equally between the Rangoon and Bassein Districts, BRITISH BURMA, FOR 1879-73.

and was due to the falling off in the sea-fisheries, the salt of local manufacture being now used principally in the preparation of ngapee. In Tenasserim, however, owing to an improved demand, there was an increase in revenue against a decrease in the preceding year. This has now become a very fluctuating item of revenue, and will no doubt be considerably affected year by year. But what is lost in the local excise is gained in the duty on importation of foreign salt, and the fluctuations are therefore unimportant from a revenue point of view. Pegu and Upper Burma are at present regularly supplied with foreign salt, and although the requirements of Arakan and Tenasserim are still met by the local manufacture, yet it is probable that ere long the foreign product will successfully compete with it in the ports of Akyab and Moulmein.

CUSTOMS.

28. The receipts on account of duty, fines, and confisca-Very large increase in tions during the year of review reached the customs receipts. the satisfactory total of Rs. 45,86,722, which is by far the largest amount ever collected in any one year in the Customs Department. In 1871-72 the realizations aggregated Rs. 31,61,024, so that the increase was Rs. 14,25,698, or 43.83 per cent. There was an improvement in each division, that in Pegu being the most important, and that in Tenasserim the least. The collections at Akyab were Rs. 8,82,385, against Rs. 5,27,566 in 1871-72, the increase being Rs. 3,54,819, due almost entirely to the increased shipments of rice to Europe. In Rangoon, where there were largely enhanced receipts from rice and the duty on direct imports from Europe also increased considerably, the collections aggregated Rs. 29,28,972, being Rs. 9,19,893 in excess of those in the previous year. At Bassein the total realizations were Rs. 3,92,274, against Rs. 2,88,798 in the year preceding-an increase of Rs. 1,03,476, due chiefly to an increased export of rice, the import of salt having also The Customs receipts in Moulmein were increased. Rs. 3,54,752, being Rs. 49,027 above the amount realized in 1871-72, which was due to increased imports of spirituous liquors and other goods. At Tavoy the increase was Rs. 5,719, whilst at Mergui there was a decrease of Rs. 3,236. Trade throughout the province was in a satisfactory.state during the year. A separate and detailed Heport on Trade and Customs has been submitted.

Excise.

Satisfactory increase in Excise revenue simulta-neous with a marked de-crease in violent crime.

46

29.

The gross amount of demand under this head as tory increase in Imperial revenue during 1872-73 was Rs. 10,98,039, which shows the very satisfactory improvement of Rs. 1,41,070, or 14.74 over the preceding year. An

increase took place in each division-Arakan, Rs. 4,368, Pegu Rs. 87,422, and Tenasserim Rs. 49,280, the latter being by far the largest comparatively. The increase chas been general in all the principal districts of the province, except Thayet, and tends to show that the new system introduced under Act X of 1871 has worked satisfactorily. A detailed report on the working of the Excise Department has been separately submitted to the Government of India. It is satisfactory to note that this increase of excise revenue has been simultaneous with a very remarkable decrease in serious crime, which is a strong refutation of the -theories on the subject which are prevalent among those who give only a superficial consideration to the real working of the excise system. The new excise system in Burma has simply produced organization and control, where before, under the farming system, everything was left to chance.

STAMPS.

30. The sales of all description of stamps increased to a considerable extent in the year of report Increase in the sales as compared with the previous year, of Judicial Postage and Telegraph stamps. • the revenue being Rs. 7,04,811 and Rs. 6,47,616 respectively. Each division showed an increase ; that in Arakan being upwards of 10 per cent., principally in Judicial stamps. In Pegu the increase was about 11 per cent., and the largest proportion was in Postage and Telegraph stamps, although both Judicial and Impressed stamps showed There was a decrease of nearly 2 per cent. in a fair increase. the revenue derived from Judicial and Commercial stamps in the Tenasserim Division, chiefly due to a diminution in litigation, but an increase of over 13 per cent. in the revenue from Postage and Telegraph stamps.

INCOME TAX.

In consequence of the minimum rate of income liable 31. to assessment having been raised from Income Tax. a Rs. 7,50 to Rs. 1,000, there was a decrease throughout the province in the revenue under this head, BRITISH SURMA, FOR 1872-78.

the amount collected being Rs. 50,298, against Rs. 66,790 in 1871-72. This tax was abolished on the 31st March 1873.

FORESTS.

The revenue realized by the Forest Department during 32.

Increase in the revenue realized by the Forest Department.

per cent.

the year of . report was Rs. 8,27,569, against Rs. 7,72,399 in the previous year, and Rs. 8,18,124 in 1870-71. The increase was therefore Rs. 55,170, or 7:14

MISCELLANEOUS.

Marine receipts.

Jai manufactures.

33. The Marine receipts, including Coast Light Dues, increased by Rs. 24,645 owing to the great development of the sea-borne trade. In the Jail Department there was also an increase, the receipts in 1871-72 having

been Rs. 98,933, and in the year of report Rs. 1,60,876, due to a larger outturn of work by the Manufacturing Department; a slight increment of Rs. 451 was realized as School Fees; Fines, &c., increased by Rs. 10,500, and Forest Produce by Rs. 1,700; whilst Unclaimed Property Sold decreased by Rs. 2,001; Fees on Civil and Criminal Processes by Rs. 359; Premiums on Bills by Rs. 80; Savings from Pay by Rs. 965; and All other items by Rs. 26,224. These are all fluctuating items of revenue, and call for no special remarks.

DEFAULTERS.

As in 1871-72 no persons were imprisoned for non-pay-34.ment of revenue in Akyab, nor in Very few persons im-Northern Arakan. In Ramree 33 young . prisoned for non-payment of revenue. men were in jail for less than one month for default of payment of capitation tax, and in Sandoway one

person only was sent to prison for a like period. No imprisonments took place in Rangoon, Myanoung or Prome, but three were confined in jail in Bassein, two of whom were released within a month and the third within three months; and two in Thayetmyo, both of whom were released within a month. The defaulters in Tenasserim were, in Amherst eight, of whom two were imprisoned for less than a month, five for less than two months, and one for 78 days; and in Tavoy thirteen, for nonpayment of capitation tax,—the whole of whom were released within one month. No persons were imprisoned in the Shwè-Toungoo, Mergui, and Salween Districts. gveen, These

3

figures compare very favourably with those of the preceding year, and having regard to the large revenue raised from a small population, show very remarkable results, and afford clear proof that though the incidence of taxation per head is so much higher in Burma than in India, the general prosperity of the country is such that it is paid without difficulty or demur, and that it is raised in a manner which calls forth no opposition from the people. The whole of the Land Revenue and Capitation Tax is collected direct from the people by the Thoogyees, or revenue collectors. Each Thoogyee has a regular circle of collection, and is paid by a commission of 10 per cent. on all sums up to Rs. 6,000, and 5 per cent. on all sums above that. It is to be feared that as a rule the Thoogyees are not a very scrupulous or hardworking set of men, and their supervision throws much work on to the shoulders of the more active Deputy Commissioners; still, they do manage to collect a large revenue without any dissatisfaction to the people, and they take the place practically of the Zemindars' Naibs and Gomasthas in Bengal, with about the same amount of honesty and keenness for their employers' interest.

REMISSIONS.

province, the applications for remissions

The season having been favourable throughout the 35.

Satisfactory decrease in the amount of remission applied for.

of Land Tax were for a comparatively small sum, viz. Rs. 24,681, against Rs. 1,54,278 in the previous year. Under other heads, too, there was a decrease, except Excise, which increased from Rs. 67 to Rs. 12,890. Of the latter sum Rs. 10,410 was the amount of remissions in the Amherst and Shwè-gyeen Districts of the Tenasserim Division "consequent on the re-sale of certain "spirit licenses surrendered under the provisions of the Excise "Act. The cause of these surrenders arose from the fact of the "wild speculation of certain bidders who had no previous know-"ledge of the real value of out-stills." The aggregate of remissions applied for, viz. Rs. 52,483, has been sanctioned by the Chief Commissioner under the authority of letter No. 1169, dated the 15th February 1872, from the Financial Department of the Government of India.

By order of the Chief Commissioner,

RANGOON, H. T. DUNCAN, Major, The 15th December 1873. 1. Officiating Secretary.

	· · · · · · · · · · · · · · · · · · ·	1 1	672-73.	•			
		•				T. Contractor	•
•	Items of Revenue.		Demand for 1870-71.	Demand for 187772.	Demand for 1872-73.	Increase in 1872-73 over 1871- 72,	Dec rease in 1872-73 over 1871- 72.
	6			•	•	· · · · · ·	•
			Rs.	Rs.	Rs.	Rs.	ns.
ı.	Land	••	33,19441	34,45,227	35,74,726	1,29,499	
2.	Capitation Tax		22,11,054	22,69,543	23,45,685	76,142	
8.	House Tax and Land Assessment in lie	ù.			and the second		•
	of Capitation Tax in Towns	••	1,35,933	1,43,036	1,49,163	6,127	
4.	Fisheries, Sea and Inland	••	6,60,846	6,88,747	7,22,244	38,497	•
5.	Salt Excise	•••	51,437	55,045	• 44,662		10,383
6.	Customs	••	28,48,030	31,61,024	45,86,722	14,25,698	••
7.	Excise on Spirits, Opium, &c.	•••	9,87,811	9,56,969	10,98,039	1,41,070	
	Revenue and Judicial	•••	4,73,672	4,06,818	4,22,456	15,638	• ••
8.	Stamps. Postage and Telegraph	•••	2,06,018	2,40,798	2,82,355	41,557	•
9.	Income Taxe		2,12,293	66,790	50,298		16,492
10.	Marine, including Coast Light Dues		55,845	55,660	• 80,305	24,645	• ••
11 .	All other Items		2,20,096	2,90,278	2,72,849		17,429
	Under the control of Commissioners		1,13,82,476	1,17,79,985	1,36,29,504	18,93,873	44,304
2.	Corest Revenue, including Excise o	n		•			
	Timber		8,18,124	7,72,399	8,27,569	55,170	• ••
13.	Jail Manufactures • •		1,15,128	98,933	1,60,876	61,943	
14.	School Fees	1	4,93	6,739	7,190	451	
1	一方の中心				•		
	Tota	1	1 00 00 685		1,46,25,129	20,11,437	44,304

	T	2	3	4	5	6^	7	8	9	10	11	. 12	13.	¹⁴	Q5	16. •	17
		Area of paddy land on which revenus is payable.	Amount of assessment on paddy land on which reve-, nue is payable.	Arda of garden and orchard land on which revenue is payable.	Amount of assessment on garden and orchard land on which revenue is payable.	Area of miscellaneous cultiva- tion on which revenue is payable.	Arnount of assessment on mis- , cellaneous cultivation,	Tourngya or hill cultivation on which revouue is payable.	Estimated area of toungya cul- vation at two acres to each cultivator.	Amount of assessment on hill curviDation.	Area of land granted under Government rules, and paying revenue.	Amount of revenue demand on such land granted under Government rules.	Total area of land cultivation on which revenue is paya- ble.	Togal assessment on land.	In Number of persons of every kind assessed for capitation tax.	Amount of demand from such persons a sessed	Number of lots or houses, &c., assessed on for tax in lieu of capitation.
Aral	an . { 1871-72 1872-73 Increase Decrease	Acres. 359,265 366,875 7,610	Rs. 6,59,694 6,73,298 13,604	Acres. 25,613 25,791 178 	Rs. 48,558 48,880 322 	Acres. 12,008 11,004 204		No. of cultiva- tors. 7,642 7,025 617	Acres. 19,958 18,308 1,650	Rs. 8,809 8,085 724	Acres. 6,881 6,613 	Rs. 7,401 7,202 199	Aces. 423,725 429,391 5,666 	Rs. 7,44,906 7,57,584 12,678	No. of per- sons. 111,075 113,251 2,176 •	F.s. 4,46,459 4,56,203 9,804	No. of houses. 4,646 4,512 134
◦ ,Peg	1 { 1871-72 1872-73 Increase Decrease	1,125,092 1,159,599 34,507	18,22,811 19,05,283 82,472	46,825 47,739 914	1,25,213 1,26,113 900 	61,975 56,512 5,463	82,628 78,532 4,096	23,417 21,407 2,010	46,834 42,814 4,020	23,417 21,407 2,010	791 2,106 1,315	395 1,908 1,513 	1,281,517 1,308,770 27,253 	20,54,464 21,33,243 78,779	332,517 343,873 11,356 	14,21,778 14,69,809 48,631	18,309 20,807 2,501
Tens		336,370 356,646 20,276 	5,08,089 5,41,271 33,182 	48,386 49,798 1,412 	1,04,104 1,06,841 2,737	8,400 8,006 	10,879 10,323 556	22,785 25,464 2,679	45,570 50,928 5,358	22,785 25,464 2,679	::::	:::::	438,726 465,378 26,652 	6,45,857 6,83,899 38,042 	112,443 117,978 5,530	4,01,906 4,19,613 17,707	• 1,980 2,085
Grat Tota	d { 1871-72 1 { 1872-73 Increase Decrease	1,820,727 1,883,120 62,893	29,90,594 31,19,852 1,29,259	120,824 123,328 2,504	2,81,834	82,383 76,322 6,061	1,13,951 1,08,974 4,977	58,844 55,896 52	112,362 112,050 312	55,011 54,956 55	7,672 8,719 1,047 	7,796 9,110 1,314 	2,1 ⁹ 3,968 2,2(3,539 9,571	34,45,227 35,74,726 1,29,499	556,035 575,097 19,062	22,69,543 23,45,685 76,172	24,935 27,405 2,470

1 other Transmint Day 37 7 1 017 and the second 7 0

	1	18	19	20	21	22	23	24	.25	26	27	28	29	30	31	32
	DIVISION.	Amount derrond from such lotsor houses, &c.	Fisherics, sea, river, lake, or pond.	Salt excise duty.	Sea Customs, including fines, confiscations, &c.	• Excise, including net profit on sale of opium.	Stamps of all kinds.	Income tax.	Marine receipts, including Coast Light Dues.	Miscellaneous collections; vide Statement No. 111.	Grand, total of revenue de- mand,	Amount of commission paid to Theogyees on collection of revenue.	Amount of revenue recom- mended for remission.	Amount of revenue demand actually realized up toclose of the year.	Amount of revenue demant actually realized up to 30th Jury 1873.	Balance of revolue demand due on 30th June, exclusive of remissions recommended in column 20.
		Rs.	Rs.	Rs.	Rs.	Rs.	Rs.	Rs.	Rs.	Rs.	Rs.	Rs.	Rs.	Rs.	Rs.	Rs.
Araka	a \dots $\begin{cases} 1871-72 & \dots \\ 1872-73 & \dots \\ Increase & \dots \\ Decrease & \dots \end{cases}$	13,039 13,123 84 	11,446 12,556 1,110	12,930 8,551 4,379	5,27,566 8,82,385 3,54,819	1,28,083 1,32,451 4,368	61,619 68,288 6,669	11,893 8,620 3,273	2,327 1,618 	38,012 44,156 6,144 	19,98,280 23,85,595 3,87,315 	1,11,478 1,13,304 1,826 	4,712 6,579 1,867	19,28,297 21,07,334 1,79,037	19,92,285 23,78,264 3,85,979	1,283 752 531
Pegu	6871-72 1872-73 Increase Decrease	1,20,925 1,20,887 5,962	5,76,382 5,98,407 22,025	32,132 22,110 10,022	23,01,877 33,21,246 10,19,369	5,19,705 6,07,127 87,422 	4,42,231 4,90,664 48,433 	41,253 31,976 9,277	39,225 64,122 24,697	1,22,941 1,19,658 3,283	* 76,72,313 89,85,249 13,12,936	2,88,758 8,108	1,41,756 27,276 1,14,480	70,65,072 84,86,280 14,21,208	\$5,09,747 89,46,167 14,36,780	20,810 11,806 9,004
Teres	erim $\begin{cases} 1871-72 & \\ 1872-73 & \\ Increase & \\ Decrease & \end{cases}$	9,072 9,153 81 	1,00,919 1,11,281 10,362	9,983 14,001 4,018 	3,31,581 3,83,091 51,510	3,09,181 3,58,461 49,280	1,43,766 1,45,859 2,093	13,644 9,702 8,942		1,29,325 1,09,035 20,290	21,09,342 22,58,660 15,947	98,656 99,011 355	26,417 18,628 7,789	18,94,812 20,38,790 1,43,978	20,82,482 22,40,032 1,55550	443 :: 443
Gran Teta	d {1871-72 1872-73 Increase Decrease	1,43,036 1,49,163 6,127	6,88,747 7,22,244 33,497	55,045 44, 2 10,383	31,61,024 45,86,722 14,25,698	9,56,969 10,98,039 1,41,070	6,47,616 7,04,811 57,195	66,790 50,298 16,492	55,660 80,805 24,645	2,90,278 2,72,849 • 14,429	1,17,79,935 1,36,29,504 18,49,569	5,01,073	1,72,885 52,483 1,20,402	1,08,88,181 1,26,32,404 17,44,223	1,15,84,514 1,35,64,403 19,79,949	22,5?6 12,558 9,978

	RESOLUTION ON REVENU III.—Return of Miscellaneo British Burma for the year 1 Comparative Statement No. II.	us Taxes co 872-73, bei	llected in	the Prov	ince of 26 of
Number.	Items of Revenue.	• •	Arakan Mivi. 7 sion.	sion. Tenasserian Division:	Total, British Burma.
2	Fines and Forfeitures, &c.	•(1871-72 • (1872-73 •	Rs: R 18,729 1,12, 24,546 1,10,	294 27,681	Rs. 1,58,704 1,69,204
2	Forest Produce 00	(1871-72		421 14,306 350 16,718	18,429 20,129
3	"Unclaimed Property Sold	·· (1871-72		496 1,382 524 1,875	9,284 7,283
4	Fees on Civil and Criminal Processes	• (1871-72 (1872-73		055. 409 781 199	3,353
5	Premium on Bills	·· (1871-72 ··	::	169 84 69 104	258 173
6	Savings from Pay of Establishment	·· (1871-72		727 418 • 751	 2,218 1,253

1872-73 (1871-72) (1872-73

(1871-72)

... (1871-72) 1872-73

10,906 15,208

38,012 44,156

1,779

1,22,941 1,19,658

-

No. IVSto	atement showin	g Revenue	Remissions	recommended	for
2. *			fractions).		

Total

	Taxes.	G .	•	a. Arakan.	Pegu.	Tenassorim.	Total, British Burma.
and the second	Land Rever	uue.					the second
Inundation Drought Other causes	: ::		e :	1,144 752	8,378	461 1,660 1,920	11,124 5,038 8,519
		Total Land	Revenue	1,896	18,744	4,041	24,681
Capitation tax Land assessment i Fisherie, aca and Zncome tax Salt tax Excise Miscellaneous	in towns in li inland 	eu of canitat	tion :: 	2,514 1,810 	1,471 433 	3,270 74 40 729 10,455 18	10,250 3,364 473 729 40 12,890 56
			Total	6,579	° 27,276	18,628	52,483

By order of the Chief Commissioner,

RANHOON, The 15th December 1873.

00

Karen Chiefs' tribute

All other items

.

7

8

H. T. DUNCAN, Major, Officiating Secretary

2,977 2,977

82,016 51,992

1,29,325 1,09,035

2,977 2,977

94,701 68,477

2,90,278 2,72,849

REPORT

THE REVENUE ADMINISTRATION

ON

BRITISH BURMA

FOR

The year 1872.73

ARAKAN DIVISION.

From the Commissioner of the Arakan Division, to the Officiating Secretary to the Chief Commissioner, British Burma,—No. 53, dated Akyab, the 27th August 1873.

I HAVE the honor to submit, for the information of the Chief Commissioner of British Burma, my Revenue Report of the Arakan Division for the year 1872-73, with returns Nos. I to XIV.

2. This statement is a comparative return showing the Statement No. I. amount of demand of the Imperial revenue of the several districts for the years 1871-72 and 1872-73.

4. The statement given below exhibits the area of paddy Columns 2 and 3—Pad. dy Land. years :-

		and the second second second second	Contraction of the second second		
	-	1871-72.	1872-73.	Increase.	Decrease.
	•	Acres.	Acres.	Acres.	Acres.
kyab•	• • •	252,392	258,758	6,366	
orthern Arakan	•	-37 -80,324	37 81,142		
amree andoway		26,512	26,938	426	•
	Total	359,265	366,875	7,610	
	• Reve	nye Dema	nd.	a the second	-
		1871-72.	1872-73.	Increase.	Decrease.
Walter Barris Street	PARTY PARTY AND		A REAL PROPERTY OF A REAL PROPERTY OF		
		Rs	Re	R	Rs
kvab		Rs. 5,01,966	Rs. 5,13,920	Rs. 11,954	Rs.
orthern Arakan		5,01,966 27	5,13,920 27	11,954	
orthern Arakan amree	···· ···	5,01,966 27 1,19,326	5,13,920 27 1,20,360	11,954 1,034	*
orthern Arakan amree		5,01,966 27	5,13,920 27	11,954	•
kyab orthern Arakan tamree andoway	···· ···	5,01,966 27 1,19,326	5,13,920 27 1,20,360	11,954 1,034	*

showing a total increase of 13,604 acres in the area, and of Rs. 13,604 (£1,360) in the revenue demand during the year of report, which it is hoped will be considered satisfactory. 5. The above includes land left fallow, which pays revenue at the rate of two annas per acre.

	Aky			Northern. Arakan.		Ramree.		oway.	F. Total.	
	Acres.	Rs.	Acres.	Rs.	Acres.	Rs.	Acres.	Rs.	Acres.	Rs.
1871-72. Total exhibited Deduct left fallow	252,392 842	5.01,966 195	37 	27	80,324 902	2,19,326 113	e ^{26,512} 782	89,375 98	359,265 2,526	6,59,694 316
Actually under cultivation	251,550	ي. 5,01,861	81.	27	79,422	1,19,213	25,730	38,277	\$ 356,739	6,59,378
1872-73. Total exhibited Deduct left fallow	258,758 1,168	5,13,920 146		27	81,142 872	1,20,360		38,991, 102	366,875 2,862	6,73,298 851
Actually under culti-	257,590	5,18,774	87	27	80,270	1,20,251	26,116	38,889	364,013	6,72,94
Increase Decrease	6,040	11,913 	1.4		848 	1,038	-386	612	7,274	13,56

BRITISH, BURMA, 1872-73.

7. The increase of 7,274 acres in the area of land under paddy cultivation in the year, vielding a revenue of Rs. 13,563 (£1,365), is very satisfactory.

8. The area of garden land taxed, and the amount of Columns 4 and 5-Gar, demand thereon for the past two years, is exhibited below :---

Area of Garden Land.

		H H	1871-72.	1872-73.	Increase.	Decrease
a second and			Acres.	Acres. •	Acres.	Acres.
Akyab			17,324	17,396	- 72	Shi to the start of
Northern Arakan			•40	38		• 2
Ramree	and a line of		5,313	5,386	73	
Sandoway			2,936	2,971	35	
	Total		25,613	25,791	178	

Revenue Demand. .

		1871-72.	1972-73.	Increase.	Decrease.
Akyab		Rs. 35,612	Rs. 35,756	Rs. 144	Rs.
Northern Arakan		80	76 8,134	 124	4
Ramree Sandoway		8,010	4,914	58	
- All and a state of the state	Total .	48,558	48,880	322	
and the second	£.	4,855	• 4,888	32	

9. In the whole division an increase is shown of 178 acres with a revenue demand of Rs. 322 (£32).

10. The table given below shows the area of land under Columns 6 and 7-Land under Miscellaneous Cultivation. 10. The table given below shows the area of land under miscellaneous cultivation, and the amount of revenue demand on the same for the years 1871-72 and 1872-73 :--

Area of Miscellaneous Cultivation.

		•	•	1871-72.	1872-73.	Increase.	Decrease
Akyab Northern Ramree Sandoway	Aralan		::•::	Acres. 4,242 23 3,967 3,776	Acces. 4,163 24 3,727 8,880	Acres. 1 104	Acres. 79 230
		Total	•••	12,008	11,804		204

enue Dema		ATTACHED IN A REPORT AND TRACK OF DRAFT	The second second
1		Increase.	Decrease
Rs. 8,661 47 5,857 5,924	Rsf. 8,480 48 5,514 6,077	Rs. 0 0 1 6153	Rs. 136 343
20,444	20,119		0 325
	Rs. ⁶ 8,661 47 5,857 5,924	Rs.° Rs.° 8,661 8,480 47 48 5,857 5,514 5,924 6,077	Rs.° Rs.° Rs.° 8,661 8,480 47 48 6 5,857 5,514 5,924 6,077 153

11. From the above it will be noted that there has been a contraction in the area under cultivation of 204 approximate a consequent falling off in the revenue demand of Rs. 325 The decrease in the Akyab District is attributed to (£32). rectification of measurements, that in the Ramree District principally to a curtailment of the sugarcane cultivation, consequent on the fall in the price of sugar in the Akyab market.

The following table exhibits the extent of cultivation 12. of toungyas, and the amount of revenue Colums 8 to 11demand thereon, during the past two Toungya Cultivation. years :---

		() e	1871-72.	1872-73.	Increase.	Decrease.
Akyab Northern Arakan Ramree Sando yay	e • • •	: : :	Number. 3,919 580 2,278 865	Number. 3,341 607 2,278 799	Number. 	Number. 578 66
	Total		7,642	7,025		617

Toungya Cultivators.

- 21	100	0	n	
A	1	0	u	•

a final second	e e	1871-72.	1872-73.	Increase.	Decrease
Akyab Northern Arakan Ramree Sandoway	· · · · · · · · · · · · · · · · · · ·	Acres. 9,321 1,160 5,668 3,809	Acres. 7,971 1,214 5,714 3,409	Acres. ⁶ 54 46	Acres. 1,350 6 400
alta arrente at	Tfal	19,958	18,308 *		1,650

· · · .] . • e		Reve	enue Dema	nd.		
U.S. Salara			1871-72.	1872-73.	Increase.	Decrease.
	-		Rs.	Rs. •	Rs.	Rs.
kyab Jorthern Arakan Jamree andoway	••• ••• •••		4,289 580 2,556 1,384	3,663 607 2,564 1,251	27	626 133
	Total	•••	8,809	8,085		724
and the second sec	£		880	808	•	. 72

13. The chief decrease in toungya cultivation is in the Akyab District, and attributed by Lieutenant-Colonel Davies to cultivators resorting to field cultivation, —a desirable result.

14. The subjoined tabular statement shows more in detail the area of this description of cultivation. It is to be noted that the measured area is exhibited separately from that which is estimated, calculating at two acres for each toungya cutter according to the Revenue Rules :---

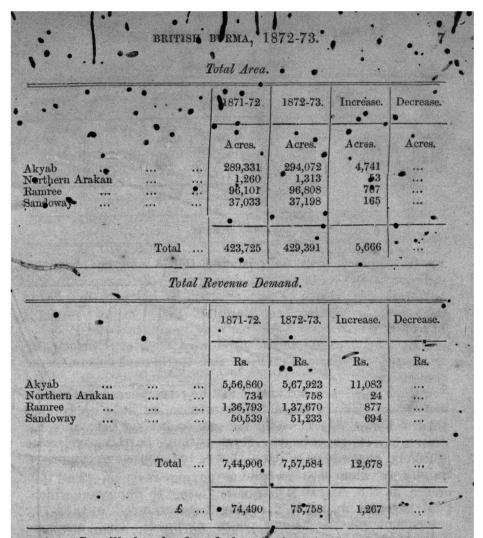
N.	Ak	yab.	Nort Aral		Ram	ree.	Sando	oway.	Tot	al.
1871-72.	Acres.	Rs.	Acres.	•Rs.	Acres.	Rs,	Acres.	Rs.	Acres.	. Rs.
Estimated at 2 annas per cutter Measured	7,838 1,483	8,919 370	1,160	580	4,55 1,112	2,278 278	1,730 2,079	865 519	15,284 4,674	7,642 1,167
Total exhibited	9,321	4,289	1,160	580	5,668	2,556	3,809	1,384	19,953	8,809
£.		428		58		255	1	138		880
1872-73		and the second s	Sec. 1		•	Salar La	-	-		
Estimated at 2 annas per cutter Measured	6,682 1,289	3,341 322	1,214	607 	4,544 1,170	2,272 292	1,598 1,811	799 452	. 14,038 4,270	7,019 1,066
Total exhibited	7,971	• 3,663	• 1,214	607	5,714	2,584	3,409	1,251	18,308	8,085
£		366	1	60		• \$56		125		808

15. The statement given below shows the area of grant lands paying revenue, and the amount of the demand on the same, during the years 1871-72 and 1.72-73 :--

	Area	of Grant	Land.	·	
		1871-19.	. 1872-73.	Increase.	Decrease.
kyab •	• • • • • • • • • • • • • • • • • • • •	Acres. 6,052	Acres. 5,784	Acres.	Acres. 268
Northern Arakan Ramree andoway	 	 829 		e	
i.	Total	6,881	° 6,613		
			The state of the s		a series of the series of the
•	Reve	enue D ema	nd.		
C	Reve	enue Dema 1891-72.	nd.	Increase.	Decrease
	Reve	1		Increase. Rs.	Decrease Rs.
Ákyab		18971-72.	1872-73.		- The second
Akyab		1891-72. Rs. 6,357	1872-73. Rs. 6,104	Rs.	Rs.
Åkyab Northern Arakan Ramree		1871-72. Rs. 6,357	1872-73. Rs.	Rs.	Rs.
Åkyab Northern Arakan Ramree		1871-72. Rs. 6,357 1,044	1872-73. Rs. 6,104 1,098	Rs. 	Rs. 253

16. From this it will be observed that there is a decrease in the taxable area of 268 acres, as well as of Rs. 199 (£19) in the revenue demand. In Northern Arakan and Sandoway there are no grants paying revenue. The decrease in the Akyab District is owing to one grant which paid revenue in 1871-72 having been excluded in 1872-73, consequent on its having been resumed. The increase in the revenue demand for grant lands in the Ramree District is owing to one grant having paid an increased rate of tax in 1872-73.

17. The Akyab report shows that measures are taken to test the land reclaimed by grantees whose grants have not yet become taxable, and resumptions are ordered in all cases where grantees do not show fair progress. It is hoped that in time no grant lands will be left in the hands of other than conscientious grantees. It is satisfactory to find that. District Officers are giving the subject due and proper attention.



19. It will thus be found that during the year the area of cultivation has been extended by 5,666 acres (1.34 per cent.), and that there has been an increase in the revenue demand of Rs. 12,678 (£1,267), or 1.70 per cent., which I trust may be taken as a satisfactory indication of progress, or at least of prosperity.

20. The rates of land tax in each district of this division during the past year are given in detail in Statement No. III: 21. The next topic in my report is____

• Fisheries.

22. The statement given below shows the collections on Columns 15-Fisheries. account of the tax on fishing nets during 1871.72 and 1872-7 :--

C REPORT ON THE REVENCE ADMINISTRATION,	distant of

8

¢		1871-72.	1872-73.	Increase.	Decrease.
· · · · ·		Rs. •	Rs.	Rs.	Rs.
Akyab o Northern Arakan Ramree Sandoway	····	5,598 4,341 •1,507	5,970 5,173 c 1,413	372 832 	 • 94
e · · · · · · · · · · · · · · · · · · ·	l	11,446	12,556	1,110	
· · · · · · · · · · · · · · · · · · ·	:	1,144	1,255	- 111	

From which it will be observed that there has been increase of Rs. 1,110 (£111) during the year of report, which is the result no doubt of greater attention having been paid to the subject in consequence of orders issued in the course of the year.

-23. The decrease in the Sandoway District is principally attributed by Major Fryer to the turtle-banks being less productive.

24. Fisheries in Arakan, it will be remembered, differ very much from those in Pegu. For instance, we have no lake or tank fisheries. Our system is one of tax on nets only for fishing in our great rivers; there is no such thing in fact as a fishery, properly so called,—that is, so much water comprised in any particular taxable tract.

Salt Excise Duty.

25. The following table exhibits the receipts on account of Column 16-Salt Tax. the calt tax during the years 1871-72 and 1872-73:-

	c	1871-72.	1872-73.	Increase.	Decrease.
		Rs.	Rs.	Rs.	Rs.
Akyab Northern Arakan Ramree Sandoway †	••• • •••	261 	** 129 0 7,420 1,002	 70	132 4,317
	Total	12,930	8,561		4,379
0 7	₿ ^L r	1,293	855		•437

26. It will be noted that there has been a considerable decrease in the Ra nee District, attributed by Lieutenant-

BRITISHO BURMA, 1872-73.

Colonel Hildebrand to fluctuation in the demand and consequent manufacture. He enters at great length into the question of exports, from which it will be apparent that the Arakan salt yet finds a market, though an insignificant one, in the Rangoon, Bassein, and Akyab Districts. It must be admitted, I think, as clearly proved, that notive salt cannot compete with sea-borne salt. Foreign salt, as I need hardly remark, is now largely consumed in British Burma, though not so yet in Arakan; but we may look to the universal use of foreign salt in British Burma at no distant time, when the local manufacture must inevitably die out. There was a further, though small, decline in the Akyab, and but a trifling increase in Sandoway, District.

Column 17—Forest Produce.

27. The table given below shows the receipts on this account for the past two. years: —

		1871-72.	1872-73.	Increase.	Decrease.
		Rs.	Rs.	. Rs.	Rs.
	2	 77			77
	Here Her	 120	150	30	No set to a
Sandoway		 S		(P)	st 18
Shi -	Total	 197	150		47
	£	 19	• 15		4
			Constant -	Shift and the state	

showing an increase of Rs. 47 (£4), which scarcely calls for notice.

House Tax.

28. The following statement exhibits the outturn of the Columns 18 and 19-House Tax. House Tax. House tax in lieu of capitation tax levied under Act XXXV of 1852, in the Towns of Akyab and Kyouk-phyoo, during the two years 1871-72 and 1872-78:--Number of Houses taxed.

			1871-72.	1872-73.	Increase.	Decrease.
Akyab• • Kyouk-phyoo		•	4,039 607	3,896 616.1	 9	143
A NEW YORK AND	Total		4,646	4,512		134

	Demand.		• 6 •	0
	1871612.	1872-73.	• ¢ Increase,	Decrease
	•Rs,	Rs.	Rs. •	Rs.
Akyab o Kyouk-phyoo	11,221 1,818	11,332 1,791	111 70	 27
o Total	33,039 e	13,123	84	:
· · · £ …	1,303	1,312	8	· · ·

exhibiting an increase of Rs. 84 (£8) during the year of report.

29: This too, is a very insignificant and, indeed, mass unduly small item in our accounts. The tax, as I have over and over again pointed out, is ridiculously low if we consider only other similar towns, such as Prome and Bassein, to say nothing of Rangoon. Our new Municipal Bill, when it becomes law, will have most salutary results in this respect, in this division especially.

Columns 20 and 21-Capitation Tax.

30. The table given below exhibits the incidence of the capitation tax during the past two years 1871-72 and 1872-73 :----

	See Se		1871-72.	1872-73.	Increase.	Decrease.
E States		0	Numbers.	Numbers.	Numbers.	Numbers.
Akyab			64,565	66,197	1,632	
Northern Arakan	• •••	e	679	692	13	
Ramree Sandoway	•••	Zi.	33,705 12,126	34,035 12,327	330 201	•••
	Total	19. see	(111,075	113,251	2,176	ç
The second second		0	Demand.	r Alexandra	۰.	*
N	. 0 0		1871-72.	1872-73.	Increase.	Decrease.
1.1	° ee	C	Rs.	Rs.	Rs.	Rs.
Akyab o	0		2,60,576	2,67,390	6,814	
Northern Arakan Ramree			2,449 1,40,491	2,768	$319 \\ 1,797$	1 (to
Sandoway			42,943	43,867	924	
0 1	Hotal		4,46,459	4,56,263	9,804	
e el	£	0 • • •	44,645	45,62€	980	•••
	£	•"0	44,645	45,62€	980	

Number of Persons taxed.

BRITISH BURMA, 1872-73.
31. There was an increase of 2,176 payers, or 113,251 pay-
ing tax in 1872-73, against 111,075 in the preceding year. There was an increase of Rs. 9,804 (£980) in the demand for
the year of report, being 2.20 per cent. over 1371-72.
Akyab 2.62
Northern Arakan 12.03
33. The causes are very fully detailed in the district reports, and I think call for no special comment from me. \underline{F} -balieve that the collection is strictly supervised in all the districts, but the results at first sight appear hardly satisfac- tory, viz., £900 upon £44,645.
34. The details of the rates of tax and the number of persons paying at the different rates, will be found in State- ment No. IV.
Column 22-Miscellane- ous Collections. 35. Customs, excise, &c., form the next head of report (Column 22). This head includes the following items :-
 (1)—Abkaree, including net profit on the sale of opium. (2)—Sea customs, including fines, confiscation, &c., (3)—Inland Frontier ditto ditto (4)—Forests, timber revenue and proceeds of unclaimed • timber.
 (5)—Fines and forfeitures, &c. (6)—Unclaimed property sold.
(7)—Fees on civil and criminal processes. (8)—Premuim on bills.
(9)—Gains by remittance of coin or bullion to the mint. (10)—Savings from pay of establishment.
(11)—Marine receipts credited to Government. (12)—Miscellaneous.
(13)—Karen Chiefs [•] tribute. (14)—Postage stamps.
 (14)—I ostage stamps. (15)—Stamps on civil suits, law papers, &c. (16)—Income tax.
These separate heads will be reviewed in their proper places in Statement No. II, in which they are detailed.
36. The following statement shows the collections in the division during the past two years 1871-72 and 1872-73 :

		226080		A manufacture of the second		L'ALL CALL
		c	1871-72.	1872-73.	Increase,	Decrease.
e. °o	· ····································		o Rs.	Rs.	Rs.	Rs.
Akyab	e		7,02,144	10,62,635	3,60,491	
Northern Arakan Ramree		2.1	555 44,363	474 48,647	4284	81
Sandoway		•••	21,284	25,613	4,329	

The fluctuations in the details will be fully explained, and I think satisfactorily, under the several heads of Matement No. II ; but I will note here that the most notable increase in "Akyab is of course due to the large customs collections during the year of report.

Column 23-Grand Total division during the past two years is exhibited in the following statement :--Revenue.

		1. 1.200	1871-72.	1872-73.	Increase.	Decrease.
	and Think		Rs.	Rs.	Rs.	Rs.
Akyab				19,15,379	3,78,662	
Northern Arakan		0		4,000	. 262	a Elerer all
Ramree			3,39,663	3,43,089	3,426	The seattless
Sandoway	(O	140.000	1,17,205	1,23,128	- 5,923	The
and starting and	Total	6.	19,97,323	23,85,596	3,88,273	
	£	·.·	199,732	238,559	38,827	

showing an increase of Rs. 3,88,273 (£38,827), say nearly four lakhs of rupees, which must be considered very satisfac-Nearly twenty-four lakhs of rupees, though a comparatory. tively insignificant sum contrasted with the collections in some divisions in India, is a handsome revenue for one so thinly populated and so partially cultivated, and it is only two or three years since we congratulated ourselves upon twenty-one lakhs in Arakan.

The commission paid during the two years 1871-72 38.

sion paid.

and 1872-73 to Thoogyees for collect-Column 24- Commising revenue is shown in the table given below:--

			1871-72.	1872-73	Increase.	Decrease.
	••	1.	10/1-/2.	1072-79.	increase.	Decrease.
	•.	•	Rs.	Rs.	• Re.	• Rs.
Akyab	. ·		73,387	75,084	1,697	
Northern Arakan			295 .	342	47	•••
Ramree			28,539 9,257	28,477 • 9,401		62

showing of course a necessary increase of Rs. 1,826 (£182) during the year of report. I note here that some good has been done in this respect during the last three years by amalgamating small taiks together, the commission on the larger resulting collections above Rs. 6,000, being only half of what they would be on the smaller collections of the single small taiks. This plan is steadily followed, and District Officers are encouraged in proposing and carrying out amalgamations whenever opportunities occur; and this system besides other advantages, has that of increasing the commission of individual Thoogyees, which in very many instances has been ridiculously small.

39. The amount recommended for remission in this division during the year of report contrasted with that of the previous year, is exhibited in the following statement:-

			1871-72.	1872-73.	Increase.	Decrease
			Rs.	Rs.	Rs.	Rs. ,
Akyab Northern Arakan Ramree Sandoway	····	•	3,410 26 1,094 181	4,462 22 1,835 260	1,052 741 79	4
	Total		4,711	6,579	1,868	
and the second	£		471	• 657	• 186	•

showing an increase of Rs. 1,868 (£186). The masons for remissions are fully detailed in Statement IX, and I need only observe that they are very small, viz. 0.27 per cent on Rs. 23,85,596, the grand total overnue demand given in REPORT ON THE REVENUE ADMINISTRATION,

column 28,—that is, about 4 annas per hundred rupees, surely a most favourable ratio.

40. I will only add further that the revenue collection is very steady in Arakan: bad years are almost unknown, and draughts and inundations throughout the division never having occurred.

41. The following statement exhibits the total amount of Columns 26, 27 and 28— Collections and Balances. quarter of each year following :—

District.	f Year. °	Demand.	Collections up to close of year.	Collections up to close of ensuing quarter.	Balance.	Recommended for remission.	Net balance re- maining un ol- lected.	Remarks.
-		Řs. Ø	r Rs.	Rs.	Rs.	Rs.	Rs.	
Akyab {	1871-72	15,36,717	14,83,070	15,32,023	4,693	3,410	1,283	Collect- ed since
Akyab {	1872-73	19,15,379	16,46,533	19,10,223	5,154	4,462	692	ditto.
Northern §	1871-72	3,738	3,664	3,712	26	26		
Arakan {	1872-73	4,000	2,651	3,978	22	22		
Ramree	1871-72	3,39,663	′ ⁻ 3,23,594	3,38,569	1,094	1,094	· · · · ·	
haroree.r. {	1871-72 1872-73	3,39,663 3,43,689	3,35,599	3,41,194	1,895	1,835	60	ditto
G 1 (1871-72	1,17,205	17,012	1,17,024	181	181		
Sandoway {	1871-72 1872-73	1,23,128	1,22,552	1,22,867	260	260		i i i
Tatal (1871-72	19,97,323	19,27,340	19,91,328	5,994	4,711	1,283	and the second
Total {	1872-73	19,97,323 23,85,596	0 21,07,335	23,78,262	7,331	6,579	752	1

42. I think these oresults are very creditable to all the officers concerned, and perhaps, I should add, to the people also.
43. I have now to take up Statement No. II, which contains 16 headings, the figures under which care classed as Imperial revenue.
44. The first heading is that of abkaree. The following were the gross receipts for the year 1871-72 compared with those of the year

THE REAL PROPERTY	a faith and	•	1871-72.	· 1872-73.
al Maria	••	 • •		
kyab	•••		Rs. 87,118	Rs. • 89,357
lorthern Arakan lamree			25	31,487
andoway			010 400	16,007

45. Of the above, the sums exhibited below being receipts from wholesale and retail licenses for sale of liquor in towns, have been excluded from the Imperial revenues, and shown to the credit of the several Municipal Funds.

	· ·			•	1871-72.	1872-73.
	al d part in the				Ba.	Rs.
Akyab			- A READ	••	4,300	3,600
Northern Arakan			S. Charles		 400	
Ramree Sandoway					400 	400 400
		a dan dalam san ji. Karang dan dalam	Total		4,700	4,400
			£		470	440

46. The figures given in the following statement consequently show the actual amounts which have been credited to the Imperial revenues under the head of abkaree during the past two years :—

	1871-72.	1872-73.	Increase.	Decrease.
	Rs.	Rs.	Rs.	Rs.
Akyab • • • • • • • • • • • • • • • • •	$\begin{array}{c} \\ 82,818 \\ \\ 25 \\ 31,801 \\ \\ 13,439 \end{array}$	85,057 31,087 15,607	2,939 2,168	 25 714
Total .	1,28,083	1,32,451	4,368	
£.	12,808	13,245	436	

being an increase of Rs. 4,368 (£436) in the Imperial revenue of the year of report.

REPORT ON THE REVENUE ADMINISTRATION,

47. For further particulars I beg to refer you to my Excess Report for the year 1872-73, No. 43 of the 31st July last. 48. Sec. customs. exhibits the following collections:

· Charles					•0	1
•	•	¢	1871-72	1872-73	Increase.	Decrease.
Akyab Ranree	с е	54 	Rs. 5,26,869 697	Rs. 8,82,385	Bs. 3,55,616	Rs. 697
		Total	9,27,566	8,82,385	3,54,819	Tast
		£	52,756 °	88,238	35,483	

showing an increase of Rs. 3,54,819 (£35,481) during the year under review.

deted the 28th May last, which contains all further particulars that may be needed.

Heading 3-Inland Frontier Customs. 50. This head is blank for this division.

Heading 4—Forest Tim- 51. Forest timber revenue, &c., ber Revenues. exhibits as follows :—

	0	1871-72.	1872-73.	Increase.	Decrease
	Se .	Rs.	Rs.	Rs.	Rs.
Akyab		115	345	230	· ···
Northern Arakan		93			
Ramree Sandoway		504 1,793	649 917	• 145	876
	Total	2,505	1,911	····	594
	c £	250	° 191		59

52. Major Fryer states that "the decrease under this head "is more apparent than real. In 1870-71 the receipts amount-"ed to Rs. 499 (£49), but in 1871-72 rose to the exceptionally "high figure of Rs. 1,793 (£179)." In 1872-73 they have "mercly sunk to a normal level." There is now no export of iron-wood sleepers, and the tax realized "is only on timber of cut for local use.

BRITISH BURMA, 1872-73.

Heading 5-Fines, Forfeitures, &c. 53. The figures for the past two years under this heading were as follows :---

•		· 1871-72.	1872-73	Increase.	Decrease.
		Rs.	•Rs.	Rs.	• _{Rs.}
Akyab Northern Arakan Ramree Sandoway	··· ··· ··· ···	14,749 384 •1,870 1,726	15,669 351 6,345 2,181	920. • 4,475 455	
	Total	18,029	24,546	5,817	
and the second	£	1,872	2,454	581	

showing an increase of Rs. 5,817 (£581) in the year of report. The abnormal increase in the Ramree District is attributed by Lieutenant-Colonel Hildebrand to a large sum having been paid in by his Bailiff during 1872-73 which had been realized during the preceding year.

Heading 6-Unclaimed 54. This heading shows the follow-Property sold. ing details :---

			1871-72.	1872-73.	Increase.	Decrease.
			Rs.	Rs.	Rs.	·Ro
Akyab Northern Arakan Bamree Sandoway	···· •·· ···	•••••••••••••••••••••••••••••••••••••••	5,217 33 127 29	888 39 797 160	 670 131	4,329
Constant of the second	Total		5,406	1,884		3,522
	£		540	188		352

with a decrease of Rs. 3,522 (£352), which is casual, and hardly calls for comment. The apparent falling off in the Akyab District is consequent on the receipts for 1871-72 having been unduly enhanced by Rs. 3,850 (£385) having been realized by the sale of a house, the property of an intestate Mogul merchant who died some ten years before.

Heading 7—Fees on Civil 55. The following table shows the and Criminal Processes. sums realized on account of fees on civil and criminal processes :---

		1871 72.	1979 73	Increase	Decreas
		10/10/2.	1012-10	Therease	e
• • • •		Rs.	Rs.	Rs	Rs.
Akyab	· ··· ··				
Northern Arakan Ramree	•			·* 79 45	0

with an increase of Rs. 124 (£12), which hardly calls for any remark.

Headings 8 and 9—Premium on Bills and gains by Remittance. 56. There were no receipts during the past two years under these heads.

Tracts during the year of report, against Rs. 20 (£2) in the preceding year.

Heading 11—Marine 58. There was a sum of Rs. 1,619 Receipts. $(\pounds 161)$ collected in the Akyab District during the past year, against Rs. 1,370 (£137) similarly collected in 1871-72, which calls for no remarks.

Heading 12-Miscella. 59. The following table exhibits the receipts under this head during the years 1871-72 and 1872-73:-

e		1871-72.	1872-73.	Increase.	Decrease.
	c	Rs.	Rs.	Rs	Rs,
Akyab Northern' Arakan Ramree Sandoway	···· ···	9,676 793 437	11,037 1,688 2;483	1,361 895 2,046	···
1.	Total .e	10,906	15,208	• 4,302	
•	£	1,090	. 1,520	430	

showing an increase of Rs. 4,308 (£430), which keing necessarily casual requires no comment.

"Heading 13-Karen 60. The next heading-13, Karen Chiefs' Tribute. Chiefs' tribute-is blank in this division.

	stage	61.	Headin	ne 14.]	Postage .	Stamps
Heading 14—Portamps.	sh sh		the follo	wing :-		-
•	• 1	•	871-72.	1872-73.	Increase.	Decrease.
		No.	Rs.	Rs. •	Rs.	Rs.
kyab	***		15,189 .	15,782	593	•••
Iorthern Arakan	***			• 607		100 and 1
andoway	Contraction of the second	.	480	313		167
• •	Total	·	16,016	16,702	666.	· ···
and the second	£	518	1,601	1,670	66	-

exhibiting an increase of Rs. 666 (£66), also calling for no particular remark.

Heading 15—Stamps in 62. • Stamps in civil suits, law Civil Suits, &c. papers, &c., (heading 15), show the col-• lection as noted in the following statement :--

			1871-72.	1872-73.	Increase.	Decréase.
			Rs.	Rs.	Rs.	Rs.
Akyab	***		35,794	41,683	5,887	A.
Northern Arakan Ramree Sandoway		••• ••• •••	7,053 2,756	6,587 3,316	• 560	
	Total		45,603	51,586	5,822	
and the second second	£	•••	4,560	5,158	582	

showing an increase of Rs. 5,822 (£582) in the receipts of the year under report; for further particulars regarding which I beg to refer to my letter No. 36 of the 9th June last.

63. I extract, however, for ready reference the following passages :--

"The gross receipts as per column 10, on account of stamps "inclusive of penalties for the year 1872-73, compared with "those of the year 1871-72, were as given below :—

	and the second data of the secon				State of the state of the later of the second	ARCHITER OF	and the second second second second
····	7,214 11	0 0		11 0 4 0	5,887 13	0	, Rs. A. P 625 7 0
al•	45,763 7	0	51,586	•6 0	• 5,822 15	0:	•
£	4,576		• 5,1	58	582.		
			ar day		1	·	
	£	$\begin{array}{c} & 7,214 \\ 2,755 \\ 13 \\ 145,763 \\ 7 \\ 16 \\ 16 \\ 16 \\ 16 \\ 16 \\ 16 \\ 16 $	£ 4,576	$\begin{array}{c ccccccccccccccccccccccccccccccccccc$	$\begin{array}{c ccccccccccccccccccccccccccccccccccc$	$\begin{array}{c ccccccccccccccccccccccccccccccccccc$	$\begin{array}{c ccccccccccccccccccccccccccccccccccc$

	20	REPO	RT ON	THE RE	VENJE	· •	00		° 1°	
i	"showin "Rs. 5,8	g a no 322-15-0	et inc) (£58	erease 32)."•	during	the	year	of frei	ort f	}f
	"The stamps year 18	increase issued a 72-73, a	and sol	d in the	sever	al dastr	icts di	ir ng th	ons o e past	C° 5
	Total	Rs. A. P. 35,652 4 0 41,580 7 0	5,938 3 0	7,047 3 0 6,585 10 0	4619	2,728 11 0 3,275 0 0	651 5 0 	45,428 2 0 61,441 1 0	0 11 710	1
	Impressed stamps.	13. P.	10 0	• 23	•	61 65 	1:	13 I3 0 45,	10 0	
	n-judicial Im tamps, st	A. P. Rs. 2 0 3,153 10 0 5,049	8 0 1,895	1 0 15 0	• 2 0	0.0	8 0	3 0 8,1 1 0 5,1	14 0 1,895	0
•	24	P. Ra. 0 10,478 0 12,548	0 2,670	0 1,558 0 1,515	0 37	0 599 0 616	0 ²⁴ :	0 12,630 0 14,681	0 2,056	
8	Judicial stamps.	Rs. A. 20,713 0 22,639 12	1,826 12	5,424 2 4,990 9	433 3	2,082 12 2,561 15	479 3	28,219 14 30,092 4	1,872 6	
•	Bill or adhe- sive stamps.	Rs. A. P. 1,006 13 0 1,249 10 0	242 13 0	•70 0 0	9.2.0	41 15 0 96 9 0	54 10 0	1,118 12 0 1,425 5 0	306 9 0	
•	Customs.	Rs. A. P. 300 8 0 193 0 0	9 8	• e.:	•	::	::	300 8 0 193 0 0	107. 8 0	ν.
	Years.	1871-72 1872-73	Increase	1871-72 °	Increase	1871-72	Increase	1871-72 •	increase	
	Districts.	2 mar	~.	Direce C	~	Same (- · ·	• • •	-	
j	64. T. Heading 16-		o xe ^r	below f incom nd 187	le tax	during	deman the y	d on ac ears 18	count 71-72	ð
2	• •		1	0				٥ 		°0

1			1871-72.	1872-73.	Increase.	Decrease.
		;	1.			
	· · ·		. Rs.	Rs	Đe.	Rs.
kyab	*		10,347	7,470		2,877
Northern Arakan Ramree			1,059	• 696		• 363
andoway	•••		487	454		33
	Total	•••	11,893	8,620		• 3,273
	£		1,189	862	•	• 327

showing a decrease of Rs. 3,252 (£327) ascribable to the taxable limit of incomes having been altered during 1872-73; special separate statements being submitted in this department of the State revenue, no more need here be said.

65. I have now to notice the collections of the local taxes Appendix to Statement No. II, Local Funds. 65. I have now to notice the collections of the local taxes for the years 1871-72 and 1872-73_9s exhibited in the Appendix to Statement No. II.

66. The total receipts in this division for the past two years are thus summed up :---

		1871-72.	1872-73.	Increase,	Decrease.
· · · ·		Rs.	• Rs.	· Rs.	Rs.
Akyab Northern Arakan		81,159	1,06,641	25,482	
Ramree Sandoway		13,927 4,284	15,167 4,631	1,240 347	
	Total	99,370	1,26,439	27,069	
	£	9,937	12,643	2,706	

showing an increase of Rs. 27,069 (£2,706) during the year of report. The increase and decrease under the several heads will as usual be commented on at length in the separate Local Funds Report to follow.

67. These statements contain details of the information Statement No. III, by Districts. No. I regarding the cultivated and cultivable land paying revenue to Government, and the amount of assessment thereon.

Pady Land- Rs. A. P. Rs. A. P. Rs. A. P. Rs. A. P. Under settlement	mount. 4. A. P ,988 1 8 ,312 0 0 ,086 12 3
Pady Land- Rs. A. P. Rs. A. P.	,988 1 8 ,312 0 0
Under annual assession 191,935 12 1 3 0.,040 0 1,013 5 0 1,000 1 1,1013 5 0 1,000 1	,312 0 0
ment. Toungya - Toungya -	
Toungya- 5,714 5 6 2,564 9 3 3,409 10 6 1,251 16 6 16,309 3 6 8, Under annual assess- 7,971 4 0 3,663 5 0 1,23 0 0 607 0 0 5,714 5 6 2,564 9 3 3,409 10 6 1,251 16 6 16,309 3 6 8, Garden and Orchard Land, 614 2 6 824 15 11 628 2 4 1,134 8 8 3,461 5 8	,086 12 3
Index settlement 2,149 3 10 4,580 8 9 614 2 6 824 15 11 629 2 4 1,134 8 3 9,461 5 8 9 614 2 6 824 15 11 629 2 4 1,134 8 3 9,461 5 8 9 614 2 6 824 15 11 629 2 4 1,134 8 3 9,461 5 8 9 614 2 6 824 15 11 629 2 4 1,134 8 3 9,461 5 8 9 614 2 6 824 15 11 629 2 4 1,134 8 3 9,461 5 8 9 6 14 15 11 629 2 4 1,134 8 3 9,461 5 8 9 11 6 14 15	,086 12 3
Under settlement 2,149 3 10 4,580 8 9 614 2 6 824 15 11 608 2 4 1,134 8 3 3,461 5 8	
	•
	-S 0 11
Under annual assess- ment.	2,342 6 9
Missellaneous Cultivation.	
Under settlement 775 9 10 1,635 14 3 349 4 479 2 0 80 7 8 130 12 8 1,205 2 0	201 6, 11
	7,874 08 9
Grant Lands - 0 0 0 0 0 0 0 0 0 0 0 0 0 0 0 0 0 0	
Under settlement. 5,784_13 2 6,104 8 10 829 1 6 1,008 0 7 0,013 12 8 7	· · · · ·
	7,202 4 5

BRITISH BURMA, . 1872-73.

In this district the rates for land under paddy cultivation range from Rs. 2-8 to 8 annas. Of

258 753 acres paying tax, 66,823 acres

were land under settlement, the remainder being, liable to annual assessment. • Of the area paying tax there were acres 1,168 left fallow, which paid the fallow rate of 2 annas per acre.

Of toungya cultivation 1,289 acres were measured and taxed as 4 annas per acre, and 6,682 acres were the estimated cultivation of 3,341 persons.

In garden and orchard cultivation there were 17,396 acres, of which 2,149 acres were under settlement and the remainder liable to annual assessment. The rates vary from Rs. 2-8 to Rs. 1-8.

Of miscellaneous cultivation there were 4,163 acres; of this 775 acres were under settlement, and the remainder liable to annual assessment. The rates of assessment range from Rs. 2-8 to Rs. 1-8.

There were 5,784 acres held under grants now liable to tax, which are in a measure "settled" as to the yearly tax due thereon.

The total area of land paying revenue in this district during the year 1872-73 was 294,075 acres, which were assessed at the sum of Rs. 5,67,925.

There were 33,255 paddy cultivators, 4,866 toungya cutters, and 992 garden and orchard cultivators.

The apparent decrease in the area of grants liable to tax is owing to the resumption of a grant which has thus become a part of the land under annual assessment this year.

70. In this district the rate for paddy land is 12 annas per

Northern Arakan. th

Akyab District.

acre. There were 37 acres taxed, and the whole was land under annual assessment.

110-

There was no land left fallow during the past year.

Of toungya cultivation there were 1,214 acres, being the estimated area of land cleared by 607 cutters.

There were 38 acres of garden and orchard cultivation, which paid tax at Rs. 2 per acre.

There were 24 acres of miscellaneous cultivation, which paid tax also at the rate of Rs. 2 per acre.

There were no grant lands in this district.

The total area of land under cultivation paying revenue during the year of report, was 1,313 acres, which yielded a sum of Rs. 760 as tax. All the land cultivated was under annual REPORT ON THE REVENUE ADMINISTRATION,

assessment, no settlements having as yet been made in the Hill Tracts.

There were 6 paddy land cultivators during the last year, 607 tongy 2 cutters, and 79 cultivators of garden and orchard and miscellaneous products.

71. In the Ramree District the rates for land under paddy

Ramfee District.

cultivation vary from Rs. 2.4 to 8 annas. Of the 81,142 acres paying tax, 52,846 acres were settled lands, the remainder

being liable to annual assessment.

• Of the area paying tax 872 acres paid 2 annas per acre as fanow.

Of toungya 1,170 acres were measured cultivation, taxed at 4 annas, and 4,544 acres were the estimated cultivation of . 2,272 persons.

Of garden and orchard cultivation there were 5,836 acres, of which 614 acres were settled lands, and the remaining 4,772 seres were liable to annual assessment. The rates vary from Rs. 2-4 to Re. 1,

There were 3,737 acres under miscellaneous cultivation, of which 349 acres are under settlement, the remaining 3,388 acres being liable to annual assessment The rates of tax vary from Rs. 2-4 the highest, to Re. 1 the lowest.

There were 829 acres of grant land, which paid Rs. 1,098. The total area of land paying revenue in this district during the year of report was 96,809 acres, which yielded a revenue of Rs. 1,37,672.

Cutters, and 6,661 garden, orchard, and miscellaneous cultivators.

The decrease of acres 7-3-3 in the area of settled land under paddy cultivation, is owing to land having been thrown up as unprofitable on account_c of its liability to inundation by salt water.

72. In the District of Sandoway the rates for land under paddy cultivation range from Rs.1-10 to Sandoway District. 4 annas per acre. Of the area of 26,938

acres faying tax, 9,605 acres were land under settlement, and the remainder was liable to yearly assessment. Of the area paying tax, 822 acres paid at the rate of 2 annas per acre, having been left fallow.

Of toungya cultivators, 1,811 of their acres were measured and taxed as the rate of 4 annas per acre, while 8,598 acres were estimated as the cultivation of 799 cutters. BRITISH BURMA, 1872-73.

In garden and crehard lands there were 2,971 acres under cultivation, of which acres 608 were leased lands, and 2,273 acres were liable to yearly assessment.

The rates vary nom Rs. 4-10 to Re. 1 per acre. Of miscellaneous cultivations there were 3,880 acres paying tax, of which 80 acres were land under settlement, and 3,800 acres subject to annual assessment, the rates of tax varying from Rs. 1-10 to Re. 1 per acre.

There were no grants paying tax during the year of report. The total area of land paying revenue in this district during the year under report, was 37,200 acres, yielding a sum of Rs. 51,234.

There were 7,497 paddy land cultivators, 1,232 toungya cultivators, and 4,472 garden, orchard, and miscellaneous cultivators

73. Statement No. III-A for districts shows the details of

by Districts.

revenue derived from grants which have Statement No. III-A, from effluxion of time become habie- to be taxed. They exhibit the following. particulars :-

			No. of grants.	Total area.	Assessed acres.	Assessment.	
				Acres A. P.	Acres A. P.	Acres A. P.	
Akyab	•••		 15	7,692 15 9	5,784 13 2	6,104 3 10	
Northern /	Irakai	ı	 		• •••	Areans	
Ramree			 4	1,105 7 3	829 1 6	1,098 0 7	
Sandoway .			 *				
4	•	Total	19	8,798 7 0	6,613 14 8	7,202 4 5	
		£	 •		•	720	

Of the fifteen grants paying tax in the Akyab District, 74. six are of the 2nd class and nine of the Akyab District. 3rd class; the registered area of the largest of these grants is 1,373 acres, and that of the smallest is 30 acres.

75. There are no grants within the Northern Arakan. Hill Tracts.

26 REFORT ON THE REVENUE ADMINISTRATION, 76. In this district there are two grants of the 2nd class and one of the 3rd ond one of the 4th class. The area of the largest is 679, that of the smallest 114 acres.

Sandoway District. 77. In this district there are no grants paying tax.

78. The incidence of the capitation tax and the house tax in lieu of capitation, in the several districts during 1872-73, is shown in Statement No IV. The following is a figured résumé of the information contained in the statement relating to this tax :-

	Δ	KYAR.			AKAN.	BAR	AREE.	SAND	oway.	Tor	ΑΪ.
ч. В	No. of persons.	Amount.	0	No. of persons.	Amount.	No. of persons.	Amount.	No. of persons.	Amount.	No. of persons.	Amount.
Cultivators-	•	Rs.	А.		Rs,		Rs. A.		Rs.		Rs.
Married families	27,512	1,31,415	0	645	1,290	16,798	76,906 0	8,304	33,056	53,259	2,42,667
Widowers	1,677	3,995	8	47	·····	916	2,042 8	402	•799	3,042	6,894
Bachelors	3,953	9,813	0			1,352	3,275 0	1,444	2,888	6,749	15,476
Non-cultivators-		11 - 11 - 11 - 11 - 11 - 11 - 11 - 11				100					
Married families	23,173	99,027	0		6	9,932	47,902 0	1,385	5,540	34,490	1,52,460
Widowers	2,321	5,095	8			1,060	2,489 8	198	396	8,579	7,981
Bachelors	7,561	18,489	8	@•		3,977	9,623 8	594	1,188	12,132	29,301
Total	66,197	2,67,335	8	692	1,337	34,035	1,42,238 8	12,327	43,867	1,13,251	4,54,778
£		26,733	C		133		14,223		4,386	•• :	45,477

79.	Besides the	capitation	tax abov	e noted, the	following
sums	were collected				

Akyab District Northern Arakan		··· .	Rs	s. 55 °1,431
		• Tota	1 ,,	1,486 °
•	D	e .	e L	148
• •	6	10 m to	Same A	

BRITISH BURMA, 18/2-73.

These sums are included in capitation tax, and exhibited in column 21 of Statement No. I. 80. The following table snows the demand for house tax in

80. The following table shows the demand for house tax in lieu of capitation tax levied under Act XXXV of 1852 in the towns of Akyab and Kyouk-phyoo, at the rate of one pic and a half on every square cubit covered by dwelling houses :---

		No. of houses.	No. of persons.	Assessment.
Akyab Kouk-phyoo	 	3,896 6 ↓ 6	3,285 593	Rs. A. P. 11,332 12 6 1,791 10 0
	Total	4,512	• 3,878	13,124 6 6
	£			1,312

81. The statement given below exhibits, the number of persons exempted from the payment of capitation tax in the several districts :---

	Akyab.	· Northern Arakan,	Ramree.	Sandoway
Office holders			310	485
Old men	. 3,152 199	11 2	187 76	1,222
Sick, cripples, and insane Religious teachers	905		. 34	75
Pensioners	90			
Roagongs (old)	. 690		• • •	
Total	. 5,831	13	607	1,953

82. The following are the particulars regarding immigrants who have received exemption tickets :--

S. Min	• Tickets of forme years not years not years expired.	Granted during 1872-73.	Total.
Akyab Northern Arakan Ramree Sandoway	• 1,605 161 5	510 ••• 61 ···	2,115
Total	1,771	• 571	2,342

REPORT ON THE REVENUE ADMINISTRATION,

It is obvious that immigration makes no great figure in the Arakan reports.

83. Statement No. V for districts exhibits the quantity of waste land not exceeding 100 acres in any case granted rent free under the local Revenue Rules for the year 1872-73.

84. It will be seen from these statements that land aggregating acres 8,201-2-2 was so held in the Akyab District; none in Northern Arakan; acres 2,886-9-5 in the Ramree District; and acres 2,344-1-9 in the Sandoway District.

85. Of the acreage above stated, the following proportions Akyab District. will become taxable in the several years noted :—

Years.						Acres. A. P.
1873-74						2,331 9 3
1874-75		•			0	1,710 10 8
1875-76	1. 1. 1. E. S.					1,264 11 6
1876-77	+	00				1,158 15 11
1877-78				Net and the		833 10 1
1878-79						417 8 8
1879-80						408 4 1
1880-81			•••			24 13 5
1881-82						27 5 4
1882-83		1. 1. 1.				8 4 10
1883-84						15 4 5
		No. P.		Total	•••	8,201. 2 3

86. In the Ramree District the proportions noted below will become taxable in the several years :---

						Station .	
' Years.					Acres	. A.	P. °
1873-74	0		a thair the star Constant a start		611	•0	3
1874-75		a Marian	-		655	1	6
1875-76		and the second			411	4	6
1876-77					784	7	4
1877-78	1	The second	an a	·	162	7	5
1878-79					77	15	3
T 879-80		e		Sec. 1	75	14	9
1880-81					0	15	0
1881-82		- and the second			- 68	• 6	2
1882-83		and stands	•		15	15	4
· 1883-84					23	1	11
and the second second				•			
	A A Star Service and	•	Total		2,886	9	5
		e				-	
U I							

١	BRITI	ISH BU	RMA,	1872-7	· J .	•		•	29
187. Of the									
Sandoway Distri				land					
	110			ollowi	ng p	roport	ion	s in	the
several years b	elown	oted :-	1.				1.1.5		
Years.					•	Acres.	A.	P. •	
1873-74	4 Q.S.					690	2	6	
1874-75	·····					320	0	0	
1875-76		ACT OF THE				426	13	8	
1876-77				1. + 18 A		436	7	3	
1877-78				e ar Dia n a atta		. 226	ľ	• 6	
. 1878-79						• 125	1	*	· · · · · · · · · · · · · · · · · · ·
1879-80				- main		113	13	8	
1880-81					12	3	5	3	
1881-82	S					1•	4	.7	
1882-83					2	1	0	0	
1883-84	And the second	See Sure Sur	•			0	0	0	
•	and the second							()	•
		A STATE	and seattle star	Tota	1	2,344	1	9	

88. The Divisional Comparative Excise Return Nor VI Statement No. VI. exhibits the information cabulated below.

District.	Qpi	um,	Gai	nja.	Counti	ry,Spirits.	Ru	ım .	Tsei	ngya,	To	ddy.	Licen Liquors	se for Shops.	To	tal. •	ırks.
·: · ·	1871-72	1872-73.	1871-72	1872-73.	1871,72	1872-73.	1871-72	1872-73	1871-72.	1872-73.	1871-73	•	1871-72	1872-32	1871-72	1872-73.	famari
	Rs. A.	Rs. A.	Rs.	Rs.	Rs.	Rs. A.	Rs.	Rs,	Rs.	Rs. A.	Rs.	Rs. A.		Rs.	Rg. A.	°R. A.	
Akyab	48,914 4	45,1%) 4		4,655	5,750	8,397 14,		6,400		832 8	24,655	26,291 8	4,300	3,600	87,119 4	89,357 2	•
Northern Arakan,	e		• :		·	•••					25		•		° 25 0		
Ramree	27,866 4	23,300 0	:		900	4 ,160 0					8,085 ©	3,627 0	• 400	400	32,201 4	2 1007	,
Sandoway c.	11,972 0	12,578 0			150	1,050 0			•	: •	1,317	2,049 0	••	400	13,439 ð	16,007 0	
Total	-88,752 8	80,985 4	3,5005	* 4,655	6,800	7,607 14		6,400		832 8	29,032	31,967 8	4,700	4,400	a 1,32,784 8	1,86,851 2.	
, . £	8,875	S,098	350	4 65	680	760		640		83	2,903	3,196	470		13,278	13,685	

ITISH BURMA, 1872-73.

•89. The details of the increase and decrease on account of excise revenue during the years 1871-72 and 1872-73, have already been specially reported as stated in paragraph 47 *ante*. 90. It is only necessary to note here that the receipts for license fees for the sale of European liquors in towns are credited to Municipal Funds.

91. The demand for income tax in the several districts Statement No. VII. during the year of report, was as given below:---

	Akyab.	Northern Arakan.	Ramree.	Sandoway:	Total.
Class I Do, II Do, III Do, IV Do V Do, V1	Rs. A. P. 1,574 11 2 2,218 15 4 1,888 3 0 	Rs. A. R.	Rs. A. P. 96 8 0 	Rs. A. P. 26 4 0 	·
Total Collection from Govt. servants.	5,681 13 6 1,789 14 5		96 8 0 599 8 3	36 4 0 418 6 8	5,814 9 6 2,807 13 4
Grand Total.	7,471 11 11		696 0 3	454 10 8	8,622 6 10
• £	747		69	45	862

It is surely a very stricking fact that of a total of about - Rs. 8,622 (£862) the servants of Government contribute no less than Rs. 2,807 (£280).

92. These statements show merely the details of the figures Statement No. VIII by Districts. No. II (Fees, Fines, Stamps, &c.,) under which I have fully reported above.

93 This return is the divisional return of remissions. Statement No. IX. The statement with its columns of remarks speaks for itself, but I will note the following as an abstract for the division:—

C REPORT ON THE REVENUE AI

		and the same	1 0	e	
• • • • •	Land tax.	Capitation tax.	House tax in lieu of capitation.	Excise	Total.
• Akyab Northern Arakan, Ramree • Sandoway	Rs. A. P. 1,621 9 9 94 5 5 170 11 1		$\begin{array}{cccccccccccccccccccccccccccccccccccc$		$\begin{array}{cccccccccccccccccccccccccccccccccccc$
° Total	1,896 10 1	° 2,515 6° 3	1,819 1 4	350 0 0	6,583 1 8

The sum total is, as I have remarked in a previous paragraph, about 4 annas on every Rs. 100 for the division.

94. The next statement is that exhibiting the sale of Statement No. X. Sales in this division during the year, the statement is blank.

95. Statement (No. XI) of business. The pending columns are satisfactory; a large amount of business has been got through, and it

must always be remembered in considering the public business in British Burma, that if the population is small, the square mileage is large, and the number of public officers is very small.

96. There were 2,686 cases and applications, &c., for disposal, of which 2,589 were disposed of, leaving 97 pending on the 31st March last.

97. Of the number disposed of there were 24 in the Commissioner's Court ; 1,073 in the Akyab District ; 715 in Ramree ; and 777 in the Sandoway District.

98. Of the numbers pending there were none before^ethe Commissioner's Court; 82 in the Akyab District; 4 in Ramree; and 111 in Sandoway.

99. The memorandum at foot of the statement shows a large amount of miscellaneous business to have been disposed of.

100. This return of persons committed to jail for nonpayment of revenue during the year, shows as follows:--*

101. There were none imprisoned in Akyab or Northern Arakan.

102. In Ramree there were 33 persons in jail for a period less than a month.

•103. In the Sandoway District there is one person in jail for less than one month.

104. This is a particularly satisfactory result as regards Akyab, a large and important district. In Ramiree the large number is said to be for default in payment of capitation tax.

105. I always make particular personal inquiries as to the special reasons for imprisoning revenue defaulters, and specially as to imprisoning for longer than a month.

106. These defaulters are almost invariably young, idle vagabonds, some of whom are deserving of punishment for bad livelihood.

Divisional returns of vessels which cleared out from each port.

Statement No. XIII 107. The following is a brief summary of the information contained in the statement :---

			Актав.	•3	AMRLÆ.	TOTAL.		
		No.	Tonnage.	No.	Tonnage.	No.	Tonnage.	
British ships Foreign and Améri- can Asiatic craft	{ 1871-72 1872-73 1871-72 1872-73 1872-73 1871-72 1872-73	$ \begin{array}{r} 157\\ 167\\ 53\\ 80\\ 255\\ 260 \end{array} $	85,905 115,936 36,466 53,079 12,995 16,985	 24 • 4 5	11,855 245 307	$ \begin{array}{r} 157 \\ 191 \\ 53 \\ 80 \\ 259 \\ 265 \\ \end{array} $	85,905 127,791 36,466 53,079 13,240 17,292	
Total	{ 1871-72 1872-73	465 507	135,366 186,000	• 4 29	245 12,162	469 536	135,611 198,162	

108. The amount of port dues realized was as follows :-

and the second					• 22			
Total	•	27.773	3	0		38,736	6	6
Ramree	"	27	1	6	•	490	6	6
Akyab	Rs.	27,746	1	6	Rs.	38,246	CARDONAL CONTRACTOR	0
		1871	-72.			1872	-73.	-The

Grants of waste land under the rules of 30th March 1865.

• 109. There was one second class grant made during the past year in the Akyab District of acres 5,799-3-2, to Mr. George Bulloch under the above rules.

General Remarks.

· 110. As to the revenue officers. Lieutenant-Colonel · Davies, occasionally relieved when other was employed or one leave, by Captain Gower, has been the District Officer throughout the year, and has as usual been hardworking and careful, and accessible to the people.

111 Of Lieutenant-Colonel Hildebrand I have the same to say; unfortunately his health has not been good for some time.

Major Fryer of Sandoway is a willing, painstaking 119. Officer.

113. Captain Hughes, Superintendent of Hill Tracts, has worked throughout the year, and continues to be liked by the people, and interested in the work of his wild district.

114. I take this annual opportunity also of again recording my high sense of the uniform hard work and intelligence of my Head Assistant, Mr. Pereira, in all branches of my office.

From Deputy Commissioner Akyab, No. - dated 5th July 1873, received 7th July 1873.

34 。

From Superintendent of Hill Tribes, Northern Arakan, No. 8, dated 12th May 1873, received 20th May 1873.

From Deputy Commissioner, Ramree, No .---, dated 28th June 1873, received 3rd July 1873. From Deputy Commissioner of Sandoway, No. 17,

dated 23rd May 1873, received 6th June 1873.

C

¢

C.

115. The statistical Statements E1 to 6 of the several districts are herewith submitted, together with reports of the several officers as usual.

J. F. J. STEVENSON, Colonel, Commissioner, Arakan Division.

1		2	3	4	5	6	7	8	. 9	10	n ;	12	13 💞	-14	15	16	17	18
DISTRICT.	· · · ·	Area of paddy land on which revenue is payable.	Amount of assessment of pad- dy land on which revenue is payable.	Area of garden and orchard land on which revenue is payable.	Amount of assessment on gar- den and orchard land on which revenue is payable.	Area of miscellaneous culti- vation on which revenue is payable.	Amount of assessment on miscellaneous cultivation.	Toungya or idll cultivation on which revenue is payable.	Estimated area of toungya cultivation at two acres to each cultivator.	Amount of assessment on hill cultivation.	Area of land grante@ under Government rules and pay- ing revenue.	Amount of revenue demand on such land granted under Government rules.	Totul area of land cultiva- tion on which revenue is payable.	Total assessment on land.	Fisberies-sea, river, lake or pond.	Salt preise duty.	Forest room, edible birds'	Number of loss or houses, we, assessed for tax in heu of capitation.
		Acres.	Rs.	Acres.	Rs.	Acres.	Rs,	No. of cultiva- tors.	Acres,	Rs.	Aeres.	• Rs.	Acres.	Rs.	Rs.	RL.	Rs.	No. of lots of houses
Akyab }18 In	71-72 72-73 crease	252,392 258,758 6,366	5,01,966 5,18,920 11,954	17,824 17,396 72	35, 6 12 85,756 144	4,242 4,163 79	8,616 8,480	8,919 3,341 578	9,821 7,971 1,350	4,289 3,663 626	6,052 5,784 [268]	6,357 6,104 253	289,331 294,072 4,741	5,56,840 5,67,923 11,083	5,598 5,970 372	129 129 182	77 77	4,03 3,89
Northern Arakan 218	71-72 2-73 crease	* 37 37 •	27 27 	40 38 2	\$0 76	23 24 1	47 48 1	580 607 27	1,160 1,21Å 54	580 607 27	* : : :	•	1,260 1,313 58	• 734 758 24	•	:: :• :	:::	
Ramree }18	71-72 72-73 crease ecrease	\$0,324 \$1,142 \$\$	1,19,326 1,20,360 1,034	5,313 5,386 73	8,610 8,154 124	3,967 3,737 230	5,857 5,514 343	2,278 2,278 	5,668 5,714 46	2,556 2,564 8	829 829 	1,044 1,098 54	96,101 96,808 707	1,36,793 1,87,670 877	4,341 5,173 832	11,737 7,420 4,317	120 150 30	60 61
Sandoway 18	71-72 72-73 crease ecrease	26,512 26,938 426	38,375 38,991 616	2,936 2,971 35	4,856 4,914 58	3,776 3,880 104	5,924 6,077 153	865 799 66	3,809 3,409 400	1,384 1,251 135	·		87,033 37,198 165	50,539 51,233 .694	1,507 1,413 94	932 1,002 70	•	>
Total }187			6,59,694 6,73,298 13,604	25,613 25,791 178	48,558 48,880 322	12,008 11,804 	20,444 20,119 325	7,642 7,025 617	19,958 18,308 1,650	8,809 8,085 	6,881 6,613 268	121月16日2月	423,725 429,391 5,666		71,446 12,556 1,110	12,930 8,551 4,379	197 150 • 47	4,64 4,51 13

**************************************		L			19	20	.21	22	\$ 23	24	25	26	27	28 .	0	6 29	21
•	DISTE	LIOT.		0	Amount of demand from each 13t or he uses, &e.	Number of persons of every kind assessed for capitation tax.	Amount of demand from such persons assessed.	Cuctoms. excise on spirits, Vimber, and miscellaneous collections,	grand total of revenue de- mand.	Amount of commission paid to Theogyees on collection of revenue.	Amount of revenue recom- mended for remission.	Amoyut of revenue demand admily realized up to cloro of each year.	 Amount of revenue demand actually realized up to close of ensuing quarter. 	Balance of revenue domand dug on 30th June of each year exclusive of remission recommended in col. 05.	•	R EN	ARES
0.0			e	-	Rs.	No. of persons.	Rs,	Rs.	Rs.	Rs.	Rs.	Rs.	Rs.	Rs.			1. 6. 9 · M
Akyab		\cdot 18 In	71-72 72-73 terease ecrease		11,221 11,382 111	64,565	2,60,576 2,67,390 6.814	7,02,144 10,62,635 3,60,49D	19,15,379	73,997 75,084 1,697	3,410 4,462 1,052	14,83,070 16,46,583 1,63,463	15,32,023 19,10,223 3,78,200	1,283 692* 591	* Sinte colle	cted.	•••••
Northern	a Arakan	> 18 In	71-72 72-73 drease ecrease		 •	679 692 13	2,449 2,768 319	555 474 S1	8,738 4,000 262	295 342 47	26 22 4	3,664 2,651 1,013	3,712 3,978 266			0	•
Ramme	•	\cdot 18 In	71-72 72-73 erease eccease		• 1,818 1,791 27	33,705 34,085 330	1,40,491 1,42,238 1,747	44,363 48,647 4,284 	3,39,663 3,48,059 3,426	28,539 28,477 62	1,094 1,835 741	3,23,504 3,35,599 12,005	3,38,569 3,41,194 2,625	60†	† Since colle	cted.	. 2-
Sandows	iy .	-}18 In	71-72 72-73 crease ecrease		· · · · · · · · · · · · · · · · · · ·	12,126 12,827 201	42,943 °43,867 924	21,284 25,613 4,329 	1,17,205 1,23,128 5,923 	9,257 9,401 144	181 260 79 	$\begin{array}{r}1,17,012\\1,22,552\\5,540\\\end{array}$	1,17,024 1,92,807 5,843	··· ···		0	9
Total		-} 18 -} 18	71-72 72-73 crease ecrease		13,039 13,128 84	111,075 113,251 2,176	4,46,459 4,56,263 9,804	7,68,346 11,37,369 3,69,023	19,97,323 23,85,596 3,88,273	1,11,478 1,13,304 1,826	4,711 6,579 1,868	19,27,340 21,07,335 1,79,995	19,91,328 23,78,262 3,86,84	1,283 752 ** 531	•		

.

6

£ .

3. Indand Frontier filts (1071-7) (5,54,360) (1071-7) (5,54,360) (1071-7) (10	·······································		CHIEF T	OWN OF DIS	TRICT AND	AMOUNT.		1. 1. 1. 1. 1. 1. 1. 1. 1. 1. 1. 1. 1. 1
1 Abkaree including not profit on sale of optim	ITEMS OF REVENUE.		Akyab District.		Rêmree District.	Sandoway.	Total.	• Remarks.
1. Autore including fully for on size of optimity of the property of the property sold in the minute of	• • • • • • • • • • • • • • • • • • • •	にしたたいないまです。	Contraction of the second second		And the second second second second	20 태시지 프 노이지가		· 14
2 Sue customs, including fines, confiscation, &c. $\begin{pmatrix} 1871-73\\ 1872-$	Abkaree including het pront on sale of opfum	66,801 70,495		1 - VIII - C - C - S - T - C - C			1,28,083	C
3. Inland Frontier filtto ditto $(1571-72)$ <td>See customs, including fines, confiscation, &c (1871-72 1872-73</td> <td></td> <td>••</td> <td>A THE COMPANY AND A DESCRIPTION OF</td> <td>697</td> <td>1.1</td> <td>5,27,566</td> <td>1-15-0-12-</td>	See customs, including fines, confiscation, &c (1871-72 1872-73		••	A THE COMPANY AND A DESCRIPTION OF	697	1.1	5,27,566	1-15-0-12-
4: Forests timber rowane and proceeds of unclaimed $(1871-72)$ timber			1000			and the second	CHARLES CONTRACTOR AND ADDRESS OF	
5. Fines and forfeitures, &e.	Forests timber revenue and proceeds of unclaimed (1871-72	1	115	THE REPORT OF THE PARTY OF THE				. •
6. Unclaimed property sold (1571.72) $(4,158)$ (1059) 333 $(5,033)$ $24,030$ <td>Plana and CuColoma & (1871-72)</td> <td>4,651</td> <td>10,098</td> <td>384</td> <td>1,870</td> <td>1.726</td> <td>18.729</td> <td></td>	Plana and CuColoma & (1871-72)	4,651	10,098	384	1,870	1.726	18.729	
7. Fees on civil and criminal processes $(1517-73)$ 355 359 397 142 1007 1249 1242 1007 1249 1242 1007 1249 1242 1007 1249 1242 1007 1249 1242 1007 1249 1242 1007 1249 1242 1007 1249 1242 1007 1249 1242 1007 1249 1242 1007 1249 1242 1017 1242 1017 1242 1107 1247 111717 1117172 11	Unablimed approximate cold	4,158	• 1,059	33	127	29	• 5,406	212
8. Premium on bills $(1321-72)$ $(1371-7$	Fors on sivil and arithmed processes (1871-72	THE PERSON AND	35	39		137		181
8. Fremium on ons	Clother a	Carl Carl Carl			191	182	378	· · · · · · · · · · · · · · · · · · ·
9. Gains by remittance of com or binnon to the sint $(18^{12}2.73)$ 20 20 20 20 20 20 20 34 20 34 34 34 1872.73 20 34 34 1.019 <t< td=""><td>61+c101</td><td></td><td></td><td>ALL RADINE STREET</td><td></td><td></td><td>•</td><td></td></t<>	61+c101			ALL RADINE STREET			•	
1. Marine receipts credited to Government $\begin{pmatrix} 1371-72\\ 1872-73\\ 1,619 \\ 1,619 \\ 2,506 \\ 1872-73\\ 1,619 \\ 2,506 \\ \\ 1972-73\\ \\ 1872-73\\ \\ 1,619 \\ 2,506 \\ \\ 703 \\ 437 \\ \\ \\ 1,688 \\ 2,482 \\ 15,208 \\ 1,688 \\ 2,482 \\ 15,208 \\ 1,688 \\ 2,482 \\ 15,208 \\ 1,688 \\ 2,482 \\ 15,208 \\ $	Gains by remittance of com or builded to the Mint (18-2-73				·	• •	and the second second	for
1. Marine receipts created to Government $(15^{2}2.73)$ $1,619$ $2,506$ 793 437 $1,619$ 2. Miscellaneous (1571.72) $7,170$ $2,506$ 793 437 $1,619$ $0,966$ 3. Karen Chiefs Tribute (1571.72) $7,170$ $$	Savings from pay of Establishment (161212 1872-73	Contraction of the					84	Mar North
2. Sincemaneous (1872-73) 10,449 588 1,688 2,482 15,208 3. Karen Chiefs Tribute (1872-73)	marine receipts credited to Government (1872-73	1,619	about the state of	1250 LUCE 1010 A. H. H. W.	1. 1. 1. 1. 1. 1. 1. 1. 1. 1. 1. 1. 1. 1	BARS AND CO	. 1,619	. tion
3. Karen Chiefs Tribute				Starty Law Price (1997) which				frac
14. Postage stamps $1571-72$ $15,180$ 847 450 $16,016$ 15. Stamps on civil suits, law paper, &. $1571-72$ $15,782$ 607 313 $16,072$ 15. Stamps on civil suits, law paper, &. $1571-72$ $15,782$ $7,053$ $2,756$ $45,003$ 16. Income tax $1872-73$ $6,072$ 498 006 454 $5,620$ 17.4.1 $(1871-72)$ $6,64.957$ $47,187$ 555 $44,363$ $21,284$ $7,08,346$		1				the start and	3 S	
5. Stamps on civil suits, law paper, & $\dots \dots $		15,189	1.				16,016	
6. Income tax $(1, 2, 1, 2, 3, 3, 3, 2, 2, 3, 3, 3, 3, 3, 3, 3, 3, 3, 3, 3, 3, 3,$	Stamps on doil with 1 (1871-72	19,558	16,236	100.000	7,053	2,756	40,003	Ĭ.
(1312-15 0.012 498 000 494 0.000 m.4.1 (1871-72 6.54.957 47.187 555 44.363 21.284 7.08.346	Income tex (1871-72)	9,191	1,156	1	1,059	• 487	11.893	2 S
m_{s4s1} (1871-72.) 6,04,957 47,187 565 44,363 21,284 7,68,346	(16)270							e North
10tal · · · · 1872-73 10,23,047 30 88 474 48,647 25,613 14,37,360								Not

No. 11.—Return of Customs, Excise, Timber and Miscellaneous Taxes collected in the several Districts of the Arakan Division for the year 1872-73, being detail of column 22 of the Comparative Statement, omitting Fractions.

1.

LOCAL TAXES NOT INCLUDE	ed in the Imper	e	Town of Akyab,	District of Akyab.	District of North- ern Arakan.	District Ramree.	 District of Sandoway. 	Total.	Remark
0.0	1	and the second	Rs.	° Rs.	Rs.	Rs.	Rs.	Rs.	• • •
1. Port Funds credited to Local	l Funds	\ 1871-72 1872-73	*31,404 47,945		::	*136 204		• \$1,540 48,149	• • •
2. Municipal Funds	ę	$\cdots \begin{pmatrix} 187572\\ 1872.73 \end{bmatrix}$	*15,238 32,539	:	 e'	*2,576 2,509	*1,519 1,900	19,333 36,948	
3. Bazaar Fund	î. o	{-1871-72		*1,187 1,164		*2,710 2,841	:	 3,897 4,005 	
4. District Cattle Mark G and P	ound Fund	··· \ 1871.72 1872-73			.: .:				* These figures have been taken from the accounts receiv- ed from the Accounts receiv-
5. District Ferry Fund		$\cdots \begin{array}{c} 1871-72 \\ 1879-73 \end{array}$		·	::		::	•	ed from the Accounts receiv- ral.
6. Dispensary Fund		. { 1871-72 1872-73	225 1,728		::	173 490	::	398 2,218	Note The amount of fractions was for-
7. Land Sale and Rent Fund	·	\ 1871-72 1872-73	*323 221		::		 	\$23 221	1871-72 Rs. 9-12-11 1872-73 " 7- 9- 4
8. Five per cent. Cess Fund		\ 1871-72 1872-73	*461 461	25,827 16,074		6,458 7,564	2,636 2,618	35,382 26,717	Q.
9. District Fund	••••••	$\cdots \begin{pmatrix} 1871-72\\ 1872-73 \end{bmatrix}$::	6,494 6,509	:	1,874 1,559	*129 113	80 497 8,181	
	Total	·· \ 1871-72 1872-73	47,651 82,894	38,508 23,747	:	13,927 15,167	4,284 4,631	99,370 1,26,439	
	025		and the second		San A		J. F. J. 5	STEVENSON,	Colonel,

BRITISH BURMA, 1872-73.

PEGU DIVISION.

Report on the Revenue Administration of the Pegu Division of British Burma, for the year 1872-73 A.D. 1324 B.E.

1. Besides the other statements, there are submitted Introduction. I and II—the former exhibiting the land, fisheries, salt, and capitation revenue, and the latter that derived from excise on spirits and drugs; sea customs; fines, forfeitures, &c.; postage stamps; law stamps; and income tax.

The totals of the returns show 2 Gross revenue. as below :---T Total. II. Year. 1871-72... Rs. 42,06,502 Rs. 34,31,749 Rs. 76,38,251 1872-73... " 45,76,331 " 89,28,137 43,51,806 ,, 11,44,582 Increase... " 1,45,304 ,, 12,89,886

The gross increase being nearly £129,000, as compared with £35,500 of the previous year, and the rate of progress 16.88, as compared with 4.87.

Increases.

3. The principal heads of taxation under which there were increases were—

e sea tha has an office of the sea					Rs.
Land					78,779
Fisheries			Control Parts		22,025 .
Capitation			and the second		48,631
Assessment in li	eu of			1984	5,962
Excise			P		87,422
Sea customs					10,19,369
Postage stamps					36,582
Law stamps				Section in	11,851
Trailer A.	25 C. C. D. D. S. S.	m			C. The C. Low Construction of the Construction

Decreases.

4. The decreases were similarly

					Rs.
Salt tax *	See				10,022
Fines, .&c.					• 1,301
Income tax		The Print	10.000	•	9,287

5. From the above it will be apparent that the bulk of Revenue increase chiefly due to customs. Country with other nations.